You are hereby summoned to attend a meeting of the

MAIDSTONE BOROUGH COUNCIL

Date: Wednesday 23 February 2022

Time: 6.30 p.m.

Venue: Mote Hall, Maidstone Leisure Centre, Mote Park, Maidstone

Membership:

Councillors Bartlett, Mrs Blackmore, Brice, Brindle, Bryant, Burton, Cannon, Clark, Coates, Cooke, Cooper, Cox, Cuming, Daley, English, Eves, Fissenden, Forecast, Fort, Garten, Mrs Gooch (Mayor), Mrs Grigg, Harper, Harwood, Hastie, Hinder, Holmes, Joy, Khadka, Kimmance, McKay, McKenna, Mortimer, Munford, Naghi, Newton, Parfitt-Reid, Perry, Purle, Mrs Ring, Mrs Robertson, D Rose, M Rose, Round, Russell, J Sams, T Sams, Spooner, Springett, Trzebinski, R Webb, S Webb, de Wiggondene-Sheppard, Wilby and Young

<u>AGENDA</u>

Page No.

- 1. Prayers
- 2. Apologies for Absence
- 3. Dispensations (if any)
- 4. Disclosures by Members and Officers
- 5. Disclosures of Lobbying
- 6. To consider whether any items should be taken in private because of the possible disclosure of exempt information.
- Minutes of the extraordinary meeting of the Borough Council
 1 3 held on 8 December 2021
- 8. Minutes of the meeting of the Borough Council held on 8 4 13 December 2021
- 9. Minutes of the extraordinary meeting of the Borough Council 14 15 held on 31 January 2022
- 10. Mayor's Announcements

Issued on Tuesday 15 February 2022

Continued Over/:

Alison Brown

Alison Broom, Chief Executive



- 11. Petitions
- 12. Question and Answer Session for Members of the Public
- 13. Questions from Members of the Council to the Chairmen of Committees
- 14. Current Issues Report of the Leader of the Council, Response of the Group Leaders and Questions from Council Members
- 15. Report of the Audit, Governance and Standards Committee held 16 40 on 17 January 2022 External Audit Procurement
- 16. Report of the Democracy and General Purposes Committee held 41 71 on 26 January 2022 - Pay Policy Statement 2022
- 17. Report of the Policy and Resources Committee held on 972 218February 2022 Medium Term Financial Strategy and BudgetProposals 2022/23
- 18. Oral Report of the Economic Regeneration and Leisure Committee to be held on 15 February 2022 (if any)
- 19. Oral Report of the Democracy and General Purposes Committee to be held on 16 February 2022 (if any)
- 20. Notice of Motion 20 mph Speed Limits

Notice of the following motion has been given by Councillor J Sams, seconded by Councillor Harper:

That Maidstone Borough Council:

- Supports the default speed limit of 20mph on residential streets;
- Calls on Kent County Council to implement 20mph in residential streets across the Borough's town and villages; and
- Writes to Kent County Council to request 20mph speed limits on streets throughout the Borough where people live, work, shop, play or learn, with 30mph as the exception on those roads, where full consideration of the needs of vulnerable road users allows a higher limit.
- 21. Appointment of Mayor Select 2022/23
- 22. Appointment of Deputy Mayor Select 2022/23

INFORMATION FOR THE PUBLIC

In order to ask a question at this meeting, please call **01622 602899** or email <u>committee@maidstone.gov.uk</u> by 5 p.m. one clear working day before the meeting (i.e. by 5 p.m. on Monday 21 February 2022). You will need to provide the full text in writing.

In order to make a statement in relation to an item on the agenda, please call **01622 602899** or email <u>committee@maidstone.gov.uk</u> by 5 p.m. one clear working day before the meeting (i.e. by 5 p.m. on Monday 21 February 2022). You will need to tell us which agenda item you wish to speak on.

If you require this information in an alternative format please contact us, call **01622 602899** or email <u>committee@maidstone.gov.uk</u>.

To find out more about the work of the Council, please visit **www.maidstone.gov.uk**.

Agenda Item 7

MAIDSTONE BOROUGH COUNCIL

MINUTES OF THE EXTRAORDINARY MEETING OF MAIDSTONE BOROUGH COUNCIL HELD AT COUNTY HALL, MAIDSTONE ON 8 DECEMBER 2021

Present:Councillor Mrs Gooch (Mayor) and
Councillors Bartlett, Mrs Blackmore, Brice, Brindle,
Bryant, Burton, Cannon, Clark, Coates, Cooke, Cooper,
Cox, Cuming, Daley, English, Eves, Fissenden,
Forecast, Fort, Garten, Mrs Grigg, Harper, Harwood,
Hastie, Hinder, Holmes, Joy, Khadka, Kimmance,
McKay, McKenna, Mortimer, Munford, Naghi, Newton,
Parfitt-Reid, Perry, Purle, Mrs Robertson, D Rose,
M Rose, Round, Russell, J Sams, T Sams, Spooner,
Springett, Trzebinski, S Webb, de Wiggondene-
Sheppard and Young

91. <u>MINUTE'S SILENCE</u>

The Council stood in silence for one minute in memory of Mrs Ann Allen MBE, Chairman of Kent County Council, who passed away in October 2021.

92. <u>PRAYERS</u>

Prayers were said by the Very Reverend John S Richardson of All Saints Church.

93. <u>RECORDING OF PROCEEDINGS</u>

Councillors Cannon and McKay reserved their right to record the proceedings.

94. DEPUTY MAYOR SELECT 2022/23

The Mayor took the opportunity to advise the Council that, following discussions, there were two Councillors with the same seniority who wished to be Deputy Mayor in 2022/23. In accordance with the agreed Protocol in such circumstances, she had drawn lots and the winner of the draw was Councillor Newton. Members would be asked to vote on the appointment of Deputy Mayor Select, taking into account the outcome of the draw, in due course.

95. APOLOGIES FOR ABSENCE

It was noted that apologies for absence had been received from Councillors Mrs Ring, R Webb and Wilby.

1

1

96. <u>APPLICATIONS FOR DISPENSATIONS</u>

There were no applications for dispensations.

97. DISCLOSURES BY MEMBERS AND OFFICERS

There were no disclosures by Members or Officers.

<u>Note</u>: Councillor Trzebinski joined the meeting during consideration of this item. (6.44 p.m.).

98. DISCLOSURES OF LOBBYING

Councillors Brice, Brindle, Bryant, Garten, Hastie, Hinder, Kimmance and de Wiggondene-Sheppard indicated that they had been lobbied on the notice of motion relating to Whole Council Elections.

99. EXEMPT ITEMS

RESOLVED: That the items on the agenda be taken in public as proposed.

100. <u>PETITIONS</u>

There were no petitions.

101. QUESTION AND ANSWER SESSION FOR MEMBERS OF THE PUBLIC

There were no questions from members of the public.

102. <u>QUESTIONS FROM MEMBERS OF THE COUNCIL TO THE CHAIRMEN OF</u> <u>COMMITTEES</u>

There were no questions from Members to the Chairmen of Committees.

103. NOTICE OF MOTION - WHOLE COUNCIL ELECTIONS

The following motion was moved by Councillor Purle, seconded by Councillor Burton:

That Maidstone Borough Council hereby adopts a scheme of Whole Council Elections, meaning an electoral cycle of one election every four years with all Councillors being elected, with the first such election being in 2024.

In accordance with Council Procedure Rule 23.4, five Members of the Council requested that a named vote be taken on the motion. The voting was as follows:

FOR (39)

Councillors Bartlett, Mrs Blackmore, Brice, Brindle, Bryant, Burton, Cannon, Cooke, Cooper, Cox, Cuming, Daley, Eves, Fissenden, Forecast, Fort, Garten, Mrs Gooch, Mrs Grigg, Hastie, Hinder, Holmes, Mrs Joy, McKay, McKenna, Munford, Newton, Parfitt-Reid, Perry, Purle, D Rose, Round, Russell, Spooner, Springett, Trzebinski, S Webb, de Wiggondene-Sheppard and Young

AGAINST (5)

Councillors Coates, Harper, M Rose, J Sams and T Sams

ABSENTIONS (8)

Councillors Clark, English, Harwood, Khadka, Kimmance, Mortimer, Naghi and Mrs Robertson

Having achieved the necessary two thirds majority of those Members present and voting:

MOTION CARRIED

RESOLVED: That Maidstone Borough Council hereby adopts a scheme of Whole Council Elections, meaning an electoral cycle of one election every four years with all Councillors being elected, with the first such election being in 2024.

<u>Note</u>: Councillor Forecast joined the meeting during consideration of this item (6.55 p.m.). Councillor Forecast said that he had no disclosures of interest or of lobbying.

104. DURATION OF MEETING

6.30 p.m. to 7.25 p.m.

3

MAIDSTONE BOROUGH COUNCIL

MINUTES OF THE MEETING OF MAIDSTONE BOROUGH COUNCIL HELD AT COUNTY HALL, MAIDSTONE ON 8 DECEMBER 2021

Present:Councillor Mrs Gooch (Mayor) and
Councillors Bartlett, Mrs Blackmore, Brice, Brindle,
Bryant, Burton, Cannon, Clark, Coates, Cooke, Cooper,
Cox, Cuming, Daley, English, Eves, Fissenden,
Forecast, Fort, Garten, Mrs Grigg, Harper, Harwood,
Hastie, Hinder, Holmes, Joy, Khadka, Kimmance,
McKay, McKenna, Mortimer, Munford, Naghi, Newton,
Parfitt-Reid, Perry, Purle, Mrs Robertson, D Rose,
M Rose, Round, Russell, J Sams, T Sams, Spooner,
Springett, Trzebinski, S Webb, de Wiggondene-
Sheppard and Young

105. <u>RECORDING OF PROCEEDINGS</u>

Councillor McKay reserved his right to record the proceedings.

106. APOLOGIES FOR ABSENCE

It was noted that apologies for absence had been received from Councillors Mrs Ring, R Webb and Wilby.

107. APPLICATIONS FOR DISPENSATIONS

There were no applications for dispensations.

108. DISCLOSURES BY MEMBERS AND OFFICERS

There were no disclosures by Members or Officers.

109. DISCLOSURES OF LOBBYING

All Members indicated that they had been lobbied on the notice of motion relating to the Local Plan Review Regulation 19 Consultation and Sustainability Appraisal of the Local Plan Review Regulation 19 Pre-Submission Consultation.

Councillors Brice, Clark, Cannon, Coates, English, Garten, Harper, Kimmance, Naghi and M Rose indicated that they had been lobbied on the notice of motion relating to the Garden Waste Bin Service.

110. EXEMPT ITEMS

RESOLVED: That the items on the agenda be taken in public as proposed.

111. <u>MINUTES OF THE EXTRAORDINARY MEETING OF THE BOROUGH COUNCIL</u> <u>HELD ON 29 SEPTEMBER 2021</u>

RESOLVED: That the Minutes of the extraordinary meeting of the Borough Council held on 29 September 2021 be approved as a correct record and signed.

112. <u>MINUTES OF THE MEETING OF THE BOROUGH COUNCIL HELD ON 29</u> <u>SEPTEMBER 2021</u>

RESOLVED: That the Minutes of the meeting of the Borough Council held on 29 September 2021 be approved as a correct record and signed.

113. <u>MINUTES OF THE EXTRAORDINARY MEETING OF THE BOROUGH COUNCIL</u> <u>HELD ON 6 OCTOBER 2021</u>

RESOLVED: That the Minutes of the extraordinary meeting of the Borough Council held on 6 October 2021 be approved as a correct record and signed.

114. MAYOR'S ANNOUNCEMENTS

The Mayor updated Members on recent engagements and events, including the opening of the new food hall and play area at Lockmeadow, the Christmas lights switch-on in Jubilee Square, the gala opening of the pantomime at the Hazlitt Theatre, the opening of the new concourse at Maidstone East Railway Station, Valley Invicta Academies Trust's first Christmas concert, the Bower Grove School Christmas Fair, the opening of a hydrotherapy pool at Five Acre Wood School, the presentation of good conduct awards at Invicta Barracks, the opening of extensive new premises in the High Street for MADM (a charity based in Maidstone supporting the homeless, those in addiction, socially isolated, disadvantaged and in crisis) and a visit to a Christmas Arts Fair at the Maidstone Art Centre at Marlpit Farm, Boughton Monchelsea.

The Mayor said that it was inspiring and reassuring that the Borough had the support and benefit of such dedicated and committed people and she had enjoyed meeting with Mayors and Chairmen across the County.

The Mayor then thanked all those who had attended the Civic Service and the Remembrance Sunday Parade and wished everyone a Merry Christmas.

115. <u>PETITIONS</u>

There were no petitions.

116. QUESTION AND ANSWER SESSION FOR MEMBERS OF THE PUBLIC

Question from Mr Steve Heeley to the Chairman of the Policy and Resources Committee

Mr Cornall informed the Policy and Resources Committee on 24 November that a preliminary business case for the proposed new rail station at Heathlands had been submitted to the Local Planning Authority and was in the public domain. Can you confirm where this business case is published?

The Chairman of the Policy and Resources Committee responded to the question.

Mr Heeley asked the following supplementary question of the Chairman of the Policy and Resources Committee:

How can residents make reasoned representations without this evidence available for the Local Plan Review?

The Chairman of the Policy and Resources Committee responded to the question.

To listen to the answers to these questions, please follow this link:

https://www.youtube.com/watch?v=rTBnQe6dOrw&t=3369s

117. <u>QUESTIONS FROM MEMBERS OF THE COUNCIL TO THE CHAIRMEN OF</u> <u>COMMITTEES</u>

Question from Councillor Mrs Grigg to the Chairman of the Policy and Resources Committee

I note with positive interest the Council's call to landowners for suitable areas to be considered as part of its ambitious Tree Planting Project. This is in line with the Biodiversity and Climate Change Action Plan to increase biodiversity and combat climate change and assist the Borough in reducing its carbon footprint. This is a vital step for the Council and one that every Member will support.

In public, particularly on social media, Maidstone Residents have rightly been very vocal on pointing out the irony of this 'Call for Sites' against the Council's Local Plan Review and the planned destruction of acres of trees and woodland that will be necessary to accommodate listed site applications.

People in Lidsing, Heathlands and Tovil have all commented on how this will affect their areas. Indeed, the inclusion of the site at Beacons Park in Coxheath that threatens the anti-coalescent belt of my own Ward in Loose will mean the destruction of 6.8 hectares of orchard to allow for planned development.

It makes me wonder if the right hand of the Council is aware of the actions of the left hand. I am concerned that the overall number of trees in the Borough will be considerably less post review. Can I please request that direction is given to work out the actual net gains and losses and that *Members of this Council are advised of the figures as soon as the 'Call for Sites' exercise is completed?*

The Chairman of the Policy and Resources Committee responded to the question.

Councillor Mrs Grigg asked the following supplementary question of the Chairman of the Policy and Resources Committee:

If this Council is really committed to reducing its carbon footprint, can I please ask that full consideration is given to the loss of trees as an important factor when sites come forward to the Planning Committee?

The Chairman of the Policy and Resources Committee responded to the question.

Question from Councillor Cox to the Chairman of the Strategic Planning and Infrastructure Committee

For the purpose of transparency and in order to reassure the residents of Maidstone that their comments on the Local Plan Review are valued and have been given proper consideration, can I please request that, post Reg 19, all alterations, omissions and submissions resulting from the public consultation will be published for review with an explanatory summary?

The Chairman of the Strategic Planning and Infrastructure Committee responded to the question.

Councillor Cox requested that this information be clearly signposted on the Council's website at the appropriate time.

To listen to the answers to these questions, please follow this link:

https://www.youtube.com/watch?v=rTBnQe6dOrw&t=3369s

118. <u>CURRENT ISSUES - REPORT OF THE LEADER OF THE COUNCIL,</u> <u>RESPONSE OF THE GROUP LEADERS AND QUESTIONS FROM COUNCIL</u> <u>MEMBERS</u>

Councillor Burton, the Leader of the Council, submitted his report on current issues.

After the Leader of the Council had submitted his report, Councillor English, the Leader of the Liberal Democrat Group, Councillor Munford, the Leader of the Independent Group, Councillor Cox, the Leader of the Maidstone Group, and Councillor Harper, the Leader of the Labour Group, responded to the issues raised.

There were no questions from Members on the issues raised by the Leader of the Council and the other Group Leaders in their speeches. <u>Note</u>: Councillor de Wiggondene-Sheppard left the meeting during the responses of the Group Leaders to the issues raised by the Leader of the Council in his speech (8.05 p.m.).

119. <u>REPORT OF THE STRATEGIC PLANNING AND INFRASTRUCTURE</u> <u>COMMITTEE HELD ON 9 NOVEMBER 2021 ADJOURNED TO 19 NOVEMBER</u> <u>2021 - LOCAL DEVELOPMENT SCHEME 2021-2024</u>

It was moved by Councillor Cooper, seconded by Councillor S Webb, that the recommendation of the Strategic Planning and Infrastructure Committee relating to the Local Development Scheme 2021-2024 be approved.

RESOLVED: That the Local Development Scheme 2021-2024, attached at Appendix 1 to the report of the Strategic Planning and Infrastructure Committee, be agreed.

120. <u>REPORT OF THE LICENSING COMMITTEE HELD ON 11 NOVEMBER 2021 -</u> <u>GAMBLING ACT 2005 - STATEMENT OF LICENSING PRINCIPLES POLICY</u> <u>2022-2025</u>

It was moved by Councillor Springett, seconded by Councillor Mrs Joy, that the recommendation of the Licensing Committee relating to the Gambling Act 2005 – Statement of Licensing Principles Policy 2022-2025 be approved.

In moving the motion, Councillor Springett, with the consent of the meeting and her seconder, added the following paragraph to the recommendation:

That delegated authority be given to the Head of Housing and Community Services to correct minor typographical and presentational errors within the policy document prior to publication.

RESOLVED:

- 1. That the Gambling Act 2005 Statement of Licensing Principles Policy 2022-2025, attached at Appendix 1 to the report of the Licensing Committee, be agreed.
- 2. That delegated authority be given to the Head of Housing and Community Services to correct minor typographical and presentational errors within the policy document prior to publication.

121. <u>REPORT OF THE DEMOCRACY AND GENERAL PURPOSES COMMITTEE</u> <u>HELD ON 23 NOVEMBER 2021 - LOCAL GOVERNMENT BOUNDARY REVIEW</u> <u>- COUNCIL SIZE SUBMISSION</u>

It was moved by Councillor Purle, seconded by Councillor English, that the recommendation of the Democracy and General Purposes Committee relating to the Local Government Boundary Review – Council Size Submission be approved.

Amendment moved by Councillor Harper, seconded by Councillor M Rose that the words in bold below be added to the recommendation:

That the Council Size Submission document, as attached at Appendix A to the report of the Democracy and General Purposes Committee, be approved as the Council's formal submission to the Local Government Boundary Commission for England as part of the Council's Local Government Boundary Review, **subject to the replacement of the size submission of 48 by 54. That the submission document be amended to reflect the proposal for 54 Councillors.**

When put to the vote, the amendment was lost.

The original motion was then put to the vote and carried.

RESOLVED: That the Council Size Submission document, as attached at Appendix A to the report of the Democracy and General Purposes Committee, be approved as the Council's formal submission to the Local Government Boundary Commission for England as part of the Council's Local Government Boundary Review.

122. <u>REPORT OF THE POLICY AND RESOURCES COMMITTEE HELD ON 24</u> NOVEMBER 2021 - COUNCIL TAX REDUCTION SCHEME 2022-23

It was moved by Councillor Burton, seconded by Councillor Brice, that the recommendation of the Policy and Resources Committee relating to the Council Tax Reduction Scheme 2022-23 be approved.

RESOLVED: That no changes be made to the Council Tax Reduction Scheme, attached at Appendix 1 to the report of the Policy and Resources Committee, for the year 2022-23.

<u>Note</u>: Councillor Daley left the meeting during consideration of this item (8.35 p.m.).

123. ORAL REPORT OF THE COMMUNITIES, HOUSING AND ENVIRONMENT COMMITTEE HELD ON 30 NOVEMBER 2021

There was no report from the Communities, Housing and Environment Committee on this occasion.

124. ORAL REPORT OF THE STRATEGIC PLANNING AND INFRASTRUCTURE COMMITTEE HELD ON 7 DECEMBER 2021

There was no report from the Strategic Planning and Infrastructure Committee on this occasion.

125. <u>NOTICE OF MOTION - LOCAL PLAN REVIEW REGULATION 19</u> <u>CONSULTATION AND SUSTAINABILITY APPRAISAL OF THE LOCAL PLAN</u> <u>REVIEW REGULATION 19 PRE-SUBMISSION CONSULTATION</u>

The following motion was moved by Councillor J Sams, seconded by Councillor T Sams:

This Council agrees to extend the Local Plan Review Consultation Regulation 19 and the Sustainability Appraisal of the Local Plan Review Regulation 19 Pre-Submission Consultation from the 12th December 2021 to 4th January 2022, to allow residents and stakeholders sufficient opportunity and time to make representation.

The Mayor said that she considered it convenient and conducive to the dispatch of business that the motion be dealt with at this meeting. A factual briefing note had been circulated to assist Members in the debate.

In accordance with Council Procedure Rule 23.4, five Members of the Council requested that a named vote be taken on the motion. The voting was as follows:

FOR (22)

Councillors Brindle, Bryant, Clark, Coates, Cox, English, Fissenden, Mrs Grigg, Harper, Harwood, Hastie, Hinder, Mrs Joy, Khadka, Kimmance, McKay, Mortimer, Naghi, Mrs Robertson, M Rose, J Sams and T Sams

AGAINST (28)

Councillors Bartlett, Mrs Blackmore, Brice, Burton, Cannon, Cooke, Cooper, Cuming, Eves, Forecast, Fort, Garten, Mrs Gooch, Holmes, McKenna, Munford, Newton, Parfitt-Reid, Perry, Purle, D Rose, Round, Russell, Spooner, Springett, Trzebinski, S Webb and Young

ABSTENTIONS (0)

MOTION LOST

126. ADJOURNMENT OF MEETING

The meeting was adjourned from 9.10 p.m. to 9.22 p.m. to enable Members to take a short break.

Councillors Bartlett, Mrs Blackmore, Bryant, Fissenden, Harwood, Hastie, Khadka, McKay, J Sams and T Sams were not present after the break.

127. NOTICE OF MOTION - GARDEN WASTE BIN SERVICE

The following motion was moved by Councillor Harper, seconded by Councillor M Rose:

The Garden Bin waste service is a popular one with residents, with a large number of Maidstone residents subscribing to this paid Maidstone Borough Council service. However, as a result of Covid-19 and Brexit, the service is not being delivered as contracted with customers. Residents pay for a fortnightly collection and this is supported by a yearly payment currently of \pounds 45. The two weekly collection is clearly stated in the terms and conditions on the Council website.

Different residents are getting different messages. Some have been individually notified by text as to the state of the service, other residents have negotiated for their contract payment to cover a period of 13 or more months, and others have had no contact from the Council as is evidenced by the level of complaints coming through.

The service is not running as it was until the middle of the year. This is not good enough, a large number of people do not have space at home to compost garden waste, which will frequently include weeds etc.

This Council therefore resolves to:

- 1. Make it clear to residents that the service is sporadic at the moment and the frequency will most likely be monthly.
- 2. Receive a full report on what actions can be done to get the service back to the fortnightly collection which the Council contracts to deliver.

In accordance with Council Procedure Rule 18.5, the motion, having been moved and seconded, was referred to the Communities, Housing and Environment Committee.

Councillor Purle, the Chairman of the Communities, Housing and Environment Committee, thanked staff for all the work they were doing to stabilise this service.

128. <u>REPORT OF THE HEAD OF POLICY, COMMUNICATIONS AND GOVERNANCE</u> - <u>REVIEW OF ALLOCATION OF SEATS ON COMMITTEES</u>

It was moved by Councillor Burton, seconded by Councillor English and

RESOLVED: That the allocation of seats on Committees be as set out in amended Appendix 1 to the report of the Head of Policy, Communications and Governance (circulated separately), and that the wishes of the Group Leaders regarding the membership of Committees, as set out in the schedule circulated at the meeting, be accepted.

MAIDSTONE BOROUGH COUNCIL ACTING AS CORPORATE TRUSTEE OF THE CHARITY KNOWN AS THE COBTREE MANOR ESTATE

129. <u>REPORT OF THE HEAD OF POLICY, COMMUNICATIONS AND GOVERNANCE</u> - <u>REVIEW OF ALLOCATION OF SEATS ON THE COBTREE MANOR ESTATE</u> <u>CHARITY COMMITTEE</u>

It was moved by Councillor Burton, seconded by Councillor English, and

RESOLVED:

1. That the allocation of seats on the Cobtree Manor Estate Charity Committee be as follows:

Conservative 3 Liberal Democrat 1 Independent 0 Maidstone Group 1 Labour 0 Cllr McKay 0 0 Cllr de Wiggondene-Sheppard

2. That the wishes of the Group Leaders regarding the membership of the Committee, as set out in the schedule circulated at the meeting, be accepted.

MAIDSTONE BOROUGH COUNCIL ACTING AS CORPORATE TRUSTEE OF THE QUEEN'S OWN ROYAL WEST KENT REGIMENT MUSEUM TRUST

130. <u>REPORT OF THE HEAD OF POLICY, COMMUNICATIONS AND GOVERNANCE</u> - <u>REVIEW OF ALLOCATION OF SEATS ON THE QUEEN'S OWN ROYAL WEST</u> <u>KENT REGIMENT MUSEUM TRUST COMMITTEE</u>

It was moved by Councillor Burton, seconded by Councillor Munford, and

RESOLVED:

1. That the allocation of seats on the Queen's Own Royal West Kent Regiment Museum Trust Committee be as follows:

Conservative	3
Liberal Democrat	1
Independent	1
Maidstone Group	0
Labour	0
Cllr McKay	0
Cllr de	0
Wiggondene-	
Sheppard	

2. That the wishes of the Group Leaders regarding the membership of the Committee, as set out in the schedule circulated at the meeting, be accepted subject to the removal of Councillor Daley as a Substitute Member and the insertion of Councillor Naghi.

<u>Note</u>: Councillors Coates, Harper and M Rose left the meeting during consideration of this item.

131. DURATION OF MEETING

7.30 p.m. to 9.35 p.m.

Agenda Item 9

MAIDSTONE BOROUGH COUNCIL

MINUTES OF THE EXTRAORDINARY MEETING OF MAIDSTONE BOROUGH COUNCIL HELD AT THE TOWN HALL, HIGH STREET, MAIDSTONE ON MONDAY 31 JANUARY 2022

<u>Present:</u> Councillor Mrs Gooch (Mayor) and Councillors Mrs Blackmore, Bryant, Burton, Cooke, Cooper, Cox, English, Munford, Parfitt-Reid, Perry, Purle, Round, Trzebinski and Young

132. APOLOGIES FOR ABSENCE

The Mayor said that since a quorum approach was being taken for Covid safety reasons, the apologies of all Members not in attendance would be recorded as follows:

Councillors Bartlett, Brice, Brindle, Cannon, Clark, Coates, Cuming, Daley, Eves, Fissenden, Forecast, Fort, Garten, Mrs Grigg, Harper, Harwood, Hastie, Hinder, Holmes, Mrs Joy, Khadka, Kimmance, McKay, McKenna, Mortimer, Naghi, Newton, Mrs Ring, Mrs Robertson, D Rose, M Rose, Russell, J Sams, T Sams, Spooner, Springett, R Webb, S Webb, de Wiggondene-Sheppard and Wilby.

133. APPLICATIONS FOR DISPENSATIONS

There were no applications for dispensations.

134. DISCLOSURES BY MEMBERS AND OFFICERS

There were no disclosures by Members or Officers.

135. DISCLOSURES OF LOBBYING

There were no disclosures of lobbying.

136. EXEMPT ITEMS

RESOLVED: That the items on the agenda be taken in public as proposed.

137. MAYOR'S ANNOUNCEMENTS

The Mayor updated Members on recent engagements and activities including the opening of a new restaurant in Week Street. The Mayor said that she had continued to promote and support local charities such as Dandelion Time, which worked with vulnerable children and families, and Council initiatives such as the Winter Bills Support and Advice events. On 2 February she would be joining the Clean Up Maidstone Earl Street blitz.

138. PETITIONS

There were no petitions.

139. QUESTION AND ANSWER SESSION FOR MEMBERS OF THE PUBLIC

There were no questions from members of the public.

140. <u>QUESTIONS FROM MEMBERS OF THE COUNCIL TO THE CHAIRMEN OF</u> <u>COMMITTEES</u>

There were no questions from Members of the Council to the Chairmen of Committees.

141. ORAL REPORT OF THE DEMOCRACY AND GENERAL PURPOSES <u>COMMITTEE HELD ON 26 JANUARY 2022 - APPOINTMENT OF</u> <u>INDEPENDENT PERSON FOR THE INDEPENDENT REMUNERATION PANEL</u>

It was moved by Councillor Purle, seconded by Councillor English, that the recommendation of the Democracy and General Purposes Committee relating to the appointment of an Independent Person to serve on the Independent Remuneration Panel for the review taking place in February 2022 be approved.

RESOLVED: That Mr Derek Butler be appointed as an Independent Person on the Independent Remuneration Panel for the review taking place in February 2022.

142. DURATION OF MEETING

6.30 p.m. to 6.40 p.m.

Agenda Item 15

MAIDSTONE BOROUGH COUNCIL

COUNCIL

23 FEBRUARY 2022

REPORT OF THE AUDIT, GOVERNANCE AND STANDARDS COMMITTEE HELD ON 17 JANUARY 2022

EXTERNAL AUDIT PROCUREMENT

Issue for Decision

The Council must decide by 11 March 2022 on arrangements for external audit for the financial years 2023/24 to 2027/28. The options available are to procure independently (or in conjunction with other authorities) or to opt-in to an outsourced procurement with Public Sector Audit Appointments (PSAA).

Recommendation Made

That an invitation from Public Sector Audit Appointments to become an opted-in authority, in accordance with the decision-making requirements of the Local Audit (Appointing Person) Regulations 2015, be accepted.

Reasons for Recommendation

Local authorities have been subject to external audit since the nineteenth century. The role of the external audit has varied over time, but essentially it exists to safeguard public money by ensuring true and fair financial reporting.

From 1983, local authorities had their external auditor selected on their behalf by the Audit Commission. However, in 2010, the Secretary of State for Communities and Local Government in the newly formed Coalition Government set out the Government's intention to abolish the Audit Commission and move towards a position where local authorities were able to select their own external auditors. This objective was eventually realised in the Local Audit and Accountability Act 2014 (the Act) and various pieces of secondary legislation. The Act and the Regulations give every local authority a choice of three different routes to choosing its auditor:

- a) solo procurement through an independent Auditor Panel;
- b) joint procurement with another authority or authorities, again via an independent auditor panel; or
- c) outsourced procurement.

The Act allowed the Secretary of State to authorise a Specified Person who would have the authority to make auditor appointment decisions on behalf of those authorities who wished to outsource procurement under option c). Authorities that chose to procure via a Specified Person did not need to create or maintain an Auditor Panel. In this route, once the Council had decided to opt in, the Specified Person would negotiate contracts and make the appointment on behalf of the Councils. The Specified Person would also take on all the existing tasks of an Auditor Panel on behalf of the opted-in Councils.

PSAA, a subsidiary of the Local Government Association, applied to the Secretary of State to act as a Specified Person and was successful. In the event, almost all local authorities, and 180 out of 181 non-metropolitan districts, including Maidstone Borough Council, opted to outsource external audit procurement to PSAA.

The benefits of outsourcing were seen as being the saving in time and resources by avoiding the need to establish an Auditor Panel and to undertake a procurement process, together with the expectation that PSAA would be able to attract the best audit suppliers and command highly competitive prices. PSAA awarded five-year contracts for external audit of local authorities, commencing 2018/19, to six audit firms. Grant Thornton won 39% of the market and was allocated as Maidstone Borough Council's auditor; the Council had no say in the selection of Grant Thornton, having outsourced procurement to PSAA.

It is generally accepted that the performance of external audit under the existing procurement arrangements has deteriorated. Amongst the issues faced by both this Council and the sector as a whole have been the following:

- Late audit opinions (only 9% of 2020/21 audits met the 30 September deadline; Maidstone's audit opinion remains outstanding at the time of writing);
- Lack of skilled and experienced audit staff;
- Delays in response to officer queries;
- Increasing demand on officer time to service audits;
- Increasing focus on issues of little relevance to local taxpayers;
- Audits becoming more technical and moving away from public accountability; and
- Low fees, but frequent supplements.

There are a number of reasons for the poor performance. It is believed that the firms that won audit contracts in 2018/19 submitted bids at below the cost of carrying out the work to a reasonable standard. The audit sector as a whole has suffered from staff shortages. Finally, the increased number of high-profile corporate failures over the past few years has led the auditors' regulator to require an increased focus on ostensibly high-risk areas. Unfortunately, the high-risk areas for corporates, such as property valuations, are not necessarily the same as high-risk areas for local authorities. This has meant that limited external audit resources have not always been targeted appropriately.

2022/23 is the final year of the existing external audit contract and the Council must decide on arrangements for 2023/24 and subsequent years. The options remain as set out above, namely, to procure independently (or in conjunction with other authorities) or to opt-in to PSAA procurement arrangements.

PSAA recognises the problems faced by local authorities under the present arrangements and has published a Procurement Strategy, attached as Appendix A, which seeks to address some of the issues, for example by giving greater emphasis on quality versus cost when making appointments. No alternative has emerged to PSAA, and there appears to be little appetite amongst local authorities, either locally in Kent or nationally, for independent procurement.

The Council must decide by 11 March 2022 whether to opt-in to the PSAA arrangements for 2023/24 and subsequent years.

Available Options

Option 1 – Independent Procurement

Option 2 – Opt-in to PSAA's outsourced external audit procurement arrangements

Preferred Option and Reasons for Recommendation

It is recommended that the Council accepts an invitation from PSAA to become an opted-in authority, for the following reasons:

- The administration of procurement will be outsourced, leading to a significant saving in Council time and resource;
- Management of the audit contract will be outsourced, likewise leading to a significant saving in Council effort;
- PSAA is better placed than the Council to achieve good value for money from the procurement, owing to its dominant position in the market place;
- Outsourcing external audit procurement to PSAA provides assurance that the Council's statutory obligation to have an external audit can be met;
- PSAA has taken on board lessons from operation of the initial five-year outsourced contracts and has framed a procurement strategy which reflects these; and
- Whilst there have been serious issues about the delivery of audits over the past four years, it is considered that a sector-wide approach to addressing these, led by PSAA, is more likely to improve standards.

Background Documents

None

Appendices

Appendix A – PSAA Procurement Strategy



Audit services procurement strategy 2022

September 2021

High quality independent audit is one of the cornerstones of public accountability. It gives assurance that taxpayers' money has been well managed and properly expended. It helps to inspire trust and confidence in the organisations and people responsible for managing public money.

Contents

Introduction	1
Background to the procurement	1
Objectives of the procurement	2
Scope of the procurement	3
Evolution of this strategy	3
The procurement strategy	5
The procurement route	5
Choice of procurement procedure	5
Contract lots	6
Bidding rules relating to lots	7
Audit Fees	8
Procurement process	10
Establishment of a Dynamic Purchasing System (DPS)	12
Appendix - Risk Allocation Matrix	14

Introduction

- Public Sector Audit Appointments Limited (PSAA) is an independent company limited by guarantee incorporated by the Local Government Association (LGA) in August 2014. It has a Board of non-executive directors supported by a Chief Executive and a team of staff who have significant experience and skills in managing contracts for public audit services. More information about the PSAA Board and Executive team can be found at http://www.psaa.co.uk/about-us/who-we-are/.
- 2. In July 2016, the Secretary of State specified PSAA as an appointing person for principal local government and police bodies for audits from 2018/19, under the provisions of the Local Audit and Accountability Act 2014 (the Act) and the Local Audit (Appointing Person) Regulations 2015 (the Regulations). Acting in accordance with this role PSAA is responsible for appointing an auditor and setting scales of fees for relevant principal authorities that have chosen to opt into its national scheme, overseeing issues of auditor independence and monitoring compliance by the auditor with the contracts we enter into with the audit firms.
- 3. During the next few months all eligible bodies will need to make important decisions about their external audit arrangements for the period commencing from the financial year 2023/24.
- 4. In relation to appointing auditors, local bodies have options to arrange their own procurement and make the appointment themselves or in conjunction with other bodies, or they can join and take advantage of the national collective scheme managed by PSAA.
- 5. Events since 2018 have resulted in an audit industry that is under enormous pressure and the local audit system is experiencing its share of the strain and unavoidable instability as impacts cascade down to the frontline of individual audits.
- 6. We believe that PSAA's national scheme offers the best option for local bodies to secure the appointment of appropriately qualified auditors in the current challenging market conditions. The Local Government Association and MHCLG¹ have expressed similar views.

Background to the procurement

7. One of PSAA's most important obligations is to make an appropriate auditor appointment to each and every opted-in body. Prior to making appointments for the second appointing period, commencing on 1 April 2023, we plan to undertake a major procurement enabling suppliers to enter into new long term contracts with PSAA.

¹ Immediately prior to the publication of this document it was announced that MHCLG has been renamed to Department for Levelling Up, Housing and Communities (DLUHC). The document refers to the department as MHCLG.

- 8. In the event that the procurement fails to attract sufficient capacity to enable auditor appointments to every opted-in body or realistic market prices, we have fallback options to extend one or more existing contracts for 2023/24 and also 2024/25.
- 9. We are very conscious of the value represented by these contract extension options, particularly given the current challenging market conditions. However, rather than simply extending existing contracts for two years (with significant uncertainty attaching to the outcomes of a further procurement to take effect from 1 April 2025), we believe that it is strongly preferable, if possible, to enter into new long term contracts with suppliers at realistic market prices to coincide with the commencement of the next appointing period.
- We will, however, consider the circumstances in which it may possibly be necessary to extend one or more current contracts nearer to the commencement of the procurement. This will enable our approach to take into account latest information including any relevant policy announcements or clarifications.
- 11. MHCLG's Spring statement proposes changes to the current arrangements. At the time of writing, a formal consultation on the proposals in the Spring statement is underway and is due to close on 22 September 2021. Following the publication of its response to the consultation on changes to the Local Audit (Appointing Person) Regulations 2015, the government has committed to introduce secondary legislation to provide the appointing person with greater flexibility to allow a fee scale to be set during the audit year. New regulations are expected to come in to force this Autumn. These changes would enable approved recurring fee variations to be baked into the scale fee at an earlier date so the scale fees are more accurate and the volume of fee variations is reduced.
- 12. PSAA has set the length of the next compulsory appointing period to cover the audits of the five consecutive financial years commencing 1 April 2023.
- 13. PSAA needs to enter into new contracts with audit firms in order to make auditor appointments to opted-in bodies by 31 December 2022, as required by the Appointing Person Regulations. This procurement strategy sets out our current plans for the basis on which the procurement of audit services will be carried out.

Objectives of the procurement

- 14. Our primary aim is to secure the delivery of an audit service of the required quality for every opted-in body at a realistic market price and to support the drive towards a long term competitive and more sustainable market for local public audit services.
- 15. The objectives of the procurement are to maximise value for local public bodies by:
 - securing the delivery of independent audit services of the required quality;
 - awarding long term contracts to a sufficient number of firms to enable the deployment of an appropriately qualified auditing team to every participating body;

- encouraging existing suppliers to remain active participants in local audit and creating opportunities for new suppliers to enter the market;
- encouraging audit suppliers to submit prices which are realistic in the context of the current market;
- enabling auditor appointments which facilitate the efficient use of audit resources;
- supporting and contributing to the efforts of audited bodies and auditors to improve the timeliness of audit opinion delivery; and
- establishing arrangements that are able to evolve in response to changes to the local audit framework.
- 16. It is necessary to enter into contracts with a number of audit suppliers to provide sufficient capacity for all of the audits required, enable PSAA to manage auditor independence issues and, if possible, grow the number of active suppliers in the local audit market.

Scope of the procurement

- 17. The procurement will cover the audits of the accounts of all eligible bodies that opt into the appointing person scheme. Eligible bodies include local authorities, combined authorities, police and crime commissioners including PFCCs, chief constables, fire and rescue authorities, waste authorities, passenger transport executives and national park authorities.
- 18. There are currently 476 eligible bodies that will receive invitations to opt into the appointing person arrangements during September 2021. This number may reduce slightly from 1 April 2023 given the planned reorganisation in the counties of Cumbria, North Yorkshire, and Somerset. The closing date for acceptance of the opt-in invitation is 11 March 2022. We expect to receive acceptances from eligible bodies throughout the opt-in period and will maintain and publish an up to date record of bodies joining the scheme on the PSAA website.
- 19. PSAA has allowed a considerably longer period during which an eligible body can opt in compared to the statutory minimum period of eight weeks. It is hoped this will enable eligible bodies to meet the requirement under the regulations to make the decision to opt in at a full council meeting. (As corporations sole, the full council requirement does not apply to police and crime commissioners and police, fire and crime commissioners).
- 20. In order to maximise the potential economies of scale for eligible bodies as a result of entering into large contracts with firms, and to manage any auditor independence issues, PSAA will seek to provide as much clarity and certainty as possible concerning the volume and nature of audits it is able to offer to firms.

Evolution of this strategy

21. This strategy has been developed based on our knowledge and experience of previous procurements for audit and related services, including the lessons learned from our 2017 procurement and the research we have commissioned since that time. Importantly it has

been shaped by the feedback received to the market engagement exercise and consultation with eligible bodies, which we undertook in June 2021. <u>A summary of the response to PSAA's consultation and market engagement</u> has been published.

- 22. PSAA has produced a risk allocation matrix (attached as an appendix) to inform the development of its commercial model and pricing approach as described in this strategy. It sets outs PSAA's assessment of the risks that each party is required to bear so provision can be made to mitigate and manage these risks in the most effective and economical manner.
- 23. This procurement strategy was agreed by the PSAA Board on 15 September 2021. It has also been shared and discussed with members of the Liaison Committee chaired by MHCLG and involving representatives of FRC, NAO, CIPFA, ICAEW and the LGA. In a number of areas feedback has helped us to evolve our thinking on the procurement characteristics outlined in the June 2021 draft prospectus and market engagement documents.
- 24. PSAA will continue to informally engage with the market following the publication of this procurement strategy until the contract notice is published.
- 25. Two market briefings will be held in November 2021 and January 2022 to explain and answer questions about our procurement strategy.
- 26. Shortly after the January briefing, we expect to publish the contract notice. From that point forward, all engagement in respect of the procurement will be conducted in accordance with the arrangements described in the procurement documentation.
- 27. The significant work to reform audit in the wake of the four government reviews (Kingman's review of the FRC; the Competition and Markets Authority review of the audit market; Sir Donald Brydon's review of the quality and effectiveness of audit; and Sir Tony Redmond's review of local authority financial reporting and external audit) is underway.
- 28. Further wide-ranging change is almost certain to occur during the next few years, and is very likely to have an impact during the appointing period that will commence in April 2023. Alongside changes to the general and local audit framework, the Government is reviewing the public sector procurement regulations, following the UK's withdrawal from the European Union.
- 29. Given this context we will keep the procurement strategy under review and may make appropriate revisions as a result of any policy, regulatory or other significant changes arising.

The procurement strategy

The procurement route

30. The Public Contract Regulations 2015 (the Contract Regulations), unless superseded, will apply to the procurement and it will be carried out in accordance with those Regulations.

Choice of procurement procedure

- 31. PSAA is keen, if possible, to enter into contracts with a larger number of suppliers registered as local public auditors than the current five. This could include a non-registered firm working with a registered firm.
- 32. This will give PSAA the ability to manage auditor independence issues, for example, where an audit supplier has a pre-existing relationship with an opted-in body which prevents it from accepting an audit appointment. It will also provide the flexibility to enable PSAA to respond to the significant number of joint or shared working arrangements for which partner eligible bodies often express a preference for the appointment of a common audit supplier. By entering into contracts with a number of suppliers, PSAA will help to support the drive towards a long term competitive and more sustainable market for local public audit services.
- 33. Because the nature of the services being procured is highly specialised, PSAA will follow the restricted procedure (rather than the open procedure) in accordance with the Contract Regulations. This will enable PSAA to identify those suppliers with the necessary financial standing, technical capability, skills and experience to provide services and then invite all those shortlisted to tender.
- 34. Bids will be accepted from suppliers which are registered as, or that are currently proceeding through the registration process to become, a local public auditor with a supervisory body approved by the Financial Reporting Council, currently the Institute of Chartered Accountants in England and Wales (ICAEW). The registration and ongoing monitoring processes test supplier quality and competence.
- 35. Bids from consortia or other forms of joint working arrangements will be permitted where at least one member organisation within the consortium or arrangements is individually registered as (or going through the process of registration to become) a local public auditor with the ICAEW.
- 36. An award made to a supplier going through the registration process will be conditional on the ICAEW, as the Registered Supervisory Body, approving their registration and the procurement will not seek to prejudice ICAEW's approval process.
- 37. Suppliers invited to tender will be asked to quote prices for a contract length of five years, which matches the opt-in period for eligible bodies. The contracts will include the option to extend the contract duration by up to a further two years, by mutual agreement.
- 38. Variant bids will not be permitted.

Contract lots

- 39. PSAA will structure its procurement and invite bids as set out in the paragraphs below, subject to confirmation once the number of eligible bodies opting into the scheme is known.
- 40. There will be a single England-wide contract area, containing between 7 and 11 lots. There will also be a further two lots which will be classed as "development lots".
- 41. The size of the lots will be graduated to enable bidders to match their capacity and risk appetite with their preferred lot size.
- 42. The number of individual lots and their indicative value will be clearly set out in the invitation to tender. PSAA will reserve the right to award work in excess of the lot size as a mitigation should we be unable to award all lots.
- 43. For each individual lot, PSAA will give an indication of the minimum volume of work which the lot will contain.
- 44. The two "development lots" will be sized at around 2% and 1% of opted-in bodies in order to encourage new entrants.
- 45. There will be no requirement for bidders to participate in joint audits.
- 46. Except for the development lots, each lot in its final form will reflect a sensible balance of geography and a blend of the different authority types, taking account of the guiding principles used when making auditor appointments as set out in para 54 below. Most lots are likely to include one or more public interest entity (PIE) audits. However, in addition to the two development lots, two further lots will exclude any PIE audits.
- 47. The indicative value of each lot will be expressed by reference to the 'audited body notional value' (ABNV), which comprises the published scale fees for 2021/22 for all opted-in bodies. This will establish a consistent baseline for bidders' pricing.
- 48. Within the invitation to tender we will provide further information that will be helpful to bidders in their consideration of bid prices covering:
 - those future regulatory and Code-related changes up to April 2023 that we expect bidders to reflect in their pricing. Correspondingly, we will identify those possible changes where there is insufficient information available to do so and outline how these will be handled; and
 - a schedule of opted-in bodies which details the most recent audit year completed, the scale fee and the nature and value of recurring fee variations that are already baked into the scale fee.
- 49. Named audits will not be allocated to a lot until the procurement is complete and the subsequent consultation processes with opted-in bodies and successful bidders have taken place. Having a larger number of lots increases the opportunity for a greater

proportion of a lot to be concentrated in specific geographical areas rather than being spread across the country.

- 50. There is no "auditor of last resort" in England, unlike other UK public sector procurers of volume public audit services. Given the statutory nature of audit, and its obligation to make an auditor appointment to every opted-in body, PSAA will endeavour to encourage the market to bid in a manner which represents value for money for the public purse, without damaging sustainability.
- 51. When making auditor appointments following contract award, PSAA will consider the status of prior year audits and will be guided by the following principles:
 - ensuring auditor independence;
 - ensuring any contractually guaranteed levels of work are met;
 - ensuring a blend of authority types for each audit firm;
 - taking account of a firm's principal locations (as specified in its tender response);
 - providing continuity of audit firm, where appropriate; and
 - accommodating joint/shared working arrangements between local bodies where possible.

Bidding rules relating to lots

- 52. In the interests of market sustainability, and subject to receiving sufficient bids and to the outcome of the evaluation of responses to the invitation to tender, PSAA expects to award no more than 35% of the aggregate value of its total portfolio (and potentially a lesser maximum percentage) to any single supplier. Ideally PSAA wants to enter into long term contracts with a larger number of suppliers than we do currently, reflecting a more balanced distribution of work. Our lot structure will aim to enable this, subject to us receiving sufficient bids. The exact number of lots that any successful bidder could be awarded will be set out in the invitation to tender documents.
- 53. Bidders will be required to indicate the maximum amount of work per annum that they are able/would be willing to deliver, as a percentage of PSAA's total work based on 2021/22 scale fees. Where a bidder submits bids for multiple lots, this information would be used by PSAA to ensure that any bidder is not awarded work in excess of its stated capacity. In addition, bidders will be permitted to indicate that, should they win a lot, their bids for smaller sized lots are to be withdrawn.
- 54. Bidders will not be required to bid for all lots. However, they will be able to bid for all lots which fall within the range which they have specified as their maximum capacity.
- 55. PSAA will award contracts to a number of suppliers, to enable it to:
 - manage any independence issues that may arise when making auditor appointments to opted-in audited bodies;
 - respond to shared or joint working arrangements between audited bodies;

- make an appropriate auditor appointment to each opted-in audited body after fulfilling its statutory duty to consult such bodies on proposed appointments; and
- support the drive for longer-term market sustainability.
- 56. Contract lots will be awarded to the suppliers submitting the most economically advantageous tenders i.e. assessed using a price/quality ratio.
- 57. Bidders will be invited to express their bids for each lot as a fixed proportion of the relevant ABNV. Bidders can submit a percentage value that is greater or less than 100%. Bidders will be able to submit different bid rate percentages for each lot.
- 58. PSAA recognises that the location of an audit is an important consideration for bidders. Bidders for all lots, other than the "development lots", will therefore be able to select up to four geographical areas which would be least attractive/convenient for them to audit (from a pre-defined list of English County and Combined Authority areas²). PSAA would seek to avoid appointing the bidder, if successful, to audits within the selected geographic areas. In the event that it was necessary to appoint the bidder to any audits in those areas, the relevant bid rate would be increased by a premium of 30% in respect of the audits concerned.
- 59. It is recognised that bidders for the "development lots" may have the capacity to work in a relatively limited geographical area compared to larger suppliers. They will therefore be able to select up to 4 areas in which they would be able to undertake audits and provide details of any exclusions within those areas using the same predefined list of English County and Combined Authority areas.
- 60. Should either or both of the development lots not be awarded, PSAA would seek to offer the additional volume of work initially to the highest scoring winning bidder across all the lots and, if this is declined, to offer it to the second highest scoring winning bidder across the lots and so on working down through lot winning bidders.

Audit Fees

- 61. PSAA strongly believes the national, sector-led, collective scheme offers benefits to both audit services suppliers and eligible bodies. By opting into PSAA's scheme, individual bodies will avoid the costs of their own procurement and management of contracts and also the requirement to set up an auditor panel with independent members. Audit services suppliers avoid the expense of participating in multiple procurements and, where successful, the challenge of being subject to and managing a range of different contract management regimes.
- 62. PSAA's costs of managing the scheme are covered by audit fees paid by opted-in bodies. Over the current contract term, from 2018 to 2023, our annual operating costs have averaged approximately 4% of total annual contract spend. We plan to continue to

² Counties (including any Councils or Other Relevant Local Bodies within the County area), and Combined Authorities (including any Councils or Other Relevant Local Bodies within the Combined Authority area)

manage our own costs appropriately and to ensure that the national scheme offers excellent value for its members.

- 63. PSAA will continue to pool scheme costs and charge fees to opted-in bodies in accordance with our published fee scale as amended from time to time following consultations with scheme members and other interested parties.
- 64. As a not-for-profit organisation, PSAA returns to opted-in bodies any surplus funds generated by the scheme after all costs have been met. This obligation is set out clearly in our articles of association. Our most recent distribution of surplus funds, totalling £5.6m was announced in August 2021.
- 65. PSAA expects to make a statement on the impact of the procurement outcome on 2023/24 scale fees following contract award in late Summer 2022.
- 66. PSAA will consult on the proposed scale of fees for 2023/24 and subsequently expects to publish the fees applicable no later than the end of November 2023, subject to approval of the anticipated amendment to the Appointing Person Regulations which would move the latest date by which audit fees must be set from 31 March to 30 November of the year to which the audit relates.
- 67. For each year of the contract, PSAA intends to increase the remuneration paid to its audit firms by reference to the annual increase in CPI.
- 68. Additional fees (fee variations) are part of the legal framework. They only occur if substantially more or less work is required than is envisaged in the scale fee or the auditor is entitled to recover costs or expenses from the audited body under specific provisions in the regulations, for example in relation to public interest reports or objection work.
- 69. The regulations require PSAA to consider every fee variation on a case-by-case basis. Over the past nine months we have made improvements to our internal processes to enable the handling of a larger number of claims and we will continue to review and make improvements where possible for the benefit of all parties.
- 70. PSAA reviews and robustly assesses each fee variation proposal. We apply our technical knowledge and experience of all audits to assess each submission and can compare with similar submissions for other bodies across all our audit suppliers before reaching a decision. Our process requires that fees for additional work are discussed with and explained to the audited body before they can be proposed to PSAA. The Regulations require that the proposals must be approved by PSAA before they can be invoiced.
- 71. PSAA will provide a copy of the current rate card with the invitation to tender. Each winning bidder will be remunerated for additional work for each lot that it wins at a rate equal to the current rate card multiplied by its bid rate for that particular lot.

- 72. PSAA will update the rate card through the appointing period in line with changes to scale fees that are not related to the level of work for example, inflation.
- 73. The hourly rates used as part of the determination of the valuation of variations will continue to be the same for all audited bodies.

Procurement process

- 74. The key stages in the procurement process are set out below. In accordance with the Contract Regulations, PSAA will ensure that at each stage the process complies with the requirements of equal treatment, non-discrimination, transparency, and proportionality.
- 75. PSAA will use the Delta e-tendering platform to undertake this procurement.

Timetable and key milestones

76. The timetable and key milestones for the procurement are summarised in Table 1. The target dates are provisional and may be subject to change.

Table 1 – indicative procurement timetable

Key milestone	Target Date
Publish Contract Notice and issue documentation on request	w/c 7 February 2022
Deadline for submission of Selection Questionnaires	w/c 14 March 2022
Issue invitation to tender to short-listed suppliers	w/c 4 April 2022
Deadline for submission of tenders	w/c 11 July 2022
PSAA Board approval of contract awards, assuming a satisfactory outcome	August 2022

- 77. Following a statutory consultation process auditor appointment for opted-in bodies will be made by 31 December 2022 for audit years from 2023/24.
- 78. This timetable is consistent with the requirement set out in the Local Audit and Accountability Act 2014, for an authority to appoint an auditor to audit its accounts for a financial year by no later than 31 December in the preceding financial year.

Contract Notice

79. The purpose and scope of the procurement will be set out in the Contract Notice to be published on the Find A Tender Service and Contracts Finder.

Pre-qualification (selection) stage

- 80. The pre-qualification (selection) stage will be designed to enable PSAA to assess potential audit suppliers' ability to meet PSAA's requirements.
- 81. The selection questionnaire evaluation criteria will be:
 - compliance with grounds that would otherwise lead to mandatory or discretionary rejection under the Contract Regulations;
 - satisfactory organisational, financial and economic standing and insurance arrangements;
 - capability and capacity;
 - technical and professional knowledge and experience; and
 - eligibility for appointment under the Act and Regulations, either through being registered with ICAEW or going through the process of registration.
- 82. Evaluation at this stage will result in a pass or fail outcome for each potential supplier. All suppliers achieving a pass outcome will be invited to tender.

Tender stage

- 83. The tenders for each lot will be evaluated in accordance with the published evaluation criteria to identify the most economically advantageous tenders. The relative weighting of price and quality will be 20:80 with 5 marks of the 80 quality marks being attributed to social value, which equates to 5% of the overall score. PSAA plan to ask bidders to describe the additional social value they will deliver from the contract, which could include the creation of audit apprenticeships and meaningful training opportunities. Bidders will also be asked to describe how their delivery of social value will be measured and evidenced.
- 84. The quality of responses at tender stage will be assessed against a range of relevant criteria such as audit approach, quality assurance, client communications and resourcing and capacity & capability including sector knowledge. Aligned with the Government's proposal that the ARGA become the local audit system leader, we will seek the FRC's input in developing our approach.
- 85. Bidders will only be requested to provide one response to the quality section of the tender irrespective of the number of contract lots they bid for, although some questions may require a lot-specific response. The "development lots" will be assessed against the same criteria but in some areas may have a different assessment focus requiring a separate response from bidders interested in these lots.
- 86. The formal tender evaluation criteria and methodology will be described in the invitation to tender documentation, and published on the PSAA website.

Establishment of a Dynamic Purchasing System (DPS)

- 87. Alongside the publication of a Contract Notice for the main audit services procurement outlined above, PSAA will publish a second, separate Contract Notice to establish a DPS.
- 88. The form of selection questionnaire used for the main audit services procurement would include a box that bidders could tick to signal their agreement to automatically qualify to participate in the DPS if they pass the pre-qualification stage of the main audit services procurement.
- 89. Once the DPS is established, a supplier that is not a member of the DPS (e.g. a firm that decided not to tick the box on the main procurement selection questionnaire or a new supplier to the local audit market) could apply to join at any point during the DPS's period of validity if they satisfy the selection requirements, and none of the grounds for exclusion apply. PSAA would evaluate the supplier's selection questionnaire within the legally required timescale of 10 working days of receipt unless there are justifiable reasons for an extension.
- 90. The establishment of a DPS has the potential to offer several benefits over the life of the term of the contracts awarded from the main audit services procurement:
 - provide an alternative to the current practice of automatically seeking to distribute additional audits between contracted firms, for example, in the event of local government reorganisation, or if existing bodies request to join the scheme after the initial opt-in invitation and procurement processes;
 - enable suppliers who are not awarded a contract from the main audit services procurement to bid for PSAA work, so they are not "locked out" (and provide winning suppliers the opportunity to bid for further audits);
 - enable consideration of different contract durations and the potential to stagger future tenders, subject to the proposed changes to the Regulations being implemented; and
 - should any of the 2017 audit services contracts need to be extended, provide a mechanism through which to undertake the procurement of services for the audits beyond 2023/24 or 2024/25.
- 91. Additionally, the DPS will provide a potential option in the event of not receiving sufficient bids to the main audit services procurement.
- 92. PSAA do not intend to use the DPS to procure replacements for auditor appointments made as part of the 2022 contract award before the end of the contract's duration unless there is a specific reason for doing so. Such reasons might include the identification of an independence conflict, the breakdown of auditor-audited body relationship, or as a result of a supplier's poor performance in line with agreed contract terms.
- 93. The key characteristics of any procurement undertaken through the DPS are likely to be very similar to those used for the main procurement, for example the evaluation ratio of 20:80, price to quality. Clearly there will also need to be some differences, for example, to reflect that a DPS procurement may be for an individual audit, small group of audits

or a more significant volume of work. All procurement documentation will be available when the Contract Notice for the DPS is published at the same time as the Contract Notice for the main procurement in early February 2022.

94. PSAA expect the DPS to become operational during May 2022, and intend to maintain it throughout the next contract period.

Appendix - Risk Allocation Matrix

Introduction

The allocation and management of risk is central to all commercial contracts and is one of the core commercial principles informing the approach to contracting with third parties. Each party seeks to minimise its overall risk and maximise its reward, which creates an inherent tension between contracting parties. Effectiveness and value for money of contracted services will only be achieved where risk allocation is appropriate and where the party managing the risk is the one most reasonably able to do so.

Purpose

PSAA produced this risk allocation matrix to inform the development of its commercial model and pricing approach for contract of audit services to deliver the national scheme for local auditor appointments from April 2023. It sets outs PSAA's assessment of the risks that each party is required to bear so provision can be made to mitigate and manage these risks in the most effective and economical manner.

Review

The risk allocation matrix will be reviewed periodically up to the point that the procurement is initiated where appropriate in the light of comments from audit firms and to ensure that it reflects the emergence of new information and any changes in circumstances.

35

Risk id	Risk Category	Explanatory comments	Potential risk allocation	
lu			PSAA	Audit Firms
1.	Data inaccuracy Risk that inaccurate (or incomplete) data is provided to bidders during the procurement exercise leading to inaccurate pricing or solution.	• PSAA will make available the latest information about the audits at the commencement of the procurement, e.g. the most recent audit year completed, the scale fee and the nature and extent of recurring fee variations that are already baked into the scale fee but do not warrant the accuracy of this information. PSAA will adjust the ABNV to reflect any inaccuracies subsequently discovered in this information (see 12 below).	•	
2.	Inflation Risk that the cost of supplier's inputs will rise over time due to inflation.	 The contract will provide indexation on the price paid to audit firms based on the annual application of the prevailing rate of CPI. There is also an inflation risk for the audit firm; the cost pressures they experience may exceed their estimates and any allowance provided by an index-based adjustment. 	shared	

Risk id	Risk Category	k Category Explanatory comments		sk allocation
lu			PSAA	Audit Firms
3.	Performance / availability Risk that the service will not be delivered to the requisite performance/availability levels.	 Audit firms must deliver the service in accordance with the NAO's Code of Audit Practice and all regulatory requirements e.g. of the FRC. The contract will include a performance measure that relates to the audit firm's stated capacity to deliver to a number of audits equal in value to the lot size plus a margin (say 5% of the lot size) for audits awarded before the end of 2022. The availability of sufficient audit resources is a supplier risk. 		•
4.	Volume /demand Risk that the actual usage of the service is less than the guaranteed minimum.	 Local bodies that decide to opt into PSAA's scheme are then statutorily committed to remain in the scheme for the full appointing period of five years, unless they are abolished under local government reorganisation. Contractual provision will guarantee a minimum volume of work. 	•	
5.	Volume /demand Risk that the actual usage of the service is greater than the lot size plus a small margin (say 5%) for audit awards before the end of 2022.	 PSAA may only award work in excess of this figure with the supplier's agreement. 	•	
6.	Volume/demand Substantial additional work.	 PSAA will pay for substantial additional work and certain statutory actions as defined in the Appointing Person regulations namely the consideration of the making of and the making of a public interest report or a written recommendation under Schedule 7 of the 2014 Act; the exercise of any functions under section 27 of the 2014 Act in relation to the right to make objections at the audit; any application to the court under section 28 of the 2014 Act for a declaration that an item of account is contrary to law or any appearance as respondent to any appeal against such a declaration; the consideration of the issue of and any issue of an advisory notice under Schedule 8 of the 2014 Act; any application for judicial review under section 31 of the 2014 Act or any appearance as respondent to any application for judicial review made in respect of the exercise of the auditors' functions. 	•	

Risk id	Risk Category	Explanatory comments	Potential ri	sk allocation
iu			PSAA	Audit Firms
		Substantial additional work will include future regulatory and code related changes unless notified to bidders in the ITT.		
7.	Change in law	• The supplier mostly takes this risk. The supplier shall neither be relieved of its obligations to supply services under the contract nor be entitled to an increase in charges as the result of the general change in law.	•	•
8.	Performance risk Risk that the services have/project has not been planned adequately for the purpose required or are not properly performed.	 Audit firms will have the responsibility for the adequacy of the planning and performance of the service provided and their compliance with the output/performance specification. The scope of local audit is fixed by third parties. It is determined by the requirements of the: NAO's Code of Audit Practice which sets the scope of the audit; The Code of Practice on Local Authority Accounting published by CIPFA/LASSAC which sets the format of the financial statements; HM Treasury in respect of the arrangements for Whole of Government Accounts; and FRC (expected to become ARGA in the year this contract starts) who regulate the work of auditor in the application of International Auditing Standards. PSAA intends to establish a series of KPIs as part of its contract management arrangements. 		•
9.	Delivery risk Risk that the delivery of the audit does not meet planned timescales.	 The Accounts & Audit Regulations effectively set a target date for completion of the audit. The past two years (2018/19 and 2019/20) have featured high levels of delayed opinions as a result of a variety of factors. As a result there is a current backlog of outstanding opinions. Audit firms must meet the target dates unless there are good reasons outside their control such as the poor preparation of audit papers or the need for statutory actions. 	share	ed risk

Risk id	Risk Category	Explanatory comments		sk allocation
			PSAA	Audit Firms
10.	Scope of the Contract Audits are not allocated until after contract award. Audits are awarded remote from the audit firm's principal office.	 Current thinking is that contract lots will be based on work of a specified value of work that is populated with named audits, reflecting a blend of authority types, after completing the tender evaluation process, in consultation with both winning firms and bodies. We are aware that audit firms expressed a preference for bidding for audits on a geographic basis. However, having considered this approach thoroughly we have concluded that it is likely to put at risk the statutory requirement on the appointing person to appoint an independent auditor to every opted-in authority. We intend to introduce a mechanism to enable bidders to reflect geographical preferences in their bids. In addition, when making auditor appointments following contract award (and therefore with audit quality matters already having been assessed), PSAA will have regard to the status of prior year audits and will be guided by the following principles: ensuring auditor independence; ensuring any minimum guarantees of work are delivered; ensuring a blend of authority types for each audit firm; taking account of a firm's principal locations (as specified in its tender response); providing continuity of audit firm, where appropriate; and accommodating joint/shared working arrangements where possible. 		•
11.	The audit services fee Pricing for Code compliant audits where there is no substantial additional or lesser work or no statutory actions.	 The ITT will ask for prices based on the "audited body notional value" for 2021/22. The ABNV is the scale fee for 2021/22 plus any recurring fee variations that have subsequently been approved. The winning bidder of each lot will be remunerated for their work to deliver Code compliant audits at a rate equal to the ABNV for that lot multiplied by its bid rate for that lot. Where individual audits currently attract scale fees that do not cover the basic costs of the audit work needed for a Code-compliant audit, PSAA propose to implement a minimum fee level at the start of the next appointing period, for the audit of the 2023/24 accounts. Our independent research indicates a minimum fee level of £31,000 should apply, based on the 2020/21 scope of audit work, to any opted-in body (a police and crime commissioner and a chief constable constitute one body 		•

Risk id	Risk Category	Explanatory comments	Potential ris	sk allocation
			PSAA	Audit Firms
	Valuation of substantial additional work.	 for this purpose). PSAA cannot anticipate scale fees for the next appointing period at this stage because they will depend on the prices achieved in the procurement and any changes in audit requirements. Where any price increase means that the scale fee for a body does not reach the floor set by the minimum fee, the fee for that body would increase to reach the minimum level. PSAA consults each year on the fee scale and will consult in 2023 on the 2023/24 fee scale. The hourly rates used as part of the determination of the valuation of variations will continue to be the same for all audited bodies. The winning bidder of each lot will be remunerated for additional work at a rate equal to the current rate card (which will be included in the ITT) multiplied by its bid rate for that lot. The rate card will be updated through the appointing period in line with changes to scale fees that are not related to the level of work – for example, inflation. 		
12.	Termination Risk that PSAA will terminate (or partially terminate) the contract early i.e. before the end of the initial contract term.	 Contractual provisions describe the conditions under which termination would be invoked, covering: Insolvency or change of control Material irremediable or unremedied breach Persistent failure Corruption, bribery, or discrimination Serious security risk Legislative changes. 		•
13.	Subcontractor insolvency Risk that a subcontractor within the supplier's or subcontractors' supply chain becomes insolvent during the course of the contract term.	 The audit firm must take this risk as it is responsible for its own supply chains. Failure in the subcontractor supply chain is explicitly excluded from the definition of a 'Force Majeure Event'. 		•

Risk id	Risk Category	Explanatory comments	Potential risk allocation	
iu			PSAA	Audit Firms
14.	Industrial action Risk of industrial action including by any of the supplier's staff.	• The audit firm must take this risk as it is responsible for its own employee relations and it has the ability to control and it is a core element of service delivery. An industrial dispute relating to the audit firm's (or any subcontractor's) personnel is explicitly excluded from the definition of a 'Force Majeure Event'. The audit firm must also take the risk of disruption by other industrial action e.g. the transport network but not industrial action at PSAA or the audited body.		•
15.	Force majeure Risk of unforeseen events outside of the reasonable control of the supplier, that affect the supplier's ability to deliver any aspect of the contract to requirement time, budget, and performance.	• Neither Party shall be liable to the other Party for any delay in or failure to perform its obligations under the Contract (other than a payment of money) if such delay or failure results from a Force Majeure Event. Each Party shall use all reasonable endeavours to continue to perform its obligations hereunder for the duration of such Force Majeure Event. However, if any such event prevents either Party from performing all of its obligations under the Contract for a period in excess of six (6) Months, either Party may terminate the Contract by notice in writing with immediate effect.	shared risk	

Agenda Item 16

MAIDSTONE BOROUGH COUNCIL

FULL COUNCIL

23 FEBRUARY 2022

REPORT OF THE DEMOCRACY AND GENERAL PURPOSES COMMITTEE HELD ON 26 JANUARY 2022

PAY POLICY STATEMENT 2022

Issue for Decision

A Pay Policy Statement must be agreed by Full Council for publication by 31st March 2022. The Pay Policy Statement should set out the main aspects of the remuneration strategy of the Council.

The Council met the target to publish a Pay Policy Statement in previous years and the attached document has been updated to reflect changes during the year.

Recommendation Made

That the Council be recommended to agree the proposed Pay Policy Statement set out at Appendix 1 to the report prior to publication on the Council's website.

Reasons for Recommendation

Section 38 (1) of the Localism Act 2011 came into force on 15 January 2012 and required English and Welsh local authorities to produce a Pay Policy Statement for 2012/13 and for each financial year after that. The government consulted on a revised code in 2015 and the draft Pay Policy Statement reflects the requirements of the revised code.

The matters that must be included in the statutory Pay Policy Statement and the revised code of practice are as follows:

- a local authority's policy on the level and elements of remuneration for each chief officer;
- a local authority's policy on the remuneration of its lowest-paid employees (together with its definition of "lowest-paid employees" and its reasons for adopting that definition);
- a local authority's policy on the relationship between the remuneration of its chief officers and other officers and in particular the pay multiple between the two;
- a local authority's policy on other specific aspects of chief officers' remuneration: remuneration on recruitment, increases and additions to remuneration, use of performance-related pay and bonuses, termination payments, and transparency;
- an organisation chart or description of the number and grades of staff in the top three layers of the organisation, with information on the grades of all those with salaries in excess of £50,000; and
- details of trade union facility time including the trade union representatives for each of the recognised trade unions.

With regard to the process for approval, the Pay Policy Statement:

- Must be approved formally by the Council meeting
- Must be approved by the end of March each year
- Can be amended during the year
- Must be published on the authority's website
- Must be complied with when the authority sets the terms and conditions for a chief officer

The Act specifically mentions that the Pay Policy Statement may set out the authority's policies relating to other terms and conditions for chief officers and in the interest of open government there are recommendations that the Pay Policy Statement sets out as much information relating to employee terms and conditions as is practical.

Terms and conditions of employment for employees is a function for which the Democracy and General Purposes Committee has delegated responsibility within the Constitution.

The general approach of the Democracy and General Purposes Committee has been to take the same approach to senior members of staff as that taken with all other employees in relation to the benefits available and the review processes followed. The Council has a thorough approach that applies best practice in the areas of remuneration and equal pay.

Once the report is agreed by Full Council the information will be updated in the tables and organisation structures in Appendix 1(H) including the actual pay figures for the year ending March 2022 before it is uploaded to the Council's web site. These figures cannot be calculated until March payroll is complete. The most up to date information will also be used for the pension contributions table and the election payments.

Alternatives Considered and Why Not Recommended

The Council could choose to publicise a reduced version of the Pay Policy Statement that meets the minimum requirements of the Act, but this is not recommended as it does not satisfy the need for transparency and means that the data is not seen in the context of the good work already undertaken by the Council.

Background Documents

None

Appendices

Appendix 1: Pay Policy Statement 2022

Maidstone Borough Council

Pay Policy Statement - March 2022

1. Introduction

The key themes of the Workforce Strategy are:

- Organisation culture and change;
- Resourcing;
- Development; and
- Reward

These strategic themes recognise the importance of pay and rewards as fundamental to our role as an employer. Our work on pay and rewards began in 2006 with an equal pay audit resulting in significant changes to the council's terms and conditions. The work continued through the implementation of the Work Force Strategy and the development of a Total Rewards approach to remuneration for council staff.

Maidstone Borough Council has its own terms and conditions and undertakes local pay bargaining with trade unions.

2. Terms and Conditions – Decision Making

Terms and conditions for employees are determined by the Democracy and General Purposes Committee but where a decision has a budgetary implication beyond the agreed in year budget this will also require agreement from the Policy and Resources Committee.

3. Reward Strategy

The Reward Strategy was developed in full consultation with trade unions, staff and Members. This was a very thorough piece of work that ensured the Council managed the terms of employees at all levels in the same way and applied the principles of equal pay and performance management to the scheme that was developed. The strategy has been refined over time but the principles have remained in place.

The principles for the reward strategy are to:

- 1. Support a **performance** orientated organisation;
- 2. Provide an attractive employment package at all levels;
- 3. Be relevant to a modern local government authority;
- 4. Have a pay structure that is **transparent** and straightforward;
- 5. Reward people fairly and consistently;
- 6. Move toward a **Total Reward** approach; and
- 7. To be **affordable** within the Medium Term Financial Strategy.

The reward strategy takes a 'Total Reward' approach to the benefits package received by employees at the council to ensure that maximum benefit is gained from all aspects of what is on offer to employees. The key elements of this package are set out below.

3.1 Pay Scale and Pay Progression

Our policy for grades within the organisation is to apply an objective assessment of the relative 'size and value' of all our roles using a formal job evaluation process. Posts are graded through the HAY Job Evaluation Scheme and this process measures the requirements of the role against the key criteria of Know How, Problem Solving and Accountability when all the duties are being performed and the employee is fully effective in the role. Job evaluators are drawn from different parts of the organisation and trained to use the HAY scheme; every panel has one trade union representative as part of the panel. The **Lowest Paid** employees are defined as those whose posts have HAY points of up to 66 which place them into grade 2 of the pay scale, the same process is applied to Chief Officers whose roles are evaluated at the highest level of points. It is the policy of the organisation to refer to the HAY salary data for Local Government and to reflect the median salary for the south east public and not for profit sector. In April 2020, the council agreed to move to the real Living Wage which is independently calculated by the Living This gave a significant increase to low paid staff by Wage Foundation. matching them to the hourly rate of £9.30 per hour. The real Living wage rate of pay was also applied in April 2021 to ensure our lowest paid staff are rewarded appropriately to meet their living cost needs.

Each pay scale has up to seven increments which recognises that with development in a role over time an employee's skills are of more value to the organisation and therefore warrant a higher salary. There are fewer incremental points in the lower grades and more in the more complex roles. New appointments to post will normally be at the first point of the grade unless there is evidence of a skill shortage in line with the criteria set out in the Market Supplement Policy. The pay scale is at Appendix I(A).

Incremental progression is assessed against the agreed Competency Profile for the role and evidence of the necessary Performance Standards and agreed objectives being met. Assessment takes place on an annual basis but will be linked to the clear and continuous performance at the level required at each incremental step. Standard progression for fully effective performance is not beyond scale point four; in grades 13 - 16 there are an additional three high performance increments which may be awarded for performance which is over that usually required in the post. The rules for pay progression are set out in Appendix I(B).

Incremental progression is assessed by an employee's line manager in consultation with the Head of Service and Director who has to approve the recommendations within their Directorate; this is monitored by Corporate Leadership Team. The process and timetable for appraisals and incremental progression for the Chief Executive and Directors is set out at Appendix I(C).

3.2 Market Supplements

Currently there are eighteen employees in receipt of Market Supplements within the council; this is an increase of two from the previous year; the policy is at Appendix I(D).

3.3 Pension

The council offers access to the Local Government Pension Scheme (LGPS) which is a significant benefit to employees and is one of the aspects of the Total Rewards package. The LGPS is a defined benefits scheme which requires contribution rates from employees of between 5.5% and 12.5% depending on earnings in accordance with the following table; in April 2014 there was an option to make lower level contributions with the introduction of the 50/50 scheme.

Pensionable pay	Main Section	50/50 Section
Up to £14,600	5.50%	2.75%
£14,601 - £22,900	5.80%	2.90%
£22,901 - £37,200	6.50%	3.25%
£37,201 - £47,100	6.80%	3.40%
£47,101 - £65,900	8.50%	4.25%
£65,901 - £93,400	9.90%	4.95%
£93,401 - £110,000	10.50%	5.25%
£110,001 - £165,000	11.40%	5.70%
More than £165,000	12.50%	6.25%

The employer contribution rate for 2021/22 will be 17.6% although this does vary from year to year, this is the future service rate excluding past service deficit.

The pension scheme is standard between all local government employers and in broad terms offers a pension benefit equivalent to 1/49th of pensionable salary per year of service, where pensionable salary is calculated on a career average with benefits paid at state retirement age.

Although most of the rules associated with the scheme are set centrally there are a few areas where local employers must define their own policy; the discretionary policy is attached at Appendix I(E). In broad terms it is not the policy of the council to increase pension benefits to employees through any form of enhancement.

Kent County Council is the administering authority for the Maidstone Borough Council scheme.

3.4 Pay Protection and Redundancy Payments

The council has a Redundancy Policy which sets out the approach that must be followed if posts are going to be affected because of organisational change. The procedure sets out the approval process and the consultation timetable, it also sets out the terms for redundancy and the pay protection policy, the pay protection policy is set out at Appendix I(F). Any payments paid to an employee in relation to redundancy shall be in accordance with the statutory redundancy payments scheme and any other regulations applicable except that the Council will calculate a week's pay on actual earnings where this is in excess of the statutory maximum figure. (Local Govt. (Early Termination of Employment) (Discretionary Compensation) (England and Wales) Regulations 2000).

The policy of the organisation regarding re-employment following redundancy is that if a redundant employee commences local government employment within one month of the redundancy then the redundancy payment must be returned. Any other re-employment will only be considered where all other council rules on recruitment or procurement have been followed.

3.5 Other payments

Honoraria

The council has a policy to recognise situations where an employee takes on more responsibility on a temporary basis; this helps to provide continuity of service delivery and development opportunities. In 2021/22 there were ten people in receipt of Honoraria during the year and by the end of March this had reduced to two staff.

Cash and Non-cash Awards

As part of the Total Rewards package the council has mechanisms for recognising exceptional contributions both from individuals and teams. In 2021/22 these were received by thirteen employees and there was a total of $\pounds4,625$ paid in cash awards.

Stand-By payments

A review of standby duties and payments was carried out in May 2020. This resulted in amending the Standby Allowance Policy to ensure that those employees who are required to take part in standby rotas and respond to call out duties are treated consistently across the Council and remunerated fairly for the duties. The standby payments are paid to a small number of employees (forty five in 2021/22) who are on an out of hours on-call rota for specialist duties such as emergency planning, collecting stray dogs or attending noise complaints. The level of remuneration is up to £146.81 for each week of being on-call.

Car Allowances

In 2010 the council removed the facility for lease cars but retained a lease car allowance; in 2012 it was agreed that there would be no further allocation of the Lease Car Allowance in the future and that the current allowance would be frozen. During the period since 2010 cars have been removed as the lease expired and the affected employees have moved onto the allowance and there are no remaining lease cars in the council. In 2010 there were in excess of ninety employees receiving either a lease car or cash alternative and this figure has reduced to fifteen by March 2022 a reduction of one from the previous year. Mileage rates for those receiving this allowance are currently up to 28 pence per mile.

A car allowance of up to £1239 is given to those employees that are required to have a vehicle for their role and by March 2022 there were 115 members of staff in receipt of this allowance. The majority of those staff in receipt of this payment are within the statutory services or shared services which require external visits e.g. planning, environmental health and housing. Mileage rates for those receiving this allowance are at the HMRC level (in 2021/22 this was 40 pence per mile).

In 2020 a further review was carried out on car allowances and a decision was made to change the policy to reflect new ways of working as well as meeting the council's Green agenda. This has resulted in the lease car and essential car allowance payments being removed on pay protection for staff that no longer meet the new criteria for the Essential Car User allowance. Changes to the number of staff receiving the car allowances will reduce over the pay protection period.

Bonuses

The council does not make use of bonuses as part of its own remuneration package.

3.6 Special fees and arrangements

Special fees may be paid for certain additional duties. In general these are connected to election duties and the funding for the allowance will not come from the council's own budget. An additional fee is paid for the role of Returning Officer for the District elections, this statutory role may be allocated to the Chief Executive or other officer within the council. Additional fees may be paid when an employee undertakes the role of Returning Officer, Counting Officer or other similar role, on behalf of another authority or organisation.

The council has adopted the Kent schedule of fees which is attached at Appendix I(G).

3.7 Other employee benefits

The council provides access to an Employee Assistance Programme which gives both telephone and face-to-face counselling on a range of issues. The council has access to an Occupational Health Service which helps to ensure that employees are properly supported to avoid taking sick leave and to return to work as soon as possible.

The council supports employees in their role with a development plan and training opportunities to ensure they are fully qualified to give excellent service.

On an annual basis the council has an Awards Ceremony which recognises the best achievements during the preceding year. The council also recognises long service and during 2014 this scheme was changed to recognise service over a longer period with shopping vouchers – the first level of recognition is at ten years and every five years thereafter up to forty years.

Salary sacrifice schemes – the council offers a salary sacrifice scheme to employees for the purchase of bicycles. In December 2018, the Council introduced another salary sacrifice scheme for the purchase of cars. There is no cost to the Council of these schemes.

Buying annual leave – subject to agreement with their manager, employees are allowed to sacrifice some of their salary to buy more annual leave. In 2021/22 there were twenty three members of staff that used this benefit.

4. Monitoring

Salary budgets are monitored through the normal budget management processes by line managers. Members and senior officers regularly consider the Medium Term Financial Strategy and in particular to consider ways to reduce costs to the council.

As required by the Equality Act 2010 the council undertakes an equal pay audit of salaries which is published on the council's web site. This helps to identify whether there are significant differences in any employees that have the protected characteristics.

From April 2017 under the Equality Act 2010 employers with more than 250 employees have been required to publish statutory gender pay gap calculations on an annual basis. The data must be a snapshot of salary data on 31 March 2020 and must be published on our own website and a government website by 30 March 2021.

The Code of Recommended Practice for Local Authorities on Data Transparency 2011 required that salary data was published on the highest earning staff within the council; this was actioned by March 2011 as required by the code. There has now been further qualification of the salary threshold for publication which has been set at £50,000 and above. This information is at Appendix 1(H).

The Code of Recommended Practice for Local Authorities on Data Transparency September 2011 (updated 2015) also requires that there is a process established to monitor the rate of growth of senior earnings compared to all other employees in the organisation. The formula required is to calculate the pay multiple of the Chief Executive compared to the median earnings of all other employees and where there is any significant change year on year this should be explained. It is the council's policy to use this pay multiple to monitor the relationship between remuneration of chief officers and other employees.

The recommendation in the 'Hutton Review of Fair Pay' 2011 has been followed:

'the pay multiple should be calculated on the basis of all taxable earnings for the given year, including base salary, variable pay, bonuses, allowances and the cash value of any benefits in kind'

The calculation for earnings changed in 2016 from previous years following the guidance from the Local Government Association (LGA). In previous years the calculations have included earnings subject to national insurance contributions but this has been amended to include just the taxable earnings; the main difference between these two is the pension contribution made by the employee.

Taxable Pay

	Chief Executive earnings	Median	Pay Multiple
2019/20	134,564	22,366	6.02
2020/21	121,958	23,731	5.13
2021/22	145,699	23,706	6.15
% change from previous year	19.47%	-0.11%	19.88%

The main difference in the Chief Executives pay relates to the payment received for her role as Returning Officer in the Police Crime Commissioner and Local elections for 2021/22. In the previous year, elections did not take place due to the Covid-19 pandemic and therefore the Chief Executive did not receive any payments for elections.

It is important to emphasise that the pay policy of the council is to pay at the market median and this is only reached at the top of the incremental pay points for each grade. This ensures that people are paid at a lower level than the council policy until they have fully matured into the role and, although these are contractual payments, they are withheld if performance is not satisfactory at the expected level.

5. Trade Union Facility time

The Council recognises three trade unions, UNISON; UNITE and the GMB. However, there are only representatives for UNISON and UNITE.

The Trade Union (Facility Time Publication Requirements) Regulations 2017 came into force on 1st April 2017 which requires public sector employers to publish specified information relating to facility time provided by trade union officials. Under the regulations, the relevant information will need to be published on an annual basis for the period 1st April to 31st March.

The council has a history of co-operative employee relations and with a range of fair employment policies there is a low level of trade union activity. None of the trade union representatives spend more than 50% of their working time on trade union duties; the council allows reasonable time for trade union duties (attending management meetings, pay negotiation, etc.) but no time is given for trade union activities (canvassing for additional membership etc.).

	Headcount	Full Time Equivalent (FTE)
UNISON	2	2
UNITE	0	0
GMB	0	0

The total number of employees who are trade union representatives is:

Percentage of time spent by union officials on facility time is:

Percentage of time	Number of employees
0%	0
1-50%	2
51%-99%	0
100%	0

Note: only 6% of facility time is spent by union officials

Percentage of pay bill spent on facility time:

Total cost of facility time	£5,956
Total pay bill	£14,934,245
Percentage of pay bill	0.03%

There has been no time spent on paid trade union activities.

6. Contact for further information

If you require any further information regarding the salary policy of the council you should contact Bal Sandher, Head of HR Shared Services on 01622 602165 or by email on <u>baljinder.sandher@midkent.gov.uk</u>

Appendix I(A)

Pay Scale 2021 – 2022

	Maidstone Salary Scales with Hourly Rates wef 1st April 2021							
Grade	Know How Points	Spine point 1	Spine point 2	Spine point 3	Spine point 4	Spine point 5	Spine point 6	Spine point 7
2	Up to 66	18,333						
		9.5025						
3	76	18,524	18,641					
		9.6015	9.6621					
4	87	18,826	18,927	19,210				
		9.7580	9.8103	9.9570				
5	100	19,869	20,367	20,875	21,397			
		10.2986	10.5567	10.8200	11.0906			
6	115	21,597	22,094	22,603	23,122			
		11.1943	11.4519	11.7157	11.9847			
7	132	23,764	24,227	24,784	25,353			
		12.3175	12.5575	12.8462	13.1411			
8	152	26,669	27,402	28,156	28,930			
		13.8232	14.2031	14.5940	14.9951			
9	175	29,804	30,624	31,466	32,331			
		15.4482	15.8732	16.3096	16.7580			
10	200	33,476	34,480	35,514	36,580			
		17.3515	17.8719	18.4078	18.9603			
11	230	36,798	37,811	38,851	39,918			
		19.0733	19.5984	20.1374	20.6905			
12	264	42,799	44,083	45,406	46,768			
		22.1838	22.8493	23.5351	24.2410			
13	304	47,465	48,888	50,355	51,905	54,249	56,593	58,936
		24.6023	25.3399	26.1003	26.9037	28.1186	29.3336	30.5480
14	350	62,817	65,654	68,493	71,331	74,702	78,171	80,482
		32.5596	34.0301	35.5016	36.9726	38.7199	40.5180	41.7158
15	460	83,272	86,912	90,554	94,196	97,837	101,478	105,526
		43.1620	45.0487	46.9364	48.8242	50.7114	52.5986	54.6968
16	608	110,501	113,641	116,784	119,925	123,068	126,208	131,246
		57.2754	58.9030	60.5321	62.1601	63.7892	65.4168	68.0281

Appendix I(B) Pay Progression

1. Annual Inflation Award

Annual pay consultation will consider the cost of living, the position of MBC pay in comparison to the market but affordability will be the foremost consideration. Consultation will commence annually in September with the aim to reach agreement within the budget cycle so that payment can be made in April salaries.

The Chief Executive and Head of HR are responsible for undertaking pay negotiation with trades unions but the Policy and Resources Committee takes ultimate responsibility for agreeing the budget.

2. Pay progression within grade

The pay scale has up to four standard increments which recognise that with development in a role over time an employee is of more value to the organisation and therefore warrants a higher salary. There are fewer incremental points in the lower grades and more in the more complex roles. New appointments to post will normally be at the first point of the grade unless there is evidence of a skill shortage in line with the criteria set out in the Market Supplement Policy.

Progress through the grade will be assessed annually. This will not be an automatic progression but will require an assessment against the agreed Competency Profile and Performance Standards for the position. Where the employee has progressed towards the full competency profile they will be awarded an increment. Assessment for incremental progression will take place by October each year. This will therefore not be linked to the annual appraisal but will take place mid-year. Increased increments will be paid with effect from 1st October.

Employees must have six months service in their role by the 1st October to be eligible for assessment, if they are more recently appointed they will receive a review after six months in the position, thereafter they will be reviewed annually for the October increment.

Individuals will need to consistently demonstrate the behaviours required by the Competency Profile and Performance Standards for their role in order to maintain their incremental position. One off performance will not be sufficient to merit or maintain an increment.

Where individuals do not sustain the level of performance or where they have been assimilated to the top of the grade but are assessed as not having the full range of competencies they will be given time to improve but their pay will be frozen until they drop to the pay level that matches their performance, this includes any rise in annual pay as a result of pay inflation. This is outside the normal Pay Protection policy as it does not represent an organisational change. Where the individual is assessed as not meeting the requirements of the grade their performance will be treated as a capability issue.

3. High Performance Increments (HPI) – Grades 13-16

In addition to the standard incremental progression which is linked to fully meeting performance objectives there are an additional three incremental points in grades 13 to 16. These incremental points will be linked to sustained high performance and should not be awarded for one off projects for which either an ex-gratia payment or cash award may be more appropriate. These HPI's recognise the impact of senior managers on the high performance of the organisation and they should only be used where it is possible to demonstrate that the individual has added significant value over and above what might be seen by other fully effective performers in the same role.

High Performance Increments will be considered in line with the mid year review for effect in October. The HPI may be awarded on either a consolidated or non-consolidated basis. Recommendation for an HPI must be made by a Director to the Corporate Leadership Team for grades 13 and 14, by the Chief Executive to the Member and Employment and Development Panel (MEDP) appraisal sub-committee for Directors (grade 15) and by the Leader to the MEDP appraisal sub-committee for the Chief Executive.

Consideration of some or all of the following factors is appropriate when an award of an HPI is recommended:

- Flexibility to manage new services following structure changes
- Innovative ways of working to improve performance and reduce costs
- Management of services outside the council e.g. shared services
- Continued performance at a level above the current grade but where there are no suitable opportunities for promotion
- Increased income to the council from selling services

It is important to emphasise that the HPI will not be the norm for pay progression and movement onto these increments will be carefully monitored to ensure that there are no equal pay implications.

4. Career Grades and Incremental Progression

A Career Grade offers the opportunity of a long path of progression to a particular professional position. As such the nature of the role and the requisite competencies are likely to vary considerably between the entry point and final destination. This means that through Job Evaluation the Career Grade is likely to span several grades and have many steps. To enable this clear stepped progression there may be some need to have interim points between the normal incremental points e.g. in recognition of the achievement of some particular milestone. These half incremental steps will be allowed providing that there is prior agreement with the Head of HR and that they are applied equally to all those who meet the criteria and are set out as part of the agreed career grade structure. Progress through the career grade will need to be evidence based and the Head of HR will need to agree to the progression if it is between grades.

Appendix I(C)

54 54

Chief Executive and Director Appraisal Process

The appraisal panel for the Chief Executive will comprise of a sub-committee of the Employment Committee.

This committee will also take a 'grandparent' role to review and comment on the full annual appraisal and objectives for the Directors as set by the Chief Executive.

An indicative timetable and process for the Chief Executive and Directors is set out below:

Process	Dates	Papers Required
Chief Executive Appraisal and Director review	March	
Mid-Year Review – CEO with sub- committee Mid-Year Review - Directors with CEO	By mid September September	 Appraisal documents with agreed objectives and development plan – to be reviewed and up-dated Appraisal documents with agreed objectives and development plan – to be reviewed and up-dated
Chief Executive preparation Documents complete for circulation to sub- committee	January	Previous years appraisal & Mid Year Review Knowledge, Skills and Performance Standards Strategic Direction Competency Framework Appraisal Preparation document Briefing note on appraisal preparation
Chief Executives appraisal with sub committee	February	Appraisal produced from the meeting
Directors appraisals with CEO	February	Directors appraisals then CEO to write up and agreed by Directors
Sub-committee review of Directors appraisals	March	Previous years appraisal & Mid Year Review Knowledge, Skills and Performance Standards Strategic Direction Competency Framework Appraisal completed by Chief Executive & Director

MARKET SUPPLEMENTS FOR PAY

Introduction

The Council will utilise a Market Supplement to ensure that competitive salaries will attract and retain key workers in skill shortage areas without distorting the pay structures for all other employees. A Market Supplement for recruitment or retention purposes will only be used where there are clear business reasons that cannot be better addressed through the total benefits package, the work environment or department skill mix. It is recognised that pay is only one factor contributing to our attractiveness as an employer and other aspects of employment, particularly those relating to development, should be applied rather than using just a Market Supplement.

All jobs are graded using the HAY Job Evaluation system and the defined pay policy of the Council is to pay at Market Median where the market used is the HAY Local Government salary data. This is also checked against local Kent salary surveys to ensure that it is robust for the geographical region. This approach ensures that the employees of Maidstone Borough Council are paid at a fair level in comparison to other workers in similar employment groups.

However there is recognition that in certain professions there are either national or regional skill shortages and Maidstone needs to be responsive to the competition for these skills. In the longer term our aim will be to train employees to move into these specialist areas and to ensure that the specialists' skills are used properly within the organisation. In the short-term Market Supplements may be used.

Identification of the Skill Shortage

Recruitment Campaigns

Where there is no anticipated shortage there will need to be a minimum of two appropriate external recruitment campaigns within a 12 month period to establish that it is not possible to fill a position before it is agreed there is a requirement for a market supplement.

Salary Survey

The salary survey is conducted on an annual basis and gives details of the comparative salaries for defined positions in the south east. This clearly identifies the median salaries and is particularly relevant for local government roles. This will enable the identification of positions which may be vulnerable and where there is more than a 10% salary difference from the median there should be consideration of the need for a market supplement. The existence of this difference alone is unlikely to be sufficient justification and further analysis will be required to identify whether this has had an adverse impact on the Council's ability to recruit and retain.

National Information

Within local government there are certain identified skill shortage areas. These are identified through data collection from the Employers Organisation. In 2016 these skills were listed as:

- 1. Children's social workers
- 2. Planning officers *
- 3. Building control officers *
- Environmental health officers * 4.
- 5. Educational psychologists
- 6. School crossing patrol
- Adult social workers 7.
- Trading standards officers 8.
- 9. Solicitors and lawyers
- Mental Health Social Workers 10.
- category of worker employed by MBC

This national picture is the first indicator of a shortage. Where there is an identified shortage nationally the manager will still be required to demonstrate that this applies to the local area. This proof can be gained through the outcome of a relevant recruitment campaign during the previous 12 month period or through information from agencies about the availability of particular skill sets.

Market Supplement for Recruitment Purposes

The level of supplement will be agreed between the Director and the Head of HR in consultation with the Head of Finance. It will be paid as part of monthly salary and will be pensionable. The supplement will not be subject to the cost of living award and will not be taken into account for any salary related enhancements eg overtime which will be paid at the normal salary rate.

The Market Supplement will be given for a minimum two year period initially. This will be annually reviewed to confirm that the supplement is still necessary and at the appropriate level. Where a reduction in level is the outcome of the review this will not take effect until the minimum two years has expired. Reductions will follow the process set out in section 5.

The payment of a Market Supplement must be within the Director's agreed budget. Approval must be given by the relevant Director and the Head of Human Resources who will ensure that all alternative options have been explored.

Market Supplement for Retention Purposes

Whilst the Market Supplement is principally to enable the Council to be able to compete in a highly competitive market to attract new employees, there may be exceptional cases where a supplement should be considered for existing employees. This may occur in situations where a new recruit is offered a supplement which would then cause equally mobile colleagues to leave and seek a similar salary elsewhere. There may also be occasions where an employee with a specialist skill needs to be retained to ensure business continuity.

The level of supplement will be agreed between the Director and the Head of HR in consultation with the Head of Finance. It will be paid as part of monthly salary and will be pensionable. The supplement will not be subject to the cost of living award and will not be taken into account for any salary related enhancements eg overtime which will be paid at the normal salary rate. The Market Supplement will be given for a minimum two year period initially. This will be annually reviewed to confirm that the supplement is still necessary and at the appropriate level. Where a reduction in level 56 is the outcome of the review this will not take effect until the minimum two years has expired. Reductions will follow the process set out in section 5.

Agreement to the Market Supplement (or appointment above the bottom of the grade) will require the completion of the form at Appendix 1.

Payment of a Retention Supplement must only be considered in exceptional circumstances and particular attention must be paid to the Equal Pay issues.

Removal of the Supplement

The availability of skills varies over time. As professions are identified as skill shortage areas and salaries rise they can attract an increased number of trainees. Where this is the case the Council would not wish to incur unnecessary costs, i.e. paying more for a skill than the median rate if this would be sufficient to attract high quality applicants.

Management Team will review the posts attracting a supplement annually in January. When it is clear that a particular profession or skill area no longer necessitates a market supplement this will be withdrawn over a phased period of 2 years – with the withdrawal of 25% of the supplement every six months until the employee returns to the normal rate for the job. The assessment of the on-going need will relate to the national skills assessment combined with local salary reviews and the response to recruitment campaigns. When a market supplement is to be withdrawn the employee will be notified by the end of January and the phased withdrawal will commence in April of that year. In this way the annual pay award should help to offset any reduction.

Appendix I(E)

Maidstone Borough Council Policy and Procedural Issues Local Government Scheme Regulations Employer Discretions

This paper confirms the pension policy of Maidstone Borough Council as it relates to the exercise of discretions contained in the Local Government Pension Scheme Regulations 2013 and the LGPS (Transitional Provisions, Savings and amendments) Regulations 2014. Last updated June 2014.

The policy statement applies to all members of staff who are eligible to be members of the LGPS, as defined in the regulations i.e. employees with a contract of employment of over 3 month's duration and who are under 75 years of age and are contractually enrolled at the start of employment. Those with contracts of less than 3 months, including casuals, can join but need to elect to do so.

Employees who are members of the pension scheme are only entitled to receive pension benefits if they have 2 years or more service. Under LGPS 2014 Regulation 18, if an employee leaves within 2 years of the start of their employment their contributions can be repaid or transferred to another scheme, unless there is some fraudulent offence or misconduct in connection with the employment

Principles

The Authority will treat any individual retirement case and decisions on its merits.

Decisions relating to retirement will be made taking into account the business case and business implications, the financial implications, employment law consideration, the regulations and the legality of each case. It may also take into account long term savings, affordability, skills and skills retention and impact on service delivery.

The definition of business efficiency shall include, but not be limited to financial savings and/or quality improvements judged on a case by case basis.

Each decision will be made free from discrimination on the grounds of any protected characterising – age, disability, gender reassignment, marriage or civil partnership, pregnancy & maternity, race, religion and belief, sex, sexual orientation or any other personal criteria.

The Authority's decisions relating to retirement and the release of pension benefits will be in line with the current pension regulations. These regulations may be updated from time to time and the Authority will default to the regulations if the policy is not explicit on any current or future regulation.

Decisions relating to the release of deferred benefits to former employees will refer to the relevant pension policies applicable at the time of their employment. In such cases, the decision as to the release of deferred benefits will be on a case by case basis and will take into account the criteria detailed in these principles. Guidance may be sought from the pension administrators as required.

Regulation 9 (1) & (3) - Contributions

Maidstone Borough Council will apply the nationally determined employee contribution rates and bands. These are subject to change and may be varied.

Maidstone Borough Council will pay the rate of contributions determined in the regulations for employees whose pay is reduced through ill health or during authorised unpaid leave, including child related leave.

The calculation of pensionable pay will include basic annual salary plus any other pensionable salary items including – Market Supplement/ Premium, Overtime, Bonus, Honorarium, Salary Supplements. The pensionable pay will be reviewed monthly and based on earnings for that month to identify the appropriate band and contribution percentage

Maidstone Borough Council will notify employees of their individual contribution rates in their payslips or by letter at least annually.

Regulation 16 (2)e and 16 (4)d – Shared Cost Additional Pension Contributions (SCAPC)

It is not Maidstone Borough Council's general policy to operate a SCAPC where a scheme member wishes to purchase extra annual pension (up to the limit defined in the regulations).

Where a scheme member has a period of child related leave or authorised unpaid leave and elects, within 30 days of return to work, to pay a SCAPC to cover the amount of pension 'lost' during the period of absence, in these circumstances Maidstone Borough Council is required to contribute 2/3rds of the cost. If an election is made after the 30 day time limit the full costs will be met by the scheme member.

Employees who have the option to pay contributions in respect of a period of unpaid absence must elect to do so within 30 days of the date of the notice issued to them by the Human Resources Section stating the amount of contributions to be paid. This time limit may be extended by the Head of Human Resources if the employee can demonstrate exceptional circumstances so as to justify an extension of time.

TP Regulations 1(1)(c) of Schedule 2 – whether to allow the rule of 85 to be 'switched on' for members age 55-59.

It is not Maidstone Borough Council's general policy to make use of the discretion to 'switch back on' the 85 year rule protections unless there are clear financial or operational advantages to the council. Each case will be considered on its merits by Head of Human Resources, the Head of Finance and the relevant Director.

Regulation 17 (1) – Shared Cost Additional Voluntary Contributions (SCAVC)

It is not the current policy of the Borough Council to operate a shared cost Additional Voluntary Contribution Scheme for employees. However, this policy will be reviewed from time to time by the Head of Human Resources in conjunction with the Chief Finance Officer, subject to Member's approval.

Regulation 21 (5) – In determining Assumed Pensionable Pay whether a lump sum payment made in the previous 12 months is a 'regular lump sum'.

Maidstone Borough Council will maintain a list which details what Maidstone Borough Council considers being a regular lump sum payment made to our employees to be used in the calculation of the Assumed Pensionable Pay

Regulation 22 (7)(b) &22 (8)(b) - Aggregation of Benefits

Employees who have previous LGPS pension benefits in England and Wales will automatically have these aggregated with their new LGPS employment unless they elect within 12 months of commencing membership of the LGPS in the new employment to retain separate benefits. Maidstone Borough Council has the discretion to extend this period beyond 12 months and each case will be considered on its own merits by the Head of Human Resources, the Head of Finance and the relevant Director.

Regulation 30(6) – Flexible Retirement

It is Maidstone Borough Council's policy to only provide consent for flexible retirement and the immediate payment of benefits where there are clear financial or operational benefits to

the council. Any such consent requires the agreement of the Head of Human Resources and the relevant Director and each case would be considered on its merits.

If consent has been given under Regulation 30 (6) it is not Maidstone Borough Council's general policy to waive any actuarial reduction unless there are exceptional circumstances.

Regulation 30(8) Waiving of Actuarial Reductions

It is not the policy of the Borough Council to give consent to the immediate payment of benefits to employees under this regulation unless there is a demonstrable benefit to the organisation which would take full account of any extra costs to be borne by the Authority. In circumstances where a request is made for an early payment of a deferred benefit this is unlikely to be granted except in the most extreme cases of hardship; circumstances must be exceptional and would not reasonably be expected to prevail i.e. the occurrence of a disaster or accident etc. Financial hardship alone would not normally be deemed sufficient. Any such consent shall be agreed by the Head of Human Resources, Head of Finance and the relevant Director taking account of all the details involved in the case.

Where a scheme member has previously been awarded a preserved benefit, it is not generally the policy of Maidstone Borough Council to give consent under this regulation to the early payment of benefits, however each request will be considered and full account taken of any costs to be borne by the authority. Any consent shall be agreed by the Head of Human Resources, Head of Finance and the relevant Director taking account of all the details involved in the case. It is not the council's general policy to waive any actuarial reduction in these circumstances.

Regulation 31 – Award of Additional Pension

Maidstone Borough Council has the discretion to award additional pension (up to the additional pension limit defined in the regulations) to an active member or within 6 months of leaving the scheme to a scheme member who was dismissed on grounds of redundancy or business efficiency.

Maidstone Borough Council will only exercise this discretion in exceptional circumstances and where there is a proven total benefit to the organisation which includes any costs that might be borne by the authority. Any consent shall be agreed by the Head of Human Resources, Head of Finance and the relevant Director taking account of all the details involved in the case.

Regulation 100 (6) – Aggregation of Benefits

If a scheme member wishes to transfer any pension benefits they have built up in other schemes to the Local Government Pension Scheme, it is the policy of Maidstone Borough Council that the election must be made within 12 months of the Pension Section being notified that the employee has become an active member of the Kent Scheme.

If the 12 month period has elapsed then the member may make a case for any exceptional circumstances to be considered by the Head of Human Resources, the Head of Finance and the relevant Director within Maidstone Borough Council and by the Pension Scheme Administrator, both organisations must agree to the late transfer.

Appendix I(F)

PAY PROTECTION POLICY

Introduction

The Council believes that an integral feature of any successful organisation is its ability to identify the need for change and to manage that change, taking into account management's aspirations as well as the aspirations and well-being of its employees.

Whilst the Council is committed to providing security of employment and to minimising the personal impact of organisational change there will be occasions when it will be necessary to reorganise services and the way in which they are delivered. In these circumstances the provisions of this policy will apply.

Scope

This policy applies to any employee who, as a consequence of organisational change, is required by management to move to a new post or suffers a reduction in basic hours worked within the standard working week. The provisions of this policy do not apply where an employee moves to another position as a result of:

- a) action taken in accordance with the Council's disciplinary or capability procedures
- b) the need for re-deployment on health grounds
- c) unacceptable standards of work performance
- d) a request from the individual or by mutual agreement between the individual and the Council
- e) a voluntary application to another position within the Council
- f) the removal of a Market Supplement following an annual review, any loss would be dealt with in accordance with the Market Supplement Policy

Protection Period

Protection of earnings will be given for a period of 24 months. The first twelve months will be protected at the full earnings of the role held by the employee prior to the change. The second period of 12 months will be at half the rate of the new earnings compared to the earnings of the role held prior to the change. After a period of 24 months the employee will move to the salary and earnings of the new post. The employee will be moved to the salary point of the pay scale for the grade of the new post that is closest to the salary of the previous post. In most cases this is likely to be the highest incremental point of the relevant grade.

In exceptional circumstances, and where there may be a cost advantage to the organisation (e.g. where redundancy costs would be very high) there may be agreement with the Chief Executive, the Head of Finance and Head of Human Resources to extend this period to a maximum of five years.

Calculation of Protection

Earnings protection will be calculated as an average of the earnings in the four months preceding the organisational change. This will include basic salary, essential car user allowance, lease car cash allowance, stand-by payments and an average of overtime and out of hour's payments.

Earnings in the new post will be off-set against protected earnings and if for any particular pay period the earnings in the new post exceed the protected earnings then the higher earnings will be paid for that pay period.

Where the period of protection spans the annual pay award the protected pay will be reduced by an amount equivalent to any increase in pay in the new substantive post.

Conditions of Protection

Protection of earnings is conditional upon the employee undertaking any shift work, standby or other duties which may be required in the new post. Where there are increased earnings as a result of these additional duties this will result in an equivalent decrease in pay protection. In circumstance where the employee is required to drive and the post is designated as an Essential Car User or the level of mileage is such that the employee qualifies for the Essential Car User Allowance this will be paid but the level of pay protection will be reduced by the equivalent amount.

Protection of earnings is also conditional upon the employee accepting any subsequent offer of a suitable alternative post which attracts a salary in excess of that of the new post.

Overtime will be paid at the new rate (i.e. the real rate attached to the post) not at the protected rate.

Pension Implication

It has been the Borough Council's policy to issue a certificate of protection of pension benefits to protect employees who suffer detriment by being required to take a cut in pay or who are prevented from having future pay increases by having their pay frozen. Any certificates issued may continue to apply to pension forecasts whilst they are still valid. Following the pension changes on 1 April 2008 there were no further certificates of protection issued but up to 31 March 2014 there are options for pension calculation to be based over a longer time period, affected employees should contact the pension administrator.

Terms and Conditions other than Pay

Annual Leave entitlements and length of notice period required from the employee will not be protected and those applicable to the new post will be effective from the date of transfer.

Appendix I(G)

ELECTORAL REGISTRATION OFFICERS AND STAFF (Kent AEROS) – SCALE OF FEES

Proposed scale of fees for District/Borough and Parish Council elections and Neighbourhood Referendum held on or after 1st April 2021

- 1. The scale of fees are uplifted annually, by using the NJC award pay award for local government and approved by the Kent Chief Executives Group.
- 2. Kent County Council's scale of fees uses a calculation based upon per 1000 electorate. Kent AEROS' scale uses a calculation of per 500 electorate because of small parishes.
- 3. In order to ensure consistency the Kent AERO's scale reflects the KCC 2021 Scale and is usually in line with the NJC increase
- 4. The Kent AEROS' scale has been uplifted by 2% in line with KCC Scale of Fees as the NJC awards are yet to be agreed.

	Item	Current	Proposed
	item	2020	2021
		2020 £	2021 £
	Ct-	_	£
		tionery and Equipment	
1.	Printing and publishing all notices, forms and other documents,		
	providing stationery and		
	sundries, and other miscellaneous		
	expenditure		
	including postage,		
	telephone calls and		
_	faxes		
2.	Stationery and		
	equipment at each		
	polling		
	station, including	Reasonable and	Reasonable and
	depreciation	appropriate cost	appropriate cost
3.	Hire of any building or		
	room for the purpose of		
	the election and the		
	expenses attending the		
	use of any building or		
	room, including		
	temporary polling		
	stations if necessary		
4.	Fitting-up polling		
	stations including the	62	
	provision, transport	63	

		[APPENDIX 1
	and erection of voting		
	compartments, the hire		
	of necessary furniture		
	(where this is not		
	otherwise available)		
	and the		
	return to store		
	afterwards		
5.	Ballot Papers –		
	provision and printing		
6.	Register of Electors -		
	purchase		
7.	Printing or production		
	of official poll cards and		
	postal vote packs		
8.	Delivery of official poll	Second class postage	Second class postage
	cards by hand	rate	rate
		Travelling expenses	·
9.	Travelling expenses to	48p per mile	49p per mile
	DRO's staff to make		
	arrangements for the		
	poll or otherwise in		
	connection with the		
	conduct of the election		
10.		15.32	15.63
	travelling expenses		
11.	Poll Clerk travelling	8.90	9.08
	expenses		
12.	Travelling expenses for	8.90	9.08
	staff in connection with		
	the counting of votes,		
	at the discretion of the		
	DRO		
		Polling Station Staff	
13.		223.35	227.82
	at each Polling Station		
	-		
	single election		
14.	For each PO at a	274.37	279.86
	Polling Station –		
	combined election or		
	difficult station due to		
	local circumstances (at		
	the discretion of the		
	Returning Officer (RO))		
15.		(additional)	(additional)
	supervisor at a Polling	10.82	11.04
	Place where there is		
	more than one Polling		
	Station		
16.		223.35	227.82
	(SO) – for every 10	64	
	, , , , = -	1	1

			APPLINDIA I
	polling station		
17	overseen	120 52	140.01
17.	For each Poll Clerk (PC)	139.52	142.31
	at a Polling Station – single election (see		
	Notes)		
18.	For each Poll Clerk at a	165.91	169.23
10.	Polling Station – joint	105.71	107.25
	election or difficult		
	station due to local		
	circumstances (at the		
	discretion of the		
	Returning Officer (RO)		
19.		191.47	195.30
	session provided by the		
	DRO		
	for Presiding Officers,		
	Poll Clerks or count		
	staff		
20.	8	49.58	50.57
	Officer and Poll Clerk		
04	attending training	E 0/	E 17
21.		5.36	5.47
	polling station to have available a mobile		
	phone on polling day		
	priorie on politing duy		
22.	For the employment of	78.13	79.69
	persons in connection	(per 500)	
	with the counting of		
	the votes, clerical and		
	other assistance		
	required by the RO –		
	for each		
	500 electors or part in a contested election		
23.		76.58	78.11
20.	persons in connection	70.50	/0.11
	with the issue and		
	opening of postal ballot		
	papers – for each 100		
	postal voters or part		
24.		4.50	4.59
	votes – for each 500		
	electors or part		
25.	Payment to the		
1	r dynnenit to the		
	District/Borough for		
	District/Borough for the use of Council staff		
	District/Borough for the use of Council staff to support the RO in		
	District/Borough for the use of Council staff to support the RO in the conduct of		
(a)	District/Borough for the use of Council staff to support the RO in	65 60.52	61.73

			APPENDIX 1
	(i.e. without District/Borough) for each 500 electors (or	(per 500)	(per 500)
	part)		
(b)	Contested joint	30.26	30.87
	election (i.e. with District/Borough) – for each 500 (or part)	(per 500)	(per 500)
26.	· · · · · · · · · · · · · · · · · · ·	33.82	34.50
201	election – payment to DRO for the management and		
	conduct of the election -		
	for each 500 electors or part		
27.	-	46.70	47.63
	election – payment to DRO for		
	the management and		
	conduct of the election		
	- fan ar de 500 als stans		
	for each 500 electors or part		
28.	For each Counter	16.07	16.39
20.	attending training	10.07	10.07
29.	For each Count	32.15	32.79
	Supervisor and Count		
	General		
	Assistant attending		
30.	training Reasonable	Maximum £5.25 per	Maximum £5.36 per
50.	refreshments for staff	head	head
	involved in	nedd	neuu
	the verification and		
	count		
31.	Payment to	16.69	17.02
	District/Borough	(per 500)	(per 500)
	Council for the use		()/
	of Council staff		
	at an uncontested		
	election – for each		
00	500 electors or part		
32.	RO fee for the conduct of elections as follows:		
(a)	Uncontested	57.92	59.08
	District/Borough	51.12	57.00
	election - single fee		
(b)	Uncontested Parish	19.85	20.25
	election – single fee	00:	
33.	For clerical and other	6@ 1.25	21.68

		, <u>_</u> ,
	ssistance required	
by	y the Returning	
0	Officer at an	
u	ncontested election -	
fc	or each 500 electors	
(o	or part)	

Notes

- 1. The fees are calculated on the number of local government electors on the register of electors and entitled to vote at the last day for publication of the notice of election.
- 2. At parish polls the fees relating to polling staff **may** be pro rata.
- 3. **Items 10, 11 and 12** variable mileage rates may be applied where fixed travel is considered appropriate.
- 4. **Item 24 –** in special circumstances, the RO may recover actual costs
- 5. **Item 31** the payment referred to applies (in the case of a parish election) to each ward of the parish.

Appendix I(H) Details of remuneration and job title of certain senior employees whose basic salary is between £50,000 and £150,000.

Position	Department	Remuneration	No of staff	Budget	Other services/responsibilities
Chief Executive	Chief Executive	£150,000 - £154,999	541	£21,421,030	Returning Officer responsible for all elections & Head of Paid Service
Director of Finance and Business Improvement	Finance and Business Improvement	£105,000 - £109,999	107	£9,867,020	Section 151 Officer
Director of Regeneration and Place	Regeneration and Place	£105,000 - £109,999	286	£8,824,100	
Head of Housing and Community Services	Housing and Community Services	£80,000 - £84,999	78	£3,104,665	
Head of Planning and Development	Planning and Development	£80,000 - £84,999	46	£1,225,530	
Head of Policy, Communications and Governance	Policy, Communications and Governance	£80,000 - £84,999	65	£2,854,900	Data Protection Officer
Head of Transformation & Property	Transformation & Property	£75,000 - £79,999	25	£398,670	
Heagof Mid Kent HR	Mid Kent HR	£70,000 - £74,999	16	£539,290	Head of shared service with Swale Borough Council
Head of Mid Kent ICT	Mid Kent ICT	£70,000 - £74,999	32	£1,240,940	Head of shared service with Swale and Tunbridge Wells Borough Councils.
Head of Regeneration and Economic Development	Regeneration and Economic Development	£65,000 - £69,999	37	£935,530	
Building Control Manager	Building Control	£65,000 - £69,999	6	£57,980	
Development Manager	Development Management	£60,000 - £64,999	21	£385,490	
Parking Services Manager	Parking Services	£60,000 - £64,999	15	-£2,245,300	Manager within shared service with Swale Borough Council
Head of Environment and Public Realm	Environment and Public Realm	£55,000 - £59,999	105	£5,255,495	
Housing & Inclusion Manager	Housing and Inclusion	£55,000 - £59,999	52	£1,473,275	
IT Programme Manager	Mid Kent ICT	£55,000 - £59,999	2	£0	Manager within shared service with Swale and Tunbridge Wells Borough Councils.
Major Projects Team Leader	Major Projects	£55,000 - £59,999	8	-£556,340	
Corporate Insight, Communities & Governance Manager	Corporate Insight, Communities & Governance	£55,000 - £59,999	16	£468,600	
Strategic Planning Manager	Strategic Planning	£55,000 - £59,999	7	£915,620	

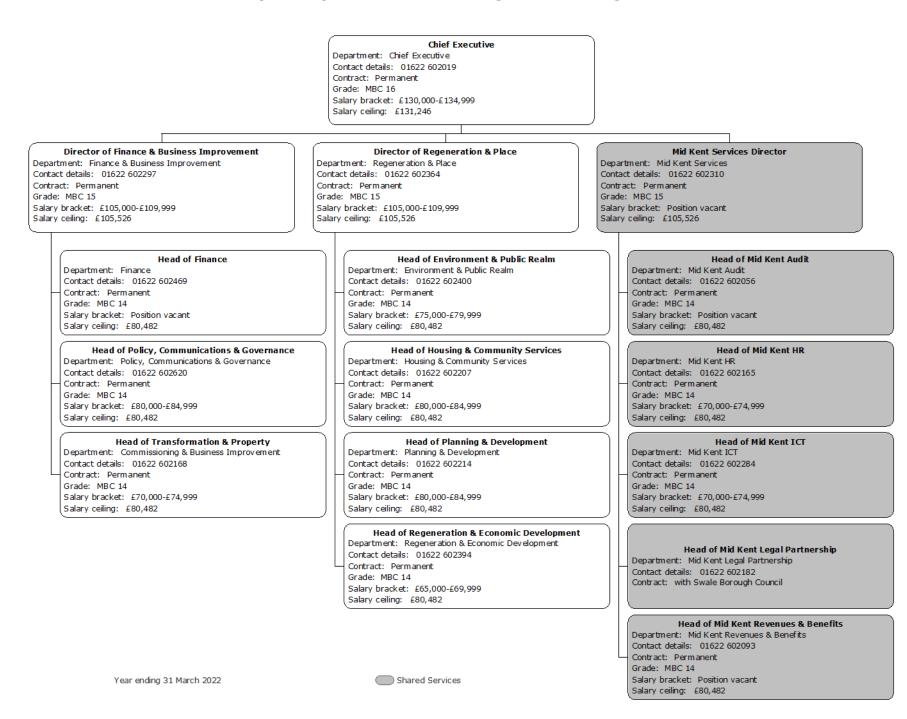
APPENDIX 1

Economic Development & Regeneration Manager	Economic Development & Regeneration	£50,000 - £54,999	10	£226,880	
Museums Director	Museum	£50,000 - £54,999	20	£542,330	,
Transformation & Digital Services Manager	Transformation	£50,000 - £54,999	8	£351,030	

Number of employees whose remuneration in 2021/22 is at least £50,000 in brackets of £5,000

Remuneration band	Number of employees in band
£50,000 - £54,999	6
£55,000 - £59,999	7
£60,000 - £64,999	2
£65,000 - £69,999	2
£70,000 - £74,999	2
£75,000 - £79,999	1
£80,000 - £84,999	3
£85,000 - £89,999	0
£90,000 - £94,999	0
£95,000 - £99,999	0
£100,000 - £104,999	0
£105,000 - £109,999	2
£110,000 - £114,999	0
£115,000 - £119,999	0
£120,000 - £124,999	0
£125,000 - £129,999	0
£130,000 - £134,999	0
£135,000 -£139,999	0
£140,000 - £144,999	0
£145,000 - £149,999	0
£150,000 - £154,999	1
Total	26

Data transparency: Maidstone Borough Council organisation chart



Agenda Item 17

MAIDSTONE BOROUGH COUNCIL

REPORT OF POLICY & RESOURCES COMMITTEE HELD ON 9th FEBRUARY 2022

MEDIUM TERM FINANCIAL STRATEGY AND BUDGET PROPOSALS 2022/23

Issue for Decision

To consider the proposed Revenue and Capital Estimates for 2022/23, including service savings and growth, in accordance with the agreed budget strategy and in the context of the Medium-Term Financial Strategy and the Strategic Revenue Projection.

To calculate and approve the Council Tax requirement for 2022/23.

To adopt the Treasury Management, Investment and Capital Strategies for 2022/23.

Recommendations Made

- 1. That the revised Revenue Estimates for 2021/22 as set out in Appendix A be agreed.
- 2. That the first £1 million of 2022/23 New Homes Bonus be allocated for strategic policy and planmaking, with the balance transferred to a Housing Investment Fund, to be used to subsidise the Council's Affordable Housing Programme.
- 3. That the Strategic Revenue Projection as set out in Appendix A be endorsed as the basis for future financial planning.
- 4. That the proposed Council Tax of £276.30 at Band D for 2022/23 be agreed.
- 5. That the Revenue Estimates for 2022/23 set out in Appendix A be agreed.
- 6. That the Statement of Earmarked Reserves and General Fund Balances as set out in Appendix A be agreed.
- 7. That the funding of the Capital Programme as set out in Appendix A be agreed.
- 8. That the Capital Programme as set out in Appendix A be agreed.
- 9. That the Treasury Management, Investment and Capital Strategies as set out in Appendix A be agreed.
- 10. That the Medium Term Financial Strategy as set out in Appendix A be agreed.

- 11. That it be noted that the Council's Council Tax base for the year 2022/23 has been calculated as 65,896.22 in accordance with Regulation 3 of the Local Authorities (Calculation of Council Tax Base) regulations 1992.
- 12. That it be noted that in accordance with Government guidance the yield from business rates has been calculated as \pounds 51,455,907.
- 13. That it be noted that the individual parish area tax bases set out in Appendix B are calculated in accordance with regulation 6 of the Regulations and are the amounts of the Council Tax Base for the year for dwellings in those parts of the Council's area to which a special item relates.
- 14. That the Council Tax requirement for the Council's own purposes for 2022/23 (excluding Parish precepts) is £18,207,126.
- 15. That the following amounts now be calculated by the Council for the year 2022/23 in accordance with Section 32-36 of the Local Government Finance Act 1992 as amended by the Localism Act 2011:
 - a) £76,752,996 being the aggregate of the amounts which the Council estimates for the items set out in Section 32(2) of the Act taking into account all precepts issued to it by Parish Councils.
 - b) £56,104,497 being the aggregate of the amounts which the Council estimates for the items set out in Section 32(3) of the Act.
 - c) £20,648,499 being the amount by which the aggregate at 15(a) above exceeds the aggregate at 15(b) above, calculated by the Council in accordance with Section 32(4) of the Act as its Council Tax requirement for the year. (Item R in the formula in Section 32(4) of the Act).
 - d) £313.35 being the amount at 15(c) above (Item R), all divided by the figure stated at 11 above (Item T in the formula in section 33(1) of the Act), calculated by the Council, in accordance with Section 33 of the Act, as the basic amount of its Council Tax for the year (including parish precepts).
 - e) £2,441,373 being the aggregate amount of all special items (Parish precepts) referred to in Section 34(1) of the Act (as per the attached Appendix B).
 - f) £276.30 being the amount at 15(d) above less the result given by dividing the amount at 15(e) above by the tax base given in 11 above, calculated by the Council, in accordance with Section 34(2) of the Act, as the basic amount of its Council Tax for the year for dwellings in those parts of its area to which no Parish precept relates.

16. That it be noted that for the year 2022/23 Kent County Council, the Kent Police & Crime Commissioner and the Kent & Medway Fire & Rescue Authority have stated the following amounts in precepts issued to the Council, in accordance with Section 40 of the Local Government Finance Act 1992, for each of the categories of dwellings shown below:-

Valuation Bands	<u>KCC</u> <u>PRECEPT</u> <u>£</u>	<u>KCC</u> ADULT SOCIAL <u>CARE</u> <u>£</u>	<u>КРСС</u> <u>£</u>	KMFRA £
А	858.66	115.50	152.10	54.90
В	1001.77	134.75	177.45	64.05
С	1144.88	154.00	202.80	73.20
D	1287.99	173.25	228.15	82.35
E	1574.21	211.75	278.85	100.65
F	1860.43	250.25	329.55	118.95
G	2146.65	288.75	380.25	137.25
Н	2575.98	346.50	456.30	164.70

17. That, having calculated the aggregate in each case of the amounts at 15 (d), and 16 above, the Council, in accordance with Section 30 (2) of the Local Government Finance Act 1992, hereby sets out in Appendix C, the amounts of Council Tax for the year 2022/23 for each of the categories of dwellings shown.

Reasons for Recommendation

At its meeting on 24th November 2021, Policy and Resources Committee considered an updated Medium Term Financial Strategy (MTFS) for the next five years. The MTFS sets out in financial terms how the Strategic Plan will be delivered, given the resources available, and reflects new priority initiatives including a Town Centre Strategy and the commitment to invest in 1,000 new affordable homes. Various potential scenarios were presented in the MTFS, representing (a) favourable, (b) neutral and (c) adverse sets of circumstances. Projections were prepared for each of the scenarios and budget proposals sought to address the requirements of the MTFS. A further scenario was also considered to incorporate the risk of inflation remaining at around 5%. Budget proposals have been considered by Service Committees and the Policy and Resources Committee for their respective areas. Policy and Resources Committee also considered the capital programme at its meeting on 19th January 2022. Once each Committee had considered the budget proposals, the Policy and Resources Committee considered the Budget as a whole, assuming the 'neutral' scenario and including an additional 2% contingency for inflation, at its meeting on 9th February 2022 and recommended it to Council for adoption.

The recommendations contained in this report allow the Council to set the budget, including the Council Tax rate, for 2022/23 according to the specific provisions contained within the Local Government Finance Act 1992.

Alternatives Considered and Why Not Recommended

The Council could choose not to pass a budget. However, this would be contrary to the Local Government Act 2003.

The Council could choose to amend the budget. Any amendments would be additional to the recommendations already made by the service committees, as well as the recommendation made by the Policy and Resources Committee. It is important that the Council has a balanced budget after taking account of any amendments. The Director of Finance and Business Improvement (section 151 Officer) must provide confirmation to Council that "the budget calculations are based upon robust estimates and that the level of reserves is sufficient for the purposes of the budget exercise". Care must be taken in amending the budget so that the Director of Finance and Business Improvement is able to make the necessary confirmation.

Guidance from the Monitoring Officer

The Council has a statutory obligation under the Local Government Finance Act 1992 to set a balanced budget by 11, March each year. In compliance with the principles of administrative law, members are required to take into account relevant considerations and disregard irrelevant ones. Any decision made must be one that only a reasonable authority, properly directing itself could have reached.

Members must act prudently taking into account the professional advice of officers, in particular the statutory obligations placed upon the Director of Finance and Business Improvement, the S151 officer. Members can make alternative proposals in achieving a balanced budget but need to demonstrate they have acted reasonably if they disregarded clearly expressed professional advice. Members are required to have regard to the guidance of the S151 officer on the robustness of budget estimates and adequacy of reserves. The wider duties placed on the Council relating to its financial affairs must be taken into account. This includes the distinction between revenue and capital expenditure specified within the Local Government and Housing Act 1989.

Prudential borrowing limits must be set by the Council having regard to the Chartered Institute of Public Finance and Accountancy (CIPFA) Prudential Code. The Code sets a framework for self-regulation of capital spending, enabling Councils to invest in capital projects without any limit, so long as they are affordable, prudent and sustainable taking into account prudential indicators which must be monitored.

Under the Local Government Finance Act 1992, section 106 it is a criminal offence for a member with arrears of Council Tax which have been outstanding for two months or more to attend any meeting of the Council or one of its committees at which a decision affecting the budget is to be made. To avoid criminal liability, any such members must make a declaration at the outset of

the meeting that he or she is in arrears and will not be voting on the decision for that reason. The member concerned must then abstain from voting.

The Local Government Finance Act 1988, Section 114 (3) provides that the chief finance officer of a Council (the S151 Officer) shall make a report to Council under this section if it appears to him that the expenditure of the authority incurred (including expenditure it proposes to incur) in a financial year is likely to exceed the resources (including sums borrowed) available to it to meet that expenditure. It means that no new expenditure is permitted, with the exception of that funding statutory services. Existing commitments and contracts will continue to be honoured. Full Council must consider the implications within a period of 21 days from the issue of a Section 114 notice.

Having set a budget for the new municipal year, the Council is under a duty to monitor that budget during the year and to take remedial action if at any time it appears likely that expenditure will exceed available resources.

Background Documents

- Appendix A: Budget Book
- Appendix B: Schedule of Council Tax Base and Additional Council Tax in Parts of the Area with Parish Precepts
- Appendix C: Schedule of Council Tax levels for all Bands and all Parts of the area.

APPENDIX A

MAIDSTONE BOROUGH COUNCIL

REVENUE AND CAPITAL ESTIMATES

2022/23

INDEX

- 1. STATEMENT OF ROBUSTNESS OF ESTIMATES AND ADEQUACY OF RESERVES
- 2. STRATEGIC REVENUE PROJECTION
- 3. STATEMENT OF COUNCIL TAX REQUIREMENT
- 4. REVENUE ESTIMATES:
 - COMMITTEE SUMMARY
 - DETAIL BY COMMITTEE
 - PRIORITY SUMMARY
 - DETAIL BY PRIORITY
- 5. STATEMENT OF GENERAL FUND BALANCES AND EARMARKED RESERVES
- 6. ESTIMATED CAPITAL PROGRAMME RESOURCES
- 7. FIVE YEAR CAPITAL PROGRAMME
- 8. MEDIUM TERM FINANCIAL STRATEGY
- 9. TREASURY MANAGEMENT STRATEGY
- 10. INVESTMENT STRATEGY
- 11. CAPITAL STRATEGY

STATEMENT OF ROBUSTNESS OF ESTIMATES AND ADEQUACY OF RESERVES

1. **INTRODUCTION**

- 1.1 Section 25 of the Local Government Act 2003 requires that a local authority's Chief Finance Officer must report on:
 - the robustness of the estimates made for the purposes of the budget calculations; and
 - the adequacy of the proposed financial reserves.
- 1.2 The authority must have regard to this report when making decisions about the calculations in connection with which it is made, these decisions being to set a budget and to agree the level of Council Tax.
- 1.3 The following statement seeks to fulfil this requirement in respect of the 2022/23 budget setting process for Maidstone Borough Council. I acknowledge my responsibility for ensuring the robustness of the estimates and the adequacy of the reserves as part of the process.

2. ROBUSTNESS OF ESTIMATES

Background

- 2.1 The budget contains estimates of future income and expenditure, which like any future events are subject to risk and uncertainty. The external environment at present is particularly challenging because of uncertainty about the pace of recovery from Covid-19 and the risk of continuing high levels of inflation.
- 2.2 The financial framework within which the Council operates is set by central government. Whilst the government has announced for 2022/23 the Council Tax referendum limit and the share of business rates to be retained locally, the position for future years is unclear, which makes longer term forecasting difficult.
- 2.3 The budget reflects careful consideration and prudent judgements about the risks posed by these elements of uncertainty, drawing on the lessons of previous years and seeking to take into account all relevant factors.
- 2.4 The Council's exposure to risk is mitigated by a strong financial position, with adequate but not excessive levels of reserves, and a track record of effective financial management.
- 2.5 The context for the budget setting process is described more fully in the Council's Medium Term Financial Strategy (MTFS), which is included as section 8 of this Appendix. The MTFS covers both revenue and capital budgets and underpins the budget setting process over the coming five year period. It sets out in financial terms how the Council will deliver its Strategic Plan given the resources available.

Budget preparation

- 2.6 A structured approach has been taken to preparing the budget estimates. They are the outcome of an exhaustive process, which commenced with Members agreeing underlying assumptions and a plan for developing a Medium Term Financial Strategy at the meeting of Policy and Resources Committee on 20 July 2021. Given the high degree of uncertainty about the medium term financial position, various potential scenarios, representing favourable, neutral and adverse sets of circumstances have been tested. The current budget proposals are based on a neutral scenario, but additional resources have been set aside to address the potential impact of inflation running above the government's target of 2%.
- 2.7 There has been a thorough assessment of future spending pressures. In drawing up Strategic Revenue Projections, careful estimates have been made of the way in which income and expenditure are likely to change and the potential sources of new pressures. In 2020/21, Covid-19 had a major impact on the Council's finances. Income has recovered in 2021/22 but has not reached pre-Covid levels in all areas, so a careful judgement has had to be made about the extent to which there will be a continuing recovery in 2022/23.
- 2.8 Where possible, future financial projections have been validated against current performance as reported through the Council's regular quarterly budget monitoring. The budget estimates have been reviewed in the light of the latest budget monitoring information. Where appropriate, allowance has been included in respect of additional expenditure and shortfalls in income where these are likely to continue into 2022/23.

Factors considered in drawing up MTFS and setting budget

2.9 The table below sets out the specific factors that have been taken into account in the process of drawing up the MTFS and setting the 2022/23 budget.

The Council's	The estimates are intended to support the priorities within
corporate	the Council's Strategic Plan and to maintain service
objectives and	delivery. The MTFS addresses emerging new priorities
key priorities	within the framework of the Strategic Plan.
Consultation	The results of the 2021 Residents' Budget Survey have
with the	beentaken into account when developing the budget
community	proposals.
Consultation with Service Committees	The Policy & Resources Committee has consulted each of the Service Committees on the budget proposals and their responses were considered at its meeting on 9 February 2022.

The level of funding likely from Central Government towards the costs of local services Retained	The Council no longer receives Revenue Support Grant. It received additional funding in 2021/22 to assist with the recovery from Covid-19 but no further one-off funding of this nature has been assumed in the budget.
element of business rates	has been retained by the Council. The amount of business rates income due to the Council under existing arrangements has been projected using prudent assumptions and has been reflected in the Strategic Revenue Projections. Additional income is anticipated as a result of the Council's participation in the Kent Business Rates Pool and is earmarked as a separate exercise from the main budget setting process.
Council Tax Base	The recommended council tax base for 2022/23 is 65,896.22, a 3.7% increase in the tax base over the 2021/22 figure.
Level of Council Tax	The level of Council Tax is an important determinant of the Council's financial resilience. A low Council Tax base and/or a low level of Council Tax have been demonstrated from analysis of local authority accounts to signal lack of resilience. It is therefore appropriate for the Council to maximise Council Tax income within the constraints imposed by the government's referendum limits. The recommended £5.40 increase in Band D Council Tax does this.
The Council's Capital Programme	The Council's capital programme is based on the principles of prioritisation, affordability and deliverability. The Council has adopted a Medium Term Financial Strategy for capital which sets out the planning process and priorities for capital. The revenue costs of the capital programme are reflected in the Strategic Revenue Projections.
The Prudential Code and its impact on Capital Planning	The Council uses a number of sources for the financing of its capital expenditure. The main source in recent years has been New Homes Bonus but external borrowing was employed for the first time in 2019/20 and will be the principal source of funding in future years. Borrowing will be undertaken in line with the requirements of the Prudential Code, which aims to ensure, within a clear framework, that the capital expenditure plans of the authority are affordable, prudent and sustainable. These principles are set out in the Medium Term Financial Strategy statement for capital with specific details contained in the Council's Treasury Management Strategy.

Availability of funding for capital programme	It is assumed that funding will continue to be available for the capital programme. Historically the main source of funding for local authorities has been the Public Works Loan Board. Other sources of borrowing will also be explored in order to mitigate the risk of future increases in interest rates.
Interest Rates	Interest costs and returns have been assumed based on the advice of the Council's treasury management advisors as set out in the Treasury Management Strategy. Where prudential borrowing is undertaken, interest costs are fixed at the start of the loan term.
Financial resilience	Maidstone Borough Council is in a strong financial position and holds adequate reserves, as is evidenced by its score in CIPFA's latest Financial Resilience Index, which gives the Council an average position of 7 amongst a comparator group of 16 (ie just above the mid-point for its peer group).
Adequacy of Balances	At the start of 2022/23 it is anticipated that the uncommitted general fund balance will be £9.2 million. This is equivalent to 40% of net income.
Earmarked Reserves	The Council maintains a series of Earmarked Reserves to manage the resources set aside for specific activities. At the start of 2022/23 these reserves are projected to be $\pounds 6.8$ million. Details are set out in Section 5 of the Budget Book.
Pay and Price Inflation	The MTFS takes account of the impact of inflation on service expenditure, based on current predictions of the future level of inflation. Included within service budgets is suitable provision for these increases. Additionally there is a corporate contingency of £800,000, approximately equivalent to 2% of gross expenditure, to address the risk of higher inflation than assumed in the base case projections.
Fees and Charges	The Council's strategy is to maximise income, subject to market conditions, opportunities, comparable charges elsewhere and the impact of charges on the delivery of key objectives. The Council has approved a policy on the use of fees and charges and service managers have regard to that policy when proposing changes to fees and charges. Increased levels of fees and charges are incorporated in the 2022/23 budget where these have been proposed and subsequently agreed by Members.

Growth Pressures	The Budget for 2022/23 and the projections within the MTFS for the revenue budget reflect an estimate of potential additional expenditure and shortfalls in income to the extent that the Council is aware of these at the present time. New pressures are anticipated to emerge over the period and in consequence, the strategy will be updated at least annually. There is an expectation that expenditure on expanding and improving services should be accommodated by direct charges to service users or reductions elsewhere within the Council's budget from efficiencies and low priority services through a prioritisation process.
Achieving budget savings	The MTFS depends on the delivery of budgeted savings. The Council has a good track record of delivering planned savings and regular budget monitoring ensures that prompt action is taken where savings are delayed. The deliverability of future savings is assessed as part of the budget preparation process.
Financial Management	The Council's financial information, management and reporting arrangements are sound. Officers and members are fully engaged in the budget setting process. Financial performance is reported promptly to officers and members. Where variances arise, prompt action is taken to address them
	The Council's external auditor has found the Council's budgetary control procedures to be sound and is satisfied with the overall internal financial control arrangements, the Council's arrangements for ensuring the legality of transactions and expects to give an unqualified opinion on the 2020/21 Accounts. It is anticipated that a similar position will be reported for future years.
Insurance Arrangements and Business Continuity	Risks identified via the preparation of Service Risk Registers have wherever possible been mitigated to an acceptable level. Any remaining risks have been transferred to an external insurance provider where possible. In addition, specific arrangements are in place to ensure the continuity of business in the event of both major and minor disruptions to services. As insurance premiums are reactive to the external perception of the risks faced by local authorities and to market pressures, both risks and excess levels are kept under constant review. The Council has a well-established Business Continuity Plan for key services.

Corporate	The Council has adopted a local Code of Corporate
Governance	Governance based upon the requirements of the
and Risk	CIPFA/SOLACE Corporate Governance framework. This
Management	incorporates risk management and the Council has a risk management strategy involving the preparation of risk registers at a Corporate level and for each Service area. The Council has had an established and effective Audit
	Committee since 2007.

3. Adequacy of Reserves

- 3.1 The Council maintains reserves as a financial safety net to allow for unforeseen circumstances. There is no statutory definition of a minimum level of reserves. Rather, it is accepted that minimum prudent level of reserves that the Council should maintain is a matter of judgement.
- 3.2 The Council has agreed a target for the minimum General Fund balance of £4 million, which is equivalent to approximately 10% of the Council's gross income or 20% of its net income.
- 3.3 The corporate risks faced by the Council, which might give rise to a call on reserves, include the following:
 - Contraction in retail sector
 - Financial uncertainty
 - Construction costs / insolvency
 - Environmental damage
 - Housing pressures increasing
 - Major unforeseen emergency
 - ICT security failure
 - Not fulfilling residential property responsibilities
 - Major contractor failure
 - Governance changes
 - Covid-19: Restrictions to Council operations
 - Ability to access / leverage new funding
 - Reduced effectiveness of relationships with strategic partners
 - Resilience of the voluntary and community sector
 - Covid-19: Community & business recovery

These risks are kept under regular review and mitigations developed as appropriate.

- 3.4 Specific financial risks facing the Council include the following:
 - Financial impact from resurgence of Covid-19 virus
 - Inflation rate is higher than the 2% government target
 - Fees and Charges fail to deliver sufficient income
 - Collection targets for Council Tax and Business Rates are missed
 - Other income fails to achieve budget
 - Adverse impact from changes in local government funding
 - Capital programme cannot be funded
 - Business Rates pool fails to generate sufficient growth
 - Financial impact from IT security failure
 - Planned savings are not delivered

- Constraints on council tax increases
- Failure to contain expenditure within agreed budgets
- Litigation costs exceed budgeted provisions
- Increased complexity of government regulation
- Shared services fail to meet budget
- Council holds insufficient balances

These risks are likewise kept under regular review and mitigating actions taken. The financial risks, and an up to date evaluation of each, are reported to each meeting of the Audit, Governance and Standards Committee.

- 3.5 The Council's risk management strategy and policies seek to identify risks such as those outlined above and to promote appropriate mitigations. Nevertheless, there will remain a degree of residual risk, and it is for this reason that it is appropriate to hold reserves.
- 3.6 The uncommitted General Fund balance as at 31 March 2022 is projected to be $\pounds 9.2$ million. Other earmarked balances are expected to total $\pounds 6.8$ million. A balanced budget position is projected for the the coming year (2022/23). In this way, the uncommitted General Fund balance can be maintained at $\pounds 9.2$ million in 2022/23.
- 3.7 The Council has a good track record of managing within budget. In any case, the Council has sufficient revenue reserves to ensure that the level of uncommitted General Fund balances will remain well above the minimum of £4 million at all times. The level of reserves will remain under regular review and is reported to Members as part of the quarterly budget monitoring process.
- 3.8 Taking into account the risks that the Council faces, and the overall scale and scope of the Council's activities, I therefore consider the level of reserves to be adequate but not excessive.

4. Conclusion

4.1 I am of the opinion that the approach taken in developing the 2022/23 budget meets the requirements contained in the Local Government Act 2003 to ensure the robustness of the estimates and the adequacy of reserves.

Mark Green Director of Finance and Business Improvement Date: 23 February 2022

REVENUE ESTIMATE 2022/23 to 2026/27 STRATEGIC REVENUE PROJECTION - NEUTRAL SCENARIO 2% COUNCIL TAX INCREASE

2021/22 £000		2022/23 £000	2023/24 £000	2024/25 £000	2025/26 £000	2026/27 £000
17,216	COUNCIL TAX	18,207	18,848	19,511	20,198	20,909
3,430	RETAINED BUSINESS RATES SERVICES GRANT LOWER TIER SERVICES GRANT	3,593 225 149	3,599	3,671	3,744	3,819
620	BUSINESS RATES GROWTH	1,692	1,200	1,400	1,600	1,800
-114 -13,243 11,786	COLLECTION FUND ADJUSTMENT (COUNCIL TAX) COLLECTION FUND ADJUSTMENT (BUSINESS RATES) SECTION 31 GRANT	319 -952	-164 -585			
19,695	PROJECTED NET BUDGET	23,232	22,897	24,582	25,542	26,528
21,924	OTHER INCOME	21,335	21,732	22,370	22,953	23,990
-3,186 84	FORECAST CHANGE IN INCOME SALES FEES & CHARGES COMPENSATION	398	637	583	1,037	2,030
38,517	TOTAL RESOURCES AVAILABLE	44,964	45,267	47,535	49,533	52,548
42,996	CURRENT SPEND	41,888	44,913	46,051	48,354	51,623
850	INFLATION & CONTRACT INCREASES PAY, NI & INFLATION INCREASES	1,287	1,186	1,205	1,244	1,285
850		1,207	1,100	1,205	1,244	1,205
40	EXTERNAL BUDGET PRESSURES PENSION DEFICIT FUNDING	40	150	150	150	150
-10	LOCAL PRIORITIES ADDITIONAL GROWTH AGREED BY P&R					
	OTHER SERVICE PRESSURES PROVISION FOR MAJOR CONTRACTS		1,000			
221 -1,589	REVENUE COSTS OF CAPITAL PROGRAMME CONTINGENCY FOR FUTURE PRESSURES	500		1,177	1,825	2,327
50	GENERAL GROWTH PROVISION CONTINGENCY-INFLATION	50 800	50 -800	50	50	50
42,559	TOTAL PREDICTED REQUIREMENT	44,564	46,499	48,633	51,623	55,435
-4,042	SURPLUS / (SAVINGS REQUIRED)	400	-1,232	-1,098	-2,091	-2,887
2,142	PROPOSED SAVINGS / (GROWTH)	-324	448	279	0	0
-2,541	SURPLUS / (DEFICIT)	76	-784	-819	-2,091	-2,887
_,				010	_,	_,001

THE MAIDSTONE BOROUGH COUNCIL

STATEMENT OF COUNCIL TAX REQUIREMENT - 2022/23

	£	£	BAND D £
MAIDSTONE BOROUGH COUNCIL NET SPEND		23,232,060	352.56
ADD:			
Parish Precepts		2,441,373	37.05
Collection Fund Adjustment (Business Rates)	952,386	952,386	14.45
DEDUCT:	562,000	502,000	14.40
	0 500 400		
Retained Business Rates Services Grant	-3,593,189 -224,724		
Lower Tier Services Grant	-149,223		
Business Rates Growth	-1,691,596		
Collection Fund Adjustment (Council Tax)	-318,588	-5,977,320	-90.71
TOTAL COUNCIL TAX REQUIREMENT		20,648,499	313.35
ADD PRECEPTS Kent County Council Precept		84,873,672	1287.99
Kent County Council Adult Social Care Charge		11,416,520	173.25
Kent Police & Crime Commissioner Precept		15,034,223	228.15
Kent & Medway Fire & Rescue Authority Precept		5,426,554	82.35
TOTAL COUNCIL TAX REQUIREMENT		137,399,468	2,085.09
MAIDSTONE BOROUGH COUNCIL (EXCLUDING PARI	SH PRECEPTS)		276.30
TOTAL COUNCIL TAX (EXCLUDING PARISH PRECEP	TS)		2,048.04
TAX BASE			65,896.22

MAIDSTONE BOROUGH COUNCIL REVENUE ESTIMATES

REVISED ESTIMATE 2021/22 AND ESTIMATE 2022/23

COMMITTEE SUMMARY

Committee	Original Estimate 2021/22 £	Revised Estimate 2021/22 £	Estimate 2022/23 £
Policy & Resources	7,223,280	7,039,050	9,003,090
Strategic Planning & Infrastructure	-508,250	-373,320	-343,470
Communities, Housing & Environment	8,182,870	8,129,650	8,756,340
Economic Regeneration & Leisure	979,500	1,282,710	1,149,910
	15,877,400	16,078,090	18,565,870
Invest to Save Contributions	10,000	0	0
Transfers to Reserves	3,807,440	3,616,750	4,666,190
Net Revenue Expenditure	19,694,840	19,694,840	23,232,060

POLICY & RESOURCES COMMITTEE

	Original Approved Estimate 2021/22	Revised Estimate 2021/22	Estimate 2022/23 (Expenditure)	Estimate 2022/23 (Income)	Estimate 2022/23
Cost Centre/Service	£	£	£	£	£
Contingency	287,110	-241,160	1,355,110	0	1,355,110
Unapportionable Central Overheads Non Service Related Government Grants	1,459,050 - <mark>3,995,240</mark>	1,459,050 - <mark>3,995,240</mark>	1,499,050	-4,216,190	1,499,050 - <mark>4,216,190</mark>
Appropriation Account	1,106,340	1,173,010	1,781,780	1,210,150	1,781,780
Pensions Fund Appropriation	0	0	0		0
Balances, Pensions & Appropriation	-1,142,740	-1,604,340	4,635,940	-4,216,190	419,750
Council Tax Collection	55,050	55,050	94,700	-38,190	56,510
Council Tax Collection - Non Pooled Council Tax Benefits Administration	-357,010	-357,010 -152,120	66,920	-423,340	-356,420
NNDR Collection	- <mark>152,120</mark> 1,520	1,520	2,750	-152,120 -1,220	- <mark>152,120</mark> 1,530
NNDR Collection - Non Pooled	-233,920	-233,920	15,600	-249,230	-233,630
MBC- BID	670	670	17,930	-17,260	670
Registration Of Electors	49,860	50,000	53,410	-2,390	51,020
Elections	143,310	291,130	147,980	-440	147,540
External Interest Payable Interest & Investment Income	2,262,550 -100,000	2,262,550 -100,000	2,262,550	-100,000	2,262,550 -100,000
Central Services to the Public	1,669,910	1,817,870	2,661,840	-984,190	1,677,650
Lockmeadow	0	165,240	315,950	-148,870	167,080
Lockmeadow Complex	0	-1,389,160	1,110,630	-2,490,630	-1,380,000
Palace Gatehouse	-7,300	-7,500	4,500	-12,000	-7,500
Archbishops Palace	-95,320	-75,150	44,170	-141,280	-97,110
Parkwood Industrial Estate	-277,540	-284,940	4,370	-291,410	-287,040
Industrial Starter Units Parkwood Equilibrium Units	-12,510 -65,200	-17,180 -77,560	29,620 46,930	-46,120 -123,600	-16,500 -76,670
Sundry Corporate Properties	-552,080	-506,760	46,930	-280,640	-236,590
Phoenix Park Units	-193,590	-178,400	34,470	-250,470	-216,000
Granada House - Commercial	-94,640	-94,480	37,300	-130,530	-93,230
MPH Residential Properties	-837,060	-833,120	18,610	-848,750	-830,140
Heronden Road Units	-151,420	-149,140	15,320	-162,990	-147,670
Boxmend Industrial Estate	-87,010	-96,370	18,650	-113,790	-95,140
Lockmeadow NEW Lockmeadow Complex	-72,300 -1,081,490	0	0	0	0
Wren Industrial Estate	-128,280	-117,920	61,660	-181,810	-120,150
Commercial Investments	-3,655,740	-3,662,440	1,786,230	-5,222,890	-3,436,660
Performance & Development	13,140	12,590	11,930		11,930
Corporate Projects	6,200	0	50,000		50,000
Press & Public Relations	24,670	21,240	21,570	0	21,570
Corporate Management Corporate Management	600,520 644,530	600,520 634,350	476,770 560,270	0	476,770 560,270
Democratic Services Section	189,110	202,340	264,770	-1,790	262,980
Mayoral & Civic Services Section	115,780	115,100	117,730	1,750	117,730
Chief Executive	183,830	183,690	188,160		188,160
Communications Section	188,470	192,580	198,910	-390	198,520
Policy & Information Section	239,810	363,170	395,400	0	395,400
Head of Policy and Communications	113,730	129,050	116,420		116,420
Registration Services Section Director of Finance & Business Improvement	114,640 145,170	92,400 144,430	95,830 148,110		95,830 148,110
Accountancy Section	725,970	730,140	842,240	-23,420	818,820
Director of Regeneration & Place	144,170	143,430	148,250	-1,150	147,100
Procurement Section	109,750	109,750	126,530	-13,360	113,170
Property & Projects Section	469,380	503,690	571,640	-5,700	565,940
Corporate Support Section	245,860	270,480	283,260		283,260
Improvement Section	350,180	360,300	400,850	-26,010	374,840
Executive Support Section Head of Commissioning and Business Improve	172,690 107,190	108,470 138,440	91,250 109,840		91,250 109,840
Customer Services Section	686,610	646,700	680,350	0	680,350
Emergency Planning & Resilience	25,740	26,930	65,120	0	65,120
Salary Slippage	-248,930	-261,010	-284,570		-284,570
Corporate Support Services	4,079,150	4,200,080	4,560,090	-71,820	4,488,270
Civic Occasions	42,750	42,900	44,010		44,010
Members Allowances Members Facilities	396,290 29,610	396,560 25,050	408,000 17,870	0	408,000 17,870
Democratic Representation	468,650	464,510	469,880	0	469,880
Emergency Centre	26,040	23,890	22,040	-	22,040
Emergency Planning	26,040	23,890	22,040	0	22,040
Housing Benefits Administration	-353,730	-353,730	28,790	-368,240	-339,450
Housing Benefit Administration	-353,730	-353,730	28,790	-368,240	-339,450
Medway Conservancy	126,080	126,080	127,990		127,990
Levies Maidstone House Floors 1,2,3&4	126,080 0	126,080	127,990 324,820	0 -127,850	127,990 196,970
Town Hall	109,620	115,930	122,310	-1,500	120,810
South Maidstone Depot	152,350	188,040	170,630	2,000	170,630
The Link	98,560	105,530	384,360	-264,420	119,940
Maidstone House	1,082,570	1,052,020	371,770	-97,060	274,710
Museum Buildings	295,540	278,290	253,900	-1,110	252,790
Office Accommodation	1,738,640	1,739,810	1,627,790	-491,940	1,135,850
Rent Allowances Non HRA Rent Rebates	-124,720	-115,330	33,398,340	-33,513,670	-115,330
Discretionary Housing Payments	- <mark>10,770</mark> 1,450	- <mark>8,760</mark> 1,450	867,370 226,200	-876,130 -224,750	- <mark>8,760</mark> 1,450
Rent Rebates	-134,040	-122,640	34,491,910	-34,614,550	-122,640
Revenues Section	509,820	515,170	917,180	-385,850	531,330
Benefits Section	490,090	485,620	794,670	-287,280	507,390

POLICY & RESOURCES COMMITTEE

Cost Centre/Service	Original Approved Estimate 2021/22	Revised Estimate	,		Estimate 2022/23 £
Fraud Section	30,720	39,110	236,490	-204,570	31,920
Mid Kent Audit Partnership	232,510	227,220	676,250	-464,590	211,660
Legal Services Section	483,100	483,100	699,140	-71,280	627,860
Mid Kent ICT Services	550,860	550,690	1,608,040	-1,034,200	573,840
GIS Section	116,400	118,830	200,940	-78,720	122,220
Director of Mid Kent Services	45,850	45,450	145,090	-96,720	48,370
Mid Kent HR Services Section	389,780	404,940	656,720	-257,220	399,500
MBC HR Services Section	177,100	90,800	172,560	-2,130	170,430
Head of Revenues & Benefits	72,680	71,780	117,850	-41,140	76,710
Revenues & Benefits Business Support	87,670	98,750	351,750	-243,080	108,670
Dartford HR Services Section	-23,460	-13,240	54,750	-68,430	-13,680
IT Support for Revenues and Benefits	39,600	29,490	42,990	-17,310	25,680
I.T. Operational Services	582,680	650,460	624,630		624,630
Central Telephones	15,210	15,210	15,510		15,510
Shared Services	3,800,610	3,813,380	7,314,560	-3,252,520	4,062,040
Apprentices Programme	50,160	75,140	51,300		51,300
Internal Printing	-4,630	-4,630	53,340	-56,920	-3,580
Debt Recovery Service	-16,510	-35,160	882,850	-897,000	-14,150
Debt Recovery MBC Profit Share	-73,100	-73,120		-95,470	-95,470
Trading Accounts	-44,080	-37,770	987,490	-1,049,390	-61,900
Policy & Resources	7,223,280	7,039,050	59,274,820	-50,271,730	9,003,090

POLICY & RESOURCES COMMITTEE - SUBJECTIVE ANALYSIS

	Original		
	Approved	Revised	
	Estimate	Estimate	Estimate
Subjective Analysis	2021/22	2021/22	2022/23
	£021/22	£021,22	£
Agency & Contractor	966,730	964,920	1,181,560
Allowances	392,000	392,000	403,760
Benefits	37,434,600	34,504,080	34,491,910
Employee Direct	9,351,840	9,362,170	9,709,410
Employee Other	1,549,540	1,736,620	2,008,220
Equipment & Furniture	906,650	990,220	943,830
Fees & Charges	-850,040	-812,610	-960,610
General Insurances	13,930	14,320	14,630
Grants & Contributions Paid	2,380,340	2,380,690	2,364,780
Grants & Contributions Receiv	-45,604,360	-44,167,180	-42,773,690
Income Other	-1,117,760	-1,831,530	-1,921,490
Information & Communication	'	45,160	21,290
Leasing & Capital Charges	1,110,640	1,175,210	1,783,800
Premises Other	1,745,600	1,791,720	1,882,100
Printing & Stationery	131,390	164,030	122,760
Professional Services	465,690	1,454,450	1,417,670
Rent	-4,365,320	-4,974,120	-4,615,940
Repairs & Maintenance	552,160	846,830	696,580
Security & Protection	40,140	40,140	40,940
Subsistence & Training	178,290	133,240	186,340
Supplies & Services Other	1,309,810	2,202,380	1,357,260
Utilities	468,340	469,840	502,540
Vehicle & Transport	158,600	156,470	145,440
Policy & Resources	7,223,280	7,039,050	9,003,090

STRATEGIC PLANNING & INFRASTRUCTURE COMMITTEE

	Original Approved	Revised Estimate	Estimate 2022/23	Estimate 2022/23	
	Estimate 2021/22		(Expenditure)		Estimate 2022/23
Cost Centre/Service	£	,	£	£	£
Building Regulations Chargeable	-346,920	-346,920	7,380	-361,670	-354,290
Building Control	-990	-990	,	-990	-990
Street Naming & Numbering	-73,350	-73,350		-73,350	-73,350
Building Control	-421,260	-421,260	7,380	-436,010	-428,630
Land Charges	-264,950	-264,960	25,710	-290,400	-264,690
Central Services to the Public	-264,950	-264,960	25,710	-290,400	-264,690
Spatial Policy Planning Section	421,770	440,050	452,660		452,660
Head of Planning and Development	110,760	110,280	113,410		113,410
Development Management Enforcement Section	185,030	-2,300	-2,220		-2,220
Building Surveying Section	446,150	442,030	457,530		457,530
Heritage Landscape and Design Section	209,240	205,750	212,950		212,950
CIL Management Section	45,210	61,200	94,260	-30,000	64,260
Development Management Section – Majors	282,700	287,540	298,260		298,260
Development Management Section – Others	683,040	858,450	971,580		971,580
Parking Services Section	341,700	317,450	458,860	-134,710	324,150
Salary Slippage	-85,050	-91,680	-97,490		-97,490
Corporate Support Services	2,640,550	2,628,770	2,959,800	-164,710	2,795,090
Development Control Advice	-237,940	-252,940	35,300	-292,700	-257,400
Development Control Appeals	129,260	129,260	131,850		131,850
Development Control Majors	-511,020	-511,020	21,680	-532,320	-510,640
Development Control - Other	-640,500	-640,500	6,370	-646,790	-640,420
Development Control Enforcement	69,840	69,840	71,240		71,240
Development Control	-1,190,360	-1,205,360	266,440	-1,471,810	-1,205,370
Environment Improvements	6,440	6,960	6,960	0	6,960
Name Plates & Notices	19,060	19,060	19,440		19,440
Network & Traffic Management	25,500	26,020	26,400	0	26,400
On Street Parking	-322,450	-322,250	427,650	-738,050	-310,400
Residents Parking	-206,700	-204,530	58,560	-261,280	-202,720
Pay & Display Car Parks	-1,239,320	-1,187,740	621,080	-1,801,750	-1,180,670
Non Paying Car Parks	16,690	14,500	14,860	-10	14,850
Off Street Parking - Enforcement	-114,230	-117,850	164,680	-276,690	-112,010
Mote Park Pay & Display	-186,020	-185,840	47,980	-233,380	-185,400
Sandling Road Car Park	3,280	3,230	55,000	-55,000	0
Parking Services	-2,048,750	-2,000,480	1,389,810	-3,366,160	-1,976,350
Planning Policy	200,000	310,940	200,000	0	200,000
Neighbourhood Planning	0	0	0	-20,000	-20,000
Conservation	-11,210	-11,390	4,210	-15,600	-11,390
Planning Policy	188,790	299,550	204,210	-35,600	168,610
Former Park & Ride Sites	162,390	160,450	137,160		137,160
Other Transport Services	-4,530	-4,480	31,790	-36,110	-4,320
Public Transport	157,860	155,970	168,950	-36,110	132,840
Mid Kent Planning Support Service	313,850	314,690	528,970	-204,340	324,630
Mid Kent Local Land Charges Section	90,520	93,740	218,800	-134,800	84,000
Shared Services	404,370	408,430	747,770	-339,140	408,630
Strategic Planning & Infrastructure	-508,250	-373,320	5,796,470	-6,139,940	-343,470

STRATEGIC PLANNING & INFRASTRUCTURE COMMITTEE - SUBJECTIVE ANALYSIS

	Original		
	Original	Revised	
	Approved		
	Estimate		
Subjective Analysis	2021/22	2021/22	2022/23
	£	£	£
Agency & Contractor	576,690	576,460	459,810
Employee Direct	3,226,100	3,218,890	3,339,570
Employee Other	97,580	125,260	142,260
Equipment & Furniture	91,640	100,390	93,210
Fees & Charges	-5,477,730	-5,482,170	-5,397,300
General Insurances	16,400	17,060	17,210
Grants & Contributions Paid	19,380	19,380	19,670
Grants & Contributions Received	-426,400	-569,401	-489,770
Income Other	-178,650	-245,390	-245,820
Information & Communications	190	190	190
Premises Other	341,410	345,970	352,650
Printing & Stationery	30,490	32,670	30,820
Professional Services	502,430	621,181	498,360
Rent	-7,170	-7,050	-7,050
Repairs & Maintenance	203,890	257,960	231,660
Security & Protection	76,850	102,900	79,200
Subsistence & Training	2,690	4,050	2,690
Supplies & Services Other	292,250	394,230	416,770
Utilities	16,870	27,780	29,350
Vehicle & Transport	86,840	86,320	83,050
Strategic Planning & Infrastructure	-508,250	-373,320	-343,470

COMMUNITIES, HOUSING & ENVIRONMENT COMMITTEE

	Original				
	Approved Estimate	Revised Estimate	Estimate 2022/23	Estimate 2022/23	Estimate
	2021/22	2021/22	(Expenditure)	(Income)	2022/23
Cost Centre/Service Cemetery	£ 64,930	£ 62,750	£ 207,430	£ 139,380-	£ 68,050
National Assistance Act	-400	-400	2,200	-2,610	-410
Crematorium	-838,930	-898,230	508,010	-1,357,780	-849,770
Bereavement Services	-774,400	-835,880	717,640	-1,499,770	-782,130
Grants Delegated Grants	165,950 2,140	165,950 2,140	165,950 2,140		165,950 2,140
Parish Services	129,880	134,490	144,490		144,490
Central Services to the Public	297,970	302,580	312,580	0	312,580
Community Hub	0	0	0	0	0
Community Development Community Safety	0 28,420	0 28,420	0 29,030	0	29,030
PCC Grant - Building Safer Communities	0	0	31,880	-31,880	0
ссти	77,250	77,310	72,680		72,680
Community Safety	105,670	105,730	133,590	-31,880	101,710
Head of Environment and Public Realm Bereavement Services Section	110,340 254,960	109,780 261,210	114,060 262,470		114,060 262,470
Community Partnerships & Resilience Section	390,910	395,570	464,020	0	464,020
Licensing Section	114,320	114,560	117,790	-	117,790
Environmental Protection Section	272,240	272,240	280,410		280,410
Food and Safety Section Depot Services Section	266,720 801,360	266,720 875,730	274,720 930,080	-42,560	274,720 887,520
Biodiversity & Climate Change	61,780	62,000	98,480	-42,500	98,480
Head of Housing & Community Services	111,200	110,620	113,750		113,750
Homechoice Section	216,280	216,780	274,900	-52,080	222,820
Housing & Inclusion Section	416,710	417,150	1,005,560	-730,460	275,100
Housing & Health Section Housing Management	273,820 273,370	273,390 284,280	563,410 413,120	-282,010 -126,980	281,400 286,140
Homelessness Outreach	3,930	5,950	301,080	-297,320	3,760
Salary Slippage	-151,110	-193,750	-190,280		-190,280
Corporate Support Services Drainage	3,416,830 32,400	3,472,230 32,400	5,023,570 32,440	-1,531,410	3,492,160 32,440
Climate change	52,400	26,000	52,440		52,440
Flood Defences & Land Drainage	32,400	58,400	32,440	0	32,440
Homeless Temporary Accommodation	397,520	327,520	457,850	-170,470	287,380
Homelessness Prevention Predictive Analysis and Preventing Homelessne	191,900 0	55,420 0	191,020 0	0	191,020
Aylesbury House	14,940	28,060	116,090	-69,140	46,950
Magnolia House	7,730	-1,460	52,970	-49,910	3,060
St Martins House	60	4,060	12,300	-12,240	60
Marsham Street	60,650	60,650	166,960	-104,220	62,740
Sundry Temporary Accomm (TA) Properties 2 Bed Property - Temporary Accommodation	3,210 -57,140	-13,960 -16,850	72,090 105,060	-84,430 -137,760	-12,340 -32,700
3 Bed Property - Temporary Accommodation	-35,820	-71,450	76,530	-147,180	-70,650
4 bed Property - Temporary Accommodation	-670	9,520	51,130	-40,990	10,140
1 Bed Property- Temporary Accommodation	3,190	3,150	9,120	-5,920	3,200
Supported Accommodation	-27,600 0	0 20,680	0 20,850	0	0 20,850
The Trinity Foyer Chillington House	0	-5,720	10,640	-16,250	-5,610
Homelessness	557,970	399,620	1,342,610	-838,510	504,100
Housing Register & Allocations	10,820	13,820	14,090		14,090
Housing Advice General Fund Residential Properties	10,820 -101,350	13,820 -77,470	14,090 12,330	0 -89,450	14,090 -77,120
Strategic Housing Role	14,610	11,610	11,840	05+,60-	11,840
Housing Strategy	-86,740	-65,860	24,170	-89,450	-65,280
Parks & Open Spaces	995,740	965,070	1,113,150	-136,550	976,600
Playground Maintenance & Improvements Parks Pavilions	138,520 36,740	147,800 44,850	144,010 45,630	-10	144,010 45,620
Mote Park	257,240	249,390	273,230	-16,570	256,660
Parks & Open Spaces Leisure Activities	17,180	-1,600	2/0/200	-1,600	-1,600
Mote Park Leisure Activities	-37,710	-18,930		-18,930	-18,930
Allotments	13,120	13,210	13,480	172 660	13,480
Open Spaces Marden Caravan Site (Stilebridge Lane)	1,420,830 19,330	1,399,790 19,390	1,589,500 49,800	-173,660 -30,340	1,415,840 19,460
Ulcombe Caravan Site (Water Lane)	6,590	6,640	46,680	-40,000	6,680
Other Council Properties	25,920	26,030	96,480	-70,340	26,140
Private Sector Renewal	-47,160	-47,160	2,900	-50,000	-47,100
HMO Licensing Private Sector Housing Renewal	-20,380 -67,540	-20,380 -67,540	2,900	-20,380 -70,380	-20,380 -67,480
Public Health - Obesity	-67,540	-07,540	2,900 0	-70,380	07,480
Public Health - Misc Services	0	0	0	0	0
Public Health	712 210	0	0	0	0
Recycling Collection Recycling	713,310 713,310	745,260 745,260	2,385,310 2,385,310	-1,473,330 -1,473,330	911,980 911,980
Licences	-5,300	-5,300	2,385,310	-1,473,330	-4,590
Licensing Statutory	-62,650	-62,650	81,030	-141,320	-60,290
Licensing Non Chargeable	7,870	7,870	8,110		8,110
Dog Control	30,480	28,200	32,600	-3,900	28,700

94

COMMUNITIES, HOUSING & ENVIRONMENT COMMITTEE

	Original				
	Approved	Revised	Estimate		
	Estimate	Estimate	2022/23	-	
	2021/22	2021/22	(Expenditure)	(Income)	2022/23
Cost Centre/Service	£	£	£	£	£
Health Improvement Programme	9,520	9,520	9,710		9,710
Pollution Control - General	12,230	32,600	23,460	-10,100	13,360
Contaminated Land	580	580	1,100	-500	600
Waste Crime	38,870	37,740	109,250	-67,560	41,690
Food Hygiene	9,310	9,310	12,630	-3,070	9,560
Sampling	3,580	3,580	3,650		3,650
Occupational Health & Safety	-6,450	-6,450		-6,450	-6,450
Infectious Disease Control	1,150	1,140	1,170		1,170
Noise Control	1,210	1,210	1,210		1,210
Pest Control	-11,840	-11,840	160	-12,000	-11,840
Public Conveniences	197,210	207,540	312,870		312,870
Licensing - Hackney & Private Hire	-61,200	-61,200	80,050	-139,120	-59,070
Regulatory Services	164,570	191,850	701,300	-412,910	288,390
Street Cleansing	1,142,830	1,141,850	1,211,610	-20,700	1,190,910
Street Cleansing	1,142,830	1,141,850	1,211,610	-20,700	1,190,910
Commercial Waste Services	-55,700	-55,540	201,340	-251,170	-49,830
Trade Waste	-55,700	-55,540	201,340	-251,170	-49,830
Fleet Workshop & Management	244,990	225,950	232,570		232,570
MBS Support Crew	-59,990	-58,610	115,390	-173,320	-57,930
Grounds Maintenance - Commercial	-152,030	-140,560	162,590	-293,010	-130,420
Trading Accounts	32,970	26,780	510,550	-466,330	44,220
Household Waste Collection	1,245,160	1,270,530	1,557,970	-171,470	1,386,500
Waste Collection	1,245,160	1,270,530	1,557,970	-171,470	1,386,500
Communities, Housing & Environment	8,182,870	8,129,650	15,857,650	-7,101,310	8,756,340

Subjective Analysis	Original Approved Estimate 2021/22 £	Revised Estimate 2021/22 £	
Agency & Contractor	4,412,300	4,478,850	4,895,870
Employee Direct	5,811,780	6,281,200	6,472,290
Employee Other	-22,650	370,330	290,490
Equipment & Furniture	415,090	461,570	444,150
Fees & Charges	-3,054,050	-3,101,200	-3,094,200
General Insurances	14,420	14,940	15,150
Grants & Contributions Paid	334,470	333,920	344,190
Grants & Contributions Received	-741,300	-3,275,410	-1,528,910
Income Other	-1,406,960	-1,570,980	-1,527,830
Information & Communications	49,790	37,910	46,200
Leasing & Capital Charges	20,010	20,010	20,010
Premises Other	471,510	483,800	494,110
Printing & Stationery	16,900	16,900	17,220
Professional Services	942,020	936,490	782,780
Rent	-1,035,820	-950,370	-950,370
Repairs & Maintenance	762,600	817,170	801,150
Security & Protection	78,470	78,470	80,040
Subsistence & Training	200	35,240	100
Supplies & Services Other	569,890	2,085,030	576,150
Utilities	168,600	171,970	183,760
Vehicle & Transport	375,600	403,810	393,990
Communities, Housing & Environment	8,182,870	8,129,650	8,756,340

COMMUNITIES HOUSING & ENVIRONMENT COMMITTEE - SUBJECTIVE ANALYSIS

ECONOMIC REGENERATION & LEISURE COMMITTEE

	Original				
	Approved	Revised	Estimate	Estimate	
	Estimate	Estimate	2022/23	2022/23	Estimate
	2021/22	2021/22	(Expenditure)	(Income)	2022/23
Cost Centre/Service	£	£	£	£	£
Sandling Road Site	26,290	24,100	29,380		29,380
Innovation Centre	0	-14,050	275,900	-451,810	-175,910
Town Centre Management Sponsorship	0	11,450	0		0
Business Terrace	81,890	82,280	179,490	-95,050	84,440
Business Terrace Expansion (Phase 3)	-10,540	-10,480	187,580	-196,860	-9,280
Business Support	97,640	93,300	672,350	-743,720	-71,370
Leisure Services Section	55,620	55,970	101,600	-44,240	57,360
Cultural Services Section	370,910	413,180	479,050		479,050
Visitor Economy Section	116,960	118,100	120,210		120,210
Economic Development Section	177,210	222,030	195,910	-13,900	182,010
Market Section	86,600	86,440	89,920		89,920
Head of Regeneration and Economic Develop		92,720	100,450	-1,540	98,910
Innovation Centre Section	-2,950	200,710	257,230	-60,490	196,740
Salary Slippage	-30,210	-33,730	-26,710		-26,710
Corporate Support Services	871,150	1,155,420	1,317,660	-120,170	1,197,490
Cultural Development Arts	11,840	9,950	10,720		10,720
Museum	14,340	20,180	94,070	-73,670	20,400
Carriage Museum	4,190	3,610	5,570	-1,600	3,970
Museum-Grant Funded Activities	0	10	0	0	0
Hazlitt Arts Centre	292,470	291,760	298,530		298,530
Festivals and Events	-25,070	-25,070	5,050	-30,020	-24,970
Culture & Heritage	297,770	300,440	413,940	-105,290	308,650
Market	-55,530	-38,420	132,100	-155,890	-23,790
Economic Dev - Promotion & Marketing	1,480	36,620	5,340	-3,500	1,840
Economic Development	-54,050	-1,800	137,440	-159,390	-21,950
Mote Park Adventure Zone	-71,800	-71,530	6,450	-78,000	-71,550
Mote Park Cafe	-32,830	-36,020	7,780	-40,030	-32,250
Maintenance of Closed Churchyards	11,000	1,500	10,500		10,500
Open Spaces	-93,630	-106,050	24,730	-118,030	-93,300
Lettable Halls	-3,510	-3,470	7,450	-10,900	-3,450
Community Halls	76,020	59,330	66,340	-16,710	49,630
Leisure Centre	-176,130	-176,130	21,880	-200,000	-178,120
Cobtree Golf Course	-35,000	-35,000		-35,000	-35,000
Recreation & Sport	-138,620	-155,270	95,670	-262,610	-166,940
Tourism Museum Chan	17,940	17,940	34,050	-15,450	18,600
Museum Shop	-18,700	-21,270	11,630	-32,900	-21,270
Tourism	-760	-3,330	45,680	-48,350	-2,670
Economic Regeneration & Leisure	979,500	1,282,710	2,707,470	-1,557,560	1,149,910

	Original		
	Approved	Revised	
	Estimate		Estimate
Subjective Analysis	2021/22	2021/22	2022/23
	´ £	´ £	£
Agency & Contractor	278,350	276,190	295,460
Employee Direct	1,194,710	1,128,020	1,034,920
Employee Other	-179,250	42,850	108,610
Equipment & Furniture	31,870	27,130	35,100
Fees & Charges	-481,510	-461,310	-639,110
General Insurances	37,540	39,640	39,800
Grants & Contributions Paid	17,840	20,840	18,120
Grants & Contributions Received	-60,490	-340,570	-285,820
Income Other	-616,610	-560,550	-598,320
Information & Communications	40,050	44,210	65,960
Premises Other	340,780	377,380	406,220
Printing & Stationery	6,920	7,900	11,060
Professional Services	12,860	48,870	26,430
Rent	-34,310	-34,310	-34,310
Repairs & Maintenance	142,160	155,700	170,330
Security & Protection	0	3,660	3,750
Subsistence & Training	810	7,910	810
Supplies & Services Other	165,260	364,990	313,540
Utilities	62,800	113,990	159,290
Vehicle & Transport	19,720	20,170	18,070
Economic Regeneration & Leisure	979,500	1,282,710	1,149,910

ECONOMIC REGENERATION & LEISURE COMMITTEE - SUBJECTIVE ANALYSIS

MAIDSTONE BOROUGH COUNCIL REVENUE ESTIMATES

REVISED ESTIMATE 2021/22 AND ESTIMATE 2022/23

PRIORITY SUMMARY

Priority	Original Estimate 2021/22 £	Revised Estimate 2021/22 £	Estimate 2022/23 £
Safe, Clean and Green	6,270,940	6,364,610	6,975,710
Homes and Communities	1,085,450	973,080	963,230
Thriving Place	1,103,340	1,422,480	1,269,920
Embracing Growth and Enabling Infrastructure	-423,200	-281,640	-245,980
Central and Democratic	7,840,870	7,599,560	9,602,990
	15,877,400	16,078,090	18,565,870
Invest to Save Contributions	10,000	0	0
Transfers to Reserves	3,807,440	3,616,750	4,666,190
Net Revenue Expenditure	19,694,840	19,694,840	23,232,060

SAFE, CLEAN & GREEN

	Original				
	Approved	Revised	Estimate	Estimate	
	Estimate	Estimate	2022/23	2022/23	Estimate
	2021/22	2021/22	(Expenditure)	(Income)	2022/23
Cost Centre/Service	, £	, £	£	£	,
Mote Park Adventure Zone	-71,800	-71,530	6,450	-78,000	-71,550
Parks & Open Spaces	995,740	965,070	1,113,150	-136,550	976,600
Playground Maintenance & Improvements	138,520	147,800	144,010	100,000	144,010
Parks Pavilions	36,740	44,850	45,630	-10	45,620
Mote Park	257,240	249,390	273,230	-16,570	256,660
Mote Park Cafe	-32,830	-36,020	7,780	-40,030	-32,250
Parks & Open Spaces Leisure Activities	17,180	-1,600	.,	-1,600	-1,600
Mote Park Leisure Activities	-37,710	-18,930		-18,930	-18,930
Allotments	13,120	13,210	13,480	10,000	13,480
Cemetery	64,930	62,750	207,430	-139,380	68,050
National Assistance Act	-400	-400	2,200	-2,610	-410
Crematorium	-838,930	-898,230	508,010	-1,357,780	-849,770
Maintenance of Closed Churchyards	11,000	1,500	10,500	1,557,700	10,500
Community Safety	28,420	28,420	29,030	0	29,030
PCC Grant - Building Safer Communities	0	0	31,880	-31,880	0
	77,250	77,310	72,680	51,000	72,680
Drainage	32,400	32,400	32,440		32,440
Licences	-5,300	-5,300	24,300	-28,890	-4,590
Licensing Statutory	-62,650	-62,650	81,030	-141,320	-60,290
Licensing Non Chargeable	7,870	7,870	8,110	0	8,110
Dog Control	30,480	28,200	32,600	-3,900	28,700
Health Improvement Programme	9,520	9,520	9,710	5,500	9,710
Pollution Control - General	12,230	32,600	23,460	-10,100	13,360
Contaminated Land	580	580	1,100	-500	600
Waste Crime	38,870	37,740	109,250	-67,560	41,690
Food Hygiene	9,310	9,310	12,630	-3,070	9,560
Sampling	3,580	3,580	3,650	-,	3,650
Occupational Health & Safety	-6,450	-6,450	5,000	-6,450	-6,450
Infectious Disease Control	1,150	1,140	1,170	-,	1,170
Noise Control	1,210	1,210	1,210		1,210
Pest Control	-11,840	-11,840	160	-12,000	-11,840
Public Conveniences	197,210	207,540	312,870	,	312,870
Licensing - Hackney & Private Hire	-61,200	-61,200	80,050	-139,120	-59,070
Street Cleansing	1,142,830	1,141,850	1,211,610	-20,700	1,190,910
Household Waste Collection	1,245,160	1,270,530	1,557,970	-171,470	1,386,500
Commercial Waste Services	-55,700	-55,540	201,340	-251,170	-49,830
Recycling Collection	713,310	745,260	2,385,310	-1,473,330	911,980
Climate change	0	26,000	_,,0	_,,	0
Medway Conservancy	126,080	126,080	127,990		127,990
Head of Environment and Public Realm	110,340	109,780	114,060		114,060
Bereavement Services Section	254,960	261,210	262,470		262,470
Community Partnerships & Resilience Section	390,910	395,570	464,020	0	464,020
Licensing Section	114,320	114,560	117,790	Ĵ	117,790
Environmental Protection Section	272,240	272,240	280,410		280,410
Food and Safety Section	266,720	266,720	274,720		274,720
Depot Services Section	801,360	875,730	930,080	-42,560	887,520
Fleet Workshop & Management	244,990	225,950	232,570	,	232,570
MBS Support Crew	-59,990	-58,610	115,390	-173,320	-57,930
Grounds Maintenance - Commercial	-152,030	-140,560	162,590	-293,010	-130,420
Safe, Clean & Green	6,270,940	6,364,610	11,637,520	-4,661,810	6,975,710

SAFE, CLEAN & GREEN - SUBJECTIVE ANALYSIS

	Original Approved	Revised Estimate	
Subjective Analysis	Estimate 2021/22	2021/22	Estimate 2022/23
	£	£	£
Agency & Contractor	4,411,970	4,478,850	4,895,870
Employee Direct	3,944,980	4,012,950	4,093,600
Employee Other	50,660	113,390	172,540
Equipment & Furniture	377,470	408,400	389,930
Fees & Charges	-2,963,330	-3,010,480	-3,003,480
General Insurances	20,410	21,200	21,390
Grants & Contributions Paid	26,380	24,220	24,350
Grants & Contributions Received	-31,250	-144,490	-31,880
Income Other	-1,521,930	-1,615,830	-1,600,830
Information & Communications	33,000	28,520	29,080
Leasing & Capital Charges	20,010	20,010	20,010
Premises Other	253,600	249,710	256,800
Printing & Stationery	16,750	16,750	17,070
Professional Services	246,200	239,820	243,140
Rent	-23,340	-25,620	-25,620
Repairs & Maintenance	445,910	446,590	443,070
Security & Protection	22,370	22,370	22,820
Subsistence & Training	200	26,510	100
Supplies & Services Other	359,980	467,640	413,100
Utilities	244,040	239,040	249,460
Vehicle & Transport	336,860	345,060	345,190
Safe, Clean & Green	6,270,940	6,364,610	6,975,710

HOMES & COMMUNITIES

	Original Approved Estimate	Revised	Estimate 2022/23	Estimate 2022/23	
	2021/22	2021/22	(Expenditure)	(Income)	2022/23
Cost Centre/Service	£	£	£	É	£
Grants	165,950	165,950	165,950		165,950
Delegated Grants	2,140	2,140	2,140		2,140
Parish Services	129,880	134,490	144,490		144,490
MPH Residential Properties	-837,060	-833,120	18,610	-848,750	-830,140
General Fund Residential Properties	-101,350	-77,470	12,330	-89,450	-77,120
Strategic Housing Role	14,610	11,610	11,840	0	11,840
Housing Register & Allocations	10,820	13,820	14,090		14,090
Private Sector Renewal	-47,160	-47,160	2,900	-50,000	-47,100
HMO Licensing	-20,380	-20,380		-20,380	-20,380
Homeless Temporary Accommodation	397,520	327,520	457,850	-170,470	287,380
Homelessness Prevention	191,900	55,420	191,020	0	191,020
Aylesbury House	14,940	28,060	116,090	-69,140	46,950
Magnolia House	7,730	-1,460	52,970	-49,910	3,060
St Martins House	60	4,060	12,300	-12,240	60
Marsham Street	60,650	60,650	166,960	-104,220	62,740
Sundry Temporary Accomm (TA) Properties	3,210	-13,960	72,090	-84,430	-12,340
2 Bed Property - Temporary Accommodation	-57,140	-16,850	105,060	-137,760	-32,700
3 Bed Property - Temporary Accommodation	-35,820	-71,450	76,530	-147,180	-70,650
4 bed Property - Temporary Accommodation	-670	9,520	51,130	-40,990	10,140
1 Bed Property- Temporary Accommodation	3,190	3,150	9,120	-5,920	3,200
Supported Accommodation	-27,600	0	0	0	0
The Trinity Foyer	0	20,680	20,850		20,850
Chillington House	0	-5,720	10,640	-16,250	-5,610
Marden Caravan Site (Stilebridge Lane)	19,330	19,390	49,800	-30,340	19,460
Ulcombe Caravan Site (Water Lane)	6,590	6,640	46,680	-40,000	6,680
Homechoice Section	216,280	216,780	274,900	-52,080	222,820
Housing & Inclusion Section	416,710	417,150	1,005,560	-730,460	275,100
Housing & Health Section	273,820	273,390	563,410	-282,010	281,400
Housing Management	273,370	284,280	413,120	-126,980	286,140
Homelessness Outreach	3,930	5,950	301,080	-297,320	3,760
Homes & Communities	1,085,450	973,080	4,369,510	-3,406,280	963,230

HOMES & COMMUNITIES - SUBJECTIVE ANALYSIS

	Original Approved	Revised	
	Estimate	Estimate	Estimate
Subjective Analysis	2021/22	2021/22	2022/23
Agency & Contractor	ن 330	£	±
Employee Direct	1,930,750	2,317,770	2,442,470
Employee Other	-154,660	233,020	36,710
Equipment & Furniture	37,520	53,070	54,120
Fees & Charges	-90,720	-90,720	-90,720
General Insurances	150	150	150
Grants & Contributions Paid	307,650	309,260	319,390
Grants & Contributions Received	-710,050	-3,130,920	-1,497,030
Income Other	-3,060	-73,180	-45,030
Information & Communications	16,790	9,390	17,120
Premises Other	225,770	250,400	256,870
Printing & Stationery	150	150	150
Professional Services	695,820	696,670	539,640
Rent	-1,855,920	-1,773,500	-1,773,500
Repairs & Maintenance	333,410	375,410	375,410
Security & Protection	56,100	56,100	57,220
Subsistence & Training	0	8,730	0
Supplies & Services Other	209,330	1,616,810	162,460
Utilities	50,640	59,010	62,290
Vehicle & Transport	35,450	55,460	45,510
Homes & Communities	1,085,450	973,080	963,230

THRIVING PLACE

	Approved Estimate 2021/22	Revised Estimate 2021/22		Estimate 2022/23 (Income)	Estimate 2022/23
Cost Centre/Service	, £	, £	£	£	£
Cultural Development Arts	11,840	9,950	10,720		10,720
Museum	14,340	20,180	94,070	-73,670	20,400
Carriage Museum	4,190	3,610	5,570	-1,600	3,970
Hazlitt Arts Centre	292,470	291,760	298,530		298,530
Festivals and Events	-25,070	-25,070	5,050	-30,020	-24,970
Lettable Halls	-3,510	-3,470	7,450	-10,900	-3,450
Community Halls	76,020	59,330	66,340	-16,710	49,630
Leisure Centre	-176,130	-176,130	21,880	-200,000	-178,120
Cobtree Golf Course	-35,000	-35,000		-35,000	-35,000
Tourism	17,940	17,940	34,050	-15,450	18,600
Museum Shop	-18,700	-21,270	11,630	-32,900	-21,270
Sandling Road Site	26,290	24,100	29,380		29,380
Innovation Centre	0	-14,050	275,900	-451,810	-175,910
Town Centre Management Sponsorship	0	11,450	0		0
Business Terrace	81,890	82,280	179,490	-95,050	84,440
Business Terrace Expansion (Phase 3)	-10,540	-10,480	187,580	-196,860	-9,280
Market	-55,530	-38,420	132,100	-155,890	-23,790
Economic Dev - Promotion & Marketing	1,480	36,620	5,340	-3,500	1,840
Leisure Services Section	55,620	55,970	101,600	-44,240	57,360
Cultural Services Section	370,910	413,180	479,050		479,050
Visitor Economy Section	116,960	118,100	120,210		120,210
Economic Development Section	177,210	222,030	195,910	-13,900	182,010
Market Section	86,600	86,440	89,920		89,920
Head of Regeneration and Economic Development	97,010	92,720	100,450	-1,540	98,910
Innovation Centre Section	-2,950	200,710	257,230	-60,490	196,740
Thriving Place	1,103,340	1,422,480	2,709,450	-1,439,530	1,269,920

THRIVING PLACE - SUBJECTIVE ANALYSIS

	Original Approved	Revised Estimate	
Subjective Analysis	Estimate 2021/22	2021/22	Estimate 2022/23
	£	£	£
Agency & Contractor	278,350	276,190	295,460
Employee Direct	1,234,840	1,168,150	1,066,530
Employee Other	-189,170	36,450	103,710
Equipment & Furniture	31,870	27,130	35,100
Fees & Charges	-481,510	-461,310	-639,110
General Insurances	31,340	33,170	33,350
Grants & Contributions Paid	17,840	20,840	18,120
Grants & Contributions Received	-60,490	-340,570	-285,820
Income Other	-498,580	-442,520	-480,290
Information & Communications	40,050	44,210	65,960
Premises Other	339,300	375,890	404,460
Printing & Stationery	6,920	7,900	11,060
Professional Services	12,860	48,870	26,430
Rent	-34,310	-34,310	-34,310
Repairs & Maintenance	125,440	151,680	153,810
Security & Protection	0	3,660	3,750
Subsistence & Training	810	7,910	810
Supplies & Services Other	165,260	364,990	313,540
Utilities	62,800	113,990	159,290
Vehicle & Transport	19,720	20,170	18,070
Thriving Place	1,103,340	1,422,490	1,269,920

EMBRACING GROWTH & ENABLING INFRASTRUCTURE

	Original Approved	Revised Estimate	Estimate 2022/23	Estimate 2022/23	
	Estimate 2021/22	2021/22			Estimate 2022/23
Cost Centre/Service		2021/22	(Expenditure)	(Income)	
Building Regulations Chargeable	-346,920	-346,920	7,380	-361,670	-354,290
Building Control	-990	-990	7,500	-990	-990
Street Naming & Numbering	-73,350	-73,350		-73,350	-73,350
Development Control Advice	-237,940	-252,940	35,300	-292,700	-257,400
Development Control Appeals	129,260	129,260	131,850	252,700	131,850
Development Control Majors	-511,020	-511,020	21,680	-532,320	-510,640
Development Control - Other	-640,500	-640,500	6,370	-646,790	-640,420
Development Control Enforcement	69,840	69,840	71,240	0+0,750	71,240
Planning Policy	200,000	310,940	200,000	0	200,000
Neighbourhood Planning	200,000	0,540	200,000	-20,000	-20,000
Conservation	-11,210	-11,390	4,210	-15,600	-11,390
Land Charges	-264,950	-264,960	25,710	-290,400	-264,690
Environment Improvements	6,440	6,960	6,960	0	6,960
Name Plates & Notices	19,060	19,060	19,440	Ŭ	19,440
On Street Parking	-322,450	-322,250	427,650	-738,050	-310,400
Residents Parking	-206,700	-204,530	58,560	-261,280	-202,720
Pay & Display Car Parks	-1,239,320	-1,187,740	621,080	-1,801,750	-1,180,670
Non Paying Car Parks	16,690	14,500	14,860	-10	14,850
Off Street Parking - Enforcement	-114,230	-117,850	164,680	-276,690	-112,010
Mote Park Pay & Display	-186,020	-185,840	47,980	-233,380	-185,400
Sandling Road Car Park	3,280	3,230	55,000	-55,000	0
Former Park & Ride Sites	162,390	160,450	137,160	,	137,160
Other Transport Services	-4,530	-4,480	31,790	-36,110	-4,320
Spatial Policy Planning Section	421,770	440,050	452,660		452,660
Head of Planning and Development	110,760	110,280	113,410		113,410
Development Management Enforcement Section	185,030	-2,300	-2,220		-2,220
Building Surveying Section	446,150	442,030	457,530		457,530
Mid Kent Planning Support Service	313,850	314,690	528,970	-204,340	324,630
Heritage Landscape and Design Section	209,240	205,750	212,950		212,950
CIL Management Section	45,210	61,200	94,260	-30,000	64,260
Mid Kent Local Land Charges Section	90,520	93,740	218,800	-134,800	84,000
Development Management Section – Majors	282,700	287,540	298,260	. ,	298,260
Development Management Section – Others	683,040	858,450	971,580		971,580
Parking Services Section	341,700	317,450	458,860	-134,710	324,150
Embracing Growth & Enabling Infrastructure	-423,200	-281,640	5,893,960	-6,139,940	-245,980

GROWTH & INFRASTRUCTURE - SUBJECTIVE ANALYSIS

Subjective Analysis	Original Approved Estimate 2021/22 £		Estimate 2022/23 £
Agency & Contractor Allowances Benefits	576,690	576,460	459,810
Employee Direct	3,339,050	3,331,840	3,454,940
Employee Other	69,680	103,990	124,380
Equipment & Furniture	91,640	100,390	93,210
Fees & Charges	-5,477,730	-5,482,170	-5,397,300
General Insurances	16,400	17,060	17,210
Grants & Contributions Paid	19,380	19,380	19,670
Grants & Contributions Received	-426,400	-569,401	-489,770
Income Other	-178,650	-245,390	-245,820
Information & Communications Leasing & Capital Charges	190	190	190
Premises Other	341,410	345,970	352,650
Printing & Stationery	30,490	32,670	30,820
Professional Services	502,430	621,181	498,360
Rent	-7,170	-7,050	-7,050
Repairs & Maintenance	203,890	257,960	231,660
Security & Protection	76,850	102,900	79,200
Subsistence & Training	2,690	4,050	2,690
Supplies & Services Other	292,250	394,230	416,770
Utilities	16,870	27,780	29,350
Vehicle & Transport	86,840	86,320	83,050
Growth & Infrastructure	-423,200	-281,640	-245,980

CENTRAL & DEMOCRATIC

	Original Approved	Revised	Estimate	Estimate	
	Estimate 2021/22	Estimate 2021/22	2022/23 (Expenditure)	2022/23 (Income)	Estimate 2022/23
Cost Centre/Service	£	£	£	£	£
Lockmeadow Lockmeadow Complex	0 0	165,240 -1,389,160	315,950 1,110,630	-148,870 -2,490,630	167,080 -1,380,000
Maidstone House Floors 1,2,3&4	0	0	324,820	-127,850	196,970
Civic Occasions	42,750	42,900	44,010		44,010
Members Allowances	396,290	396,560	408,000	0	408,000
Members Facilities Contingency	29,610 287,110	25,050 - <mark>241,160</mark>	17,870 1,355,110	0	17,870 1,355,110
Performance & Development	13,140	12,590	11,930	0	11,930
Corporate Projects	6,200	0	50,000		50,000
Press & Public Relations	24,670	21,240	21,570	0	21,570
Corporate Management	600,520	600,520 1,459,050	476,770 1,499,050		476,770 1,499,050
Unapportionable Central Overheads Council Tax Collection	1,459,050 55,050	55,050	94,700	-38,190	56,510
Council Tax Collection - Non Pooled	-357,010	-357,010	66,920	-423,340	-356,420
Council Tax Benefits Administration	-152,120	-152,120		-152,120	-152,120
NNDR Collection	1,520	1,520	2,750	-1,220	1,530
NNDR Collection - Non Pooled MBC- BID	-233,920 670	-233,920 670	15,600 17,930	-249,230 -17,260	- <mark>233,630</mark> 670
Registration Of Electors	49,860	50,000	53,410	-2,390	51,020
Elections	143,310	291,130	147,980	-440	147,540
Emergency Centre	26,040	23,890	22,040		22,040
External Interest Payable Interest & Investment Income	2,262,550 -100,000	2,262,550 -100,000	2,262,550	-100,000	2,262,550 -100,000
Palace Gatehouse	-100,000 -7,300	-100,000 -7,500	4,500	-100,000 -12,000	-100,000 -7,500
Archbishops Palace	-95,320	-75,150	44,170	-141,280	-97,110
Parkwood Industrial Estate	-277,540	-284,940	4,370	-291,410	-287,040
Industrial Starter Units	-12,510	-17,180	29,620	-46,120	-16,500
Parkwood Equilibrium Units Sundry Corporate Properties	-65,200 -552,080	-77,560 -506,760	46,930 44,050	-123,600 -280,640	-76,670 -236,590
Phoenix Park Units	-193,590	-178,400	34,470	-250,640	-216,000
Granada House - Commercial	-94,640	-94,480	37,300	-130,530	-93,230
Heronden Road Units	-151,420	-149,140	15,320	-162,990	-147,670
Boxmend Industrial Estate	-87,010	-96,370	18,650	-113,790	-95,140
Lockmeadow NEW Lockmeadow Complex	-72,300 -1,081,490	0	0	0	0
Wren Industrial Estate	-128,280	-117,920	61,660	-181,810	-120,150
Non Service Related Government Grants	-3,995,240	-3,995,240		-4,216,190	-4,216,190
Rent Allowances	-124,720	-115,330	33,398,340	-33,513,670	-115,330
Non HRA Rent Rebates Discretionary Housing Payments	- <mark>10,770</mark> 1,450	- <mark>8,760</mark> 1,450	867,370 226,200	-876,130 -224,750	- <mark>8,760</mark> 1,450
Housing Benefits Administration	-353,730	-353,730	28,790	-368,240	-339,450
Democratic Services Section	189,110	202,340	264,770	-1,790	262,980
Mayoral & Civic Services Section	115,780	115,100	117,730		117,730
Chief Executive Communications Section	183,830 188,470	183,690 192,580	188,160 198,910	-390	188,160 198,520
Policy & Information Section	239,810	363,170	395,400	-390	395,400
Head of Policy and Communications	113,730	129,050	116,420	0	116,420
Biodiversity & Climate Change	61,780	62,000	98,480		98,480
Revenues Section	509,820	515,170	917,180	-385,850	531,330
Registration Services Section Head of Housing & Community Services	114,640 111,200	92,400 110,620	95,830 113,750		95,830 113,750
Benefits Section	490,090	485,620	794,670	-287,280	507,390
Fraud Section	30,720	39,110	236,490	-204,570	31,920
Mid Kent Audit Partnership	232,510	227,220	676,250	-464,590	211,660
Director of Finance & Business Improvement Accountancy Section	145,170 725,970	144,430 730,140	148,110 842,240	-23,420	148,110 818,820
Legal Services Section	483,100	483,100	699,140	-23,420	627,860
Director of Regeneration & Place	144,170	143,430	148,250	-1,150	147,100
Procurement Section	109,750	109,750	126,530	-13,360	113,170
Property & Projects Section	469,380 245,860	503,690	571,640 283,260	-5,700	565,940 283,260
Corporate Support Section Improvement Section	350,180	270,480 360,300	400,850	-26,010	374,840
Executive Support Section	172,690	108,470	91,250	20,010	91,250
Head of Commissioning and Business Improvemen	107,190	138,440	109,840		109,840
Mid Kent ICT Services	550,860	550,690	1,608,040	-1,034,200	573,840
GIS Section Customer Services Section	116,400 686,610	118,830 646,700	200,940 680,350	-78,720 0	122,220 680,350
Director of Mid Kent Services	45,850	45,450	145,090	-96,720	48,370
Mid Kent HR Services Section	389,780	404,940	656,720	-257,220	399,500
MBC HR Services Section	177,100	90,800	172,560	-2,130	170,430
Head of Revenues & Benefits	72,680	71,780	117,850	-41,140	76,710
Revenues & Benefits Business Support Dartford HR Services Section	87,670 -23,460	98,750 -13,240	351,750 54,750	-243,080 -68,430	108,670 -13,680
IT Support for Revenues and Benefits	39,600	29,490	42,990	-08,430 -17,310	25,680
Emergency Planning & Resilience	25,740	26,930	65,120	0	65,120
Salary Slippage 1PR	-248,930	-261,010	-284,570		-284,570
Salary Slippage 2SPI	-85,050	-91,680	-97,490		-97,490
Salary Slippage 3CHE Salary Slippage 4ERL	-151,110 -30,210	-193,750 -33,730	-190,280 -26,710		-190,280 -26,710
Town Hall	109,620	115,930	122,310	-1,500	120,810
South Maidstone Depot	152,350	188,040	170,630		170,630
		400		•	

CENTRAL & DEMOCRATIC

Cost Centre/Service	Original Approved Estimate 2021/22 £	Revised Estimate 2021/22 £	Estimate 2022/23 (Expenditure) £	2022/23	Estimate
The Link	98,560	105,530	384,360	-264,420	119,940
Maidstone House	1,082,570	1,052,020	371,770	-97,060	274,710
Museum Buildings	295,540	278,290	253,900	-1,110	252,790
I.T. Operational Services	582,680	650,460	624,630		624,630
Central Telephones	15,210	15,210	15,510		15,510
Apprentices Programme	50,160	75,140	51,300		51,300
Internal Printing	-4,630	-4,630	53,340	-56,920	-3,580
Debt Recovery Service	-16,510	-35,160	882,850	-897,000	-14,150
Debt Recovery MBC Profit Share	-73,100	-73,120		-95,470	-95,470
Appropriation Account	1,106,340	1,173,010	1,781,780		1,781,780
Pensions Fund Appropriation	0	0	0		0
Central & Democratic	7,840,870	7,599,550	59,025,970	-49,422,980	9,602,990

CENTRAL & DEMOCRATIC - SUBJECTIVE ANALYSIS

	Original		
	Approved		
	Estimate	Revised Estimate	Estimate
Subjective Applycic	2021/22		2022/23
Subjective Analysis	2021/22	2021/22	2022/23
Aganay & Contractor	≖ 966,730	ء 964,920	1 101 EGO
Agency & Contractor	,		1,181,560
Allowances	392,000	392,000	403,760
Benefits	37,434,600	34,504,080	34,491,910
Employee Direct	9,134,810	9,159,570	9,498,650
Employee Other	1,668,710	1,788,210	2,112,240
Equipment & Furniture	906,750	990,320	943,930
Fees & Charges	-850,040	-812,610	-960,610
General Insurances	13,990	14,380	14,690
Grants & Contributions Paid	2,380,780	2,381,130	2,365,230
Grants & Contributions Received	-45,604,360	-44,167,180	-42,773,690
Income Other	-1,117,760	-1,831,530	-1,921,490
Information & Communications	4,470	45,160	21,290
Leasing & Capital Charges	1,110,640	1,175,210	1,783,800
Premises Other	1,739,220	1,776,900	1,864,300
Printing & Stationery	131,390	164,030	122,760
Professional Services	465,690	1,454,450	1,417,670
Rent	-3,521,880	-4,125,370	-3,767,190
Repairs & Maintenance	552,160	846,020	695,770
Security & Protection	40,140	40,140	40,940
Subsistence & Training	178,290	133,240	186,340
Supplies & Services Other	1,310,390	2,202,960	1,357,850
Utilities	342,260	343,760	374,550
Vehicle & Transport	161,890	159,760	148,730
Central & Democratic Core	7,840,870	7,599,550	9,602,990

Maidstone Borough Council Medium Term Financial Strategy 2022/23

Estimate of General Fund Balances and Earmarked Reserves to 31 March 2023

	Unallocated General Fund	Earmarked Reserves	Grand Total
	£,000	£,000	£,000
Balance as at 31st March 2021	9,196	24,057	33,253
Movement in balances during 2021/22		-17,226	-17,226
Estimated Balance as at 31 March 2022	9,196	6,831	16,027
Expected movement during 2022/23		-775	-775
Estimated Balance as at 31 March 2023	9,196	6,056	15,252

Estimate of Earmarked Reserves to 31 March 2023

	31/03/2021	Transfers in 2021/22	Transfers out 2021/22	Est. Balance at 31/3/22	Transfers in 2022/23	Transfers out 2022/23	Est. Balance at 31/3/23
	£,000	£,000	£,000	£,000	£,000	£,000	£,000
Local Plan Review	0	140	-140	0	1,000	-1,000	0
Neighbourhood Planning	96	0	0	96	0	-20	76
Planning Appeals	286	0	0	286	0	0	286
Civil Parking Enforcement	169	0	0	169	0	-50	119
Homelessness Prevention & TA Reserve	773	125		898	0		898
Business Rates Earmarked Balances	3,789	698	-3,154	1,333	1,014	-89	2,258
Trading Accounts	30	0	-30	0	0		0
Future Capital Expenditure	1,131	3,856	-4,987	0	3,216	-3,216	0
Contingency for future funding pressures	969	0	0	969	500	0	1,469
Covid-19 Response & Recovery	0	860	-160	700	0	-700	0
Funding for Future Collection Fund Deficits	14,737	0	-13,357	1,380	0	-1,380	0
Commercial Risk	500	0	0	500	0	0	500
Invest to save	500	0	0	500	0	-50	450
Resources carried forward from 2020/21	1,077	0	-1,077	0	0	0	0
Total	24,057	5,679	-22,905	6,831	5,730	-6,505	6,056

ESTIMATED CAPITAL PROGRAMME RESOURCES 2022/23 - 2026/27

	Estimate					
Source of Funding	2022/23	2023/24	2024/25	2025/26	2026/27	Total
	£000	£000	£000	£000	£000	£000
External Sources	1,950	1,250	1,250	1,250	1,250	6,950
Own resources	5,026	3,514	4,568	5,699	6,582	25,389
(including Internal						
borrowing)						
External Borrowing	20,554	26,335	45,586	46,626	62,106	201,207
Total	27,530	31,099	51,404	53,575	69,938	233,546

PROPOSED CAPITAL PROGRAMME 2022/23 - 2026/27

	Five Year Plan						
	Projected Budget						Total 21/22 to
	2021/22	2022/23	2023/24	2024/25	2025/26	2026/27	25/26
Housing - Disabled Facilities Grants Funding	£000 1,017	£000 1,500	£000 800	£000 800	£000 800	£000 800	£000 4,700
5		,					
Temporary Accommodation Brunswick Street	3,008 233	1,560					1,560
Union Street	233						
Springfield Mill - Phase 1	217						
Springfield Mill - Phase 2	2,045	200					200
Private Rented Sector Housing Programme	1,125	2,316	4,632	11,579	11,579	16,211	46,317
Affordable Housing Programme - Trinity Place	.,.=0	500	.,	,0.0	,0.0	,	500
1,000 Homes Affordable Housing Programme	750	5,679	11,358	28,396	28,396	39,754	113,582
Market Sale Housing Programme - Costs of Scheme		515	5,682	5,682	5,167	5,167	22,213
Market Sale Housing Programme - Receipts				-1,853	-12,400	-12,400	-26,653
Acquisitions Officer - Social Housing Delivery P/ship	160	160	160	160	160	160	800
Granada House Refurbishment Works	20	980	1,000				1,980
Street Scene Investment	50	50	50	50	50	50	250
Flood Action Plan	244	200	200	200	150		750
Electric Operational Vehicles	84						
Vehicle Telematics & Camera Systems	35						
Rent & Housing Management IT System	19						
Installation of Public Water Fountains	15						
Crematorium & Cemetery Development Plan	378						
Continued Improvements to Play Areas	200						
Parks Improvements	149	50	50	50	50	50	250
Gypsy & Traveller Sites Refurbishment	50	1,900					1,900
Waste Crime Team - Additional Resources		25					25
Section 106 funded works - Open Spaces	400	400	400	400	400	400	2,000
Sub-total Communities, Housing &	10,198	16,035	24,332	45,464	34,352	50,192	170,374
Environment Mote Park Visitor Centre & Estate Services	1,233	1,543					1,543
Mote Park Lake - Dam Works	672	1,040					1,040
Mall Bus Station Redevelopment	1,006						
Museum Development Plan		389					389
Leisure Provision		100	100	500	14,300	15,000	30,000
Cobtree Golf Course New Clubhouse		4	111	333			449
Tennis Courts Upgrade		20					20
Riverside Walk Works		250	250				500
Sub-total Economic Regeneration &	2,910	2,306	461	833	14,300	15,000	32,901
Corporate Property Acquisitions	11,809	2,500	2,500	2,500	2,500	2,500	12,500
Kent Medical Campus - Innovation Centre	3,000	250					250
Lockmeadow Ongoing Investment	932	500	1,300				1,800
Garden Community	1,613	200	200	200	200	200	1,000
Infrastructure Delivery Asset Management / Corporate Property	1,653	1,000 175	1,000 175	1,000 175	<u>1,000</u> 175	<u>1,000</u> 175	5,000 875
Other Property Works	1,000	980	1/5	1/5	1/0	1/3	980
Biodiversity & Climate Change	100	1,400		500	500	500	2,900
Feasibility Studies	162	50	50	50	50	50	250
Digital Projects	25	25	25	25	25	25	125
Software / PC Replacement	342	200	200	200	200	200	1,000
Maidstone House Works Automation Projects		1,000					1,000 200
New Ways of Working - Make the Office Fit		40					40
Archbishop's Palace		400	400				800
Fleet Vehicle Replacement Programme	748	149	456	457	270	96	1,428
Sub-total Policy & Resources Bridges Gyratory Scheme	20,384 86	9,069 120	6,306	5,107	4,920	4,746	30,148 120
Druges Gyratory Scheme	00	120					120
Sub-total Strategic Planning &	86	120					120
TOTAL	33,579	27,530	31,099	51,404	53,572	69,938	233,543

MAIDSTONE BOROUGH COUNCIL

MEDIUM TERM FINANCIAL STRATEGY 2022/23 – 2026/27

CONTENTS

1. Overview and Summary of Medium Term Financial Strategy	1
2. Corporate Objectives and Key Priorities	3
3. Economic Environment	5
4. Current Financial Position	9
5. Available Resources	14
6. Scenario Planning	18
7. Revenue Projections	23
8. Capital Strategy	24
9. Consultation	27

1. OVERVIEW AND SUMMARY OF MEDIUM TERM FINANCIAL STRATEGY

- 1.1 The Medium Term Financial Strategy (MTFS) sets out in financial terms how the Council will deliver its Strategic Plan over the next five years. The Council's Strategic Plan, agreed in December 2018, covers the period 2019 to 2045. The Strategic Plan incorporates four key objectives: embracing growth and enabling infrastructure; homes and communities; a thriving place; and safe, clean and green. Further details are set out in **Section 2.**
- 1.2 Delivering the Strategic Plan depends on the Council's financial capacity and capability. Accordingly, the MTFS considers the economic environment and the Council's own current financial position. The external environment (Section 3) is challenging because of uncertainty about the pace of recovery from Covid-19 and the risk of continuing high levels of inflation. In assessing the Council's current financial position (Section 4), attention therefore needs to be paid to its resilience, including the level of reserves that it holds.
- 1.3 Most key variables in local authority funding are determined by central government, such as the Council Tax referendum limit and the share of business rates that is retained locally. The three year Spending Review announced by the Chancellor in October 2021 set out a more favourable outcome for local government than expected but the Local Government Finance Settlement, announced in December 2021, only covers 2022/23. A consideration of the funding likely to be available in the future is set out in **Section 5**.
- 1.4 In view of these different elements of uncertainty, it is imperative that the MTFS both ensures Maidstone Council's continuing financial resilience and is sufficiently flexible to accommodate a range of potential scenarios. The Council has prepared financial projections under different scenarios, continuing a practice that has been followed for a number of years. Details of the assumptions made in the different scenarios are set out in **Section 6**.
- 1.5 The MTFS sets out the financial projections in **Section 7**. Various potential scenarios have been modelled, described as adverse, neutral and favourable. The table below shows projections under the neutral scenario, before taking account of budget changes, which were considered by members at Service Committee meetings in January 2022, and other updates.

	22/23	23/24	24/25	25/26	26/27
	£m	£m	£m	£m	£m
Council Tax	18.2	18.8	19.5	20.2	20.9
Retained Business Rates	3.5	3.6	3.6	3.7	3.8
Business Rates Growth	1.2	-	0.2	0.4	0.5
Collection Fund adjustment	-0.2	-0.7	-	-	-

Table 1: MTFS Revenue Projections 2022/23 – 2026/27

Budget requirement	22.7	21.7	23.3	24.3	25.2
Fees and Charges	21.9	23.3	24.5	24.9	25.4
Total Funding Available	44.6	45.0	47.8	49.2	50.6
Predicted Expenditure	43.8	47.0	48.6	49.7	50.7
Budget Surplus / Gap	0.8	-2.0	-0.8	-0.5	-0.1

In accordance with legislative requirements the Council must set a balanced budget. The MTFS sets out a proposed approach that enables the Council to do this for 2022/23.

- 1.6 The Council's strategic priorities are met not only through day-to-day revenue spending but also through capital investment. The Council has adopted a Capital Strategy, which sets out how investment will be carried out that delivers the strategic priorities, whilst remaining affordable and sustainable. As set out in **Section 8** below, funds have been set aside for capital investment, using prudential borrowing, and further funding may be available by taking advantage of opportunities to bid for external funding, eg the Levelling-Up Fund.
- The MTFS concludes by describing the process of agreeing a budget for 2022/23, including consultation with all relevant stakeholders, in Section 9.

2. CORPORATE OBJECTIVES AND KEY PRIORITIES

- 2.1 The Council has a Strategic Plan which was approved by Council in December 2018. It sets out four key objectives, as follows:
 - Embracing Growth and Enabling Infrastructure
 - Homes and Communities
 - A Thriving Place
 - Safe, Clean and Green.

<u>'Embracing growth and enabling infrastructure'</u> recognises the Council's role in leading and shaping the borough as its economy and population grows. This means taking an active role in policy and master planning for key sites in the borough, and where appropriate, investing directly and delivering projects ourselves.

<u>'Homes and communities'</u> expresses the objective of making Maidstone a place where people love to live and can afford to live. This means providing a range of different types of housing, including affordable housing, and meeting our statutory obligations to address homelessness and rough sleeping. It also recognises that, as reflected in our Covid 19 recovery and renewal objectives and plans, we will work with our partners to improve the quality of community services and facilities and to encourage and support residents to volunteer and play a full part in their communities, the need for which has been accentuated by the impacts of the pandemic.

<u>'A thriving place'</u> is a borough that is open for business, attractive for visitors and an enjoyable and prosperous place to live for our residents. We will work to regenerate the County town and rural service centres and will continue to grow our leisure and cultural offer. Our recovery and renewal strategy responds to the challenges in achieving this priority by identifying investment opportunities, for example bringing forward employment sites and a Town Centre Strategy for renewal and rejuvenation .

A <u>'safe, clean and green'</u> place is one where the environment is protected and enhanced, where parks, green spaces, streets and public areas are looked after, well-managed and respected, and where people are and feel safe.

- 2.2 Since the adoption of the Strategic Plan in December 2018, the objective of 'Embracing growth and enabling infrastructure' has started to be realised, for example through our work on the Innovation Centre and a new Garden Community. The Maidstone Local Plan is due to be updated and a new Town Centre Strategy will be developed, setting out a clear framework for delivery of regeneration and growth.
- 2.3 Amongst initiatives to help make Maidstone a 'Thriving Place' are MBC investment at Lockmeadow and on the Parkwood Industrial Estate. Preparations for the future include options appraisal for our leisure provision. We will continue to leverage the Council's borrowing power, if appropriate in conjunction with partners, to realise our ambitions for the borough.

- 2.4 Our 'Homes and Communities' aspirations are being achieved by investment in temporary accommodation and the Trinity Centre and the Leader's commitment to build 1,000 new affordable homes.
- 2.5 The objective of a 'Safe, Clean and Green' place has been emphasised by the Council's commitment to a carbon reduction target and the capital investment to help enable this to be delivered and timely preparation for new waste management arrangements.
- 2.6 Within the framework of the existing Strategic Plan, the Council is therefore prioritising:
 - development of the Local Plan and related strategies and policies, in particular the Town Centre Strategy
 - continued investment to make Maidstone a thriving place
 - investment in 1,000 new affordable homes
 - measures to enable the Council's carbon reduction target to be met
 - recovery from the Covid 19 pandemic.

The governance framework within which these priorities will be delivered is due to change, with the reintroduction of a Cabinet system in 2022, which will itself have financial implications in terms of potential additional support costs.

2.7 The overall funding envelope within which these priorities must be delivered remains broadly unchanged for 2022/23, meaning that savings will be required in some areas in order to fund growth in others, as well as to meet the savings already identified and agreed in earlier MTFS and budget setting decisions. Looking further ahead, considerable uncertainty remains about the financial position for future years, meaning that the financial strategy must remain flexible. The financial implications are set out in section 7 below.

3. ECONOMIC ENVIRONMENT

Macro outlook

3.1 The UK economy initially recovered strongly from the Covid recession. However, a combination of supply shortages, withdrawal of furlough and government support for businesses, and a growing reluctance to spend on the part of consumers, are all weighing down the recovery. It remains to be seen how much long-term damage Covid will do to the economy, but at present the economy remains significantly smaller than it would have been in the absence of the pandemic. This slower growth has been exacerbated by Brexit, which the ONS estimates to have led to a permanent 1% reduction in the size of the economy.

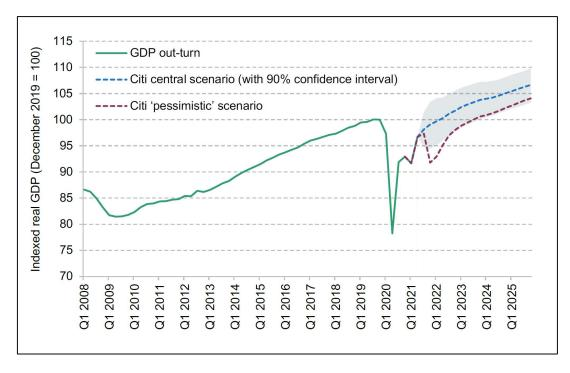


Figure 1: Real GDP in central and pessimistic scenarios, 2008-2025

Source: IFS Green Budget 2021

- 3.2 The recovery has been uneven, with some sectors (eg transport and storage) recovering much more quickly than others (eg retail and hospitality), which points towards a permanent adjustment in the structure of the economy.
- 3.3 Inflation is now running at 3.1% (September 2021). This is driven by a number of factors, some of which may only be transitory. For example, the cost of energy can be expected to stabilise, as can price increases caused by supply bottlenecks. However, inflation arising from wage increase expectations and the depreciation of the pound may be more difficult to eradicate.

Public Finances

- 3.4 Covid has led to a massive increase in public expenditure. The government has increased taxes to help pay for this, and seems to accept that the public sector will account for a permanently higher share of national economy for the foreseeable future. Currently it accounts for 42% of GDP, the highest level for over 50 years.
- 3.5 The increase in public expenditure has been concentrated in specific areas. Above all, health expenditure, which was already rising in proportion to total public expenditure in response to demographic trends, is expected to continue to grow more quickly than other areas of public expenditure.

Local Government Funding

3.6 For many years, local government expenditure has seen steeper reductions and lower rates of growth than overall public expenditure. However, in recent years, the reduction in central government funding for local government has been mitigated by increases in locally generated sources of income, with Council Tax rising by more than the overall rate of inflation. Upper tier authorities in particular have been able to raise additional tax through a social care precept. This has allowed the government to claim that so-called 'Council spending power' has increased.

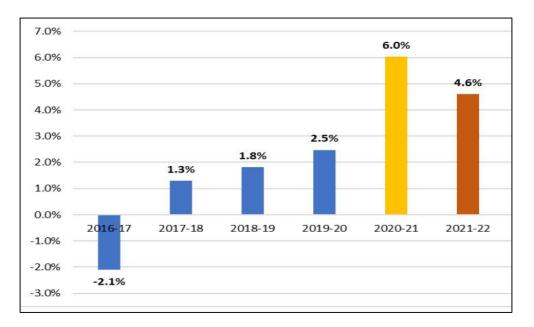


Figure 2: Changes in Council Spending Power

Source: Pixel Spending Review Briefing 2021

3.7 Authorities like Maidstone no longer receive unringfenced central government grant (Revenue Support Grant - RSG) and are instead largely reliant on Council Tax for their funding. The only impact of increases in central government allocations to local government is a higher share of business rates income collected locally.

- 3.8 The apparent benefit of higher Council Tax income is not felt as strongly as it could be, because the local government tax base has gradually moved out of synch with the reality of local service pressures. Council Tax continues to be based on 1991 valuations, which means that authorities in the southeast of England have seen much lower increases in income than the increase in house prices would imply. Meanwhile, Council Tax increases in more deprived areas do not provide adequate compensation for the loss of central government grant.
- 3.9 The other main element of local government funding, beside central government grant and Council Tax, is Business Rates. The 2010-15 Coalition Government transferred a notional 50% of locally-collected Business Rates income back to local government, but the requirement to adjust the amount of business rates retained between authorities, based on respective service needs, means that authorities with an active commercial sector and low perceived levels of need, like Maidstone, retain a low proportion of business rates (just 7% in Maidstone's case). It was originally intended to increase the 50% share of business rates retained locally to 75%, but the Secretary of State for the Department of Levelling Up, Homes and Communities (DLUHC) has now signalled that this is not a government priority.
- 3.10 Although local government funding is now both complex and inconsistent with good fiscal practice, central government has not addressed the issues. The lack of clarity arising was mitigated to an extent in 2015, when David Cameron's Conservative government provided some certainty for local government by announcing a four-year settlement, albeit that this incorporated a reduction in funding. However, since 2019/20, local government funding settlements have been announced on an annual basis, usually just three months before the start of the new financial year.
- 3.11 The Chancellor of the Exchequer announced a three-year Spending Review on 27 October 2021. This included assumptions about real terms growth in Council Spending Power (the government's preferred measure) over the next three years. It should be noted that the calculation of Council Spending Power assumes that local authorities will increase Council Tax by the maximum permissible without a referendum, which in Maidstone's case is a 2% increase. The term spending power should not be conflated with actual resources available.
- 3.12 Details of what the overall increase in spending power meant for individual authorities were announced in the Local Government Finance Settlement in December 2021. A potential issue for Maidstone was that an 'across the board' increase in funding for Councils could have used the current basis of assessing funding requirements, which in 2019/20 indicated that the Council would have to pay negative Revenue Support Grant (RSG) to government, rather than receiving RSG from the government. The first element of any increase in funding would therefore have been used to reverse negative RSG, giving no benefit to the Council. In the event, the original 2013/14 needs assessment was used to allocate additional resources to Councils, in the form of a Services Grant.

- 3.13 Although the Spending Review covered three years (2022/23 to 2024/25), this has only translated into a one-year local government funding settlement.
- 3.14 The Chancellor's announcements included various capital funds (£300m grant funding to unlock brownfield sites, £1.5bn to regenerate unused land, UK Shared Prosperity Fund £2.6bn, Levelling-Up Fund £4.8bn). Access to this funding will be through a bidding process; it is not clear what the criteria will be. Reflecting its low standing in the levelling up agenda, Maidstone is a Priority 2 area.

Conclusion

3.15 The economic recovery from Covid-19 appears to be slowing down, and is accompanied by higher levels of inflation, which it may prove difficult to eradicate. Whilst public expenditure has increased to levels not seen for many years, the main beneficiary has been the NHS rather than local government. The three-year Spending Review announced by the Chancellor in October 2021 set out a more favourable outcome for local government than expected but this has only translated into a one-year settlement.

4. CURRENT FINANCIAL POSITION

- 4.1 As a lower tier authority, Maidstone Borough Council is not subject to the extreme pressures currently faced by upper tier authorities arising in particular with respect to adults' and children's social care. It is nevertheless appropriate to assess the Council's financial resilience. There are a number of elements that contribute to financial resilience, according to CIPFA¹:
 - level of reserves
 - quality of financial management, including use of performance information
 - effective planning and implementation of capital investment
 - ability to deliver budget savings if necessary
 - risk management.

An assessment is set out below of how the Council performs on these measures.

Level of Reserves

4.2 Maidstone Borough Council's financial position, as shown by its most recent balance sheet, is as follows (unallocated General Fund balance highlighted, previous year shown for comparative purposes).

Table 2: Maidstone Borough Council balance sheet

31.3.20	31.3.21
£ million	£ million
158.6	163.5
28.0	36.5
-44.0	-57.3
-80.8	-96.9
61.8	45.9
-44.6	-12.2
17.2	33.7
8.8	10.3
7.8	22.9
0.6	0.5
17.2	33.7
	158.6 28.0 -44.0 -80.8 61.8 -44.6 17.2 8.8 7.8 0.6

4.3 The main changes between the two balance sheet dates and the principal reasons are as follows:

¹ CIPFA Financial Management Code, Guidance Notes, p 51

Increase in current liabilities

Government grants, eg for distribution to local businesses, which have been received by the Council but not yet deployed, are accounted for as liabilities at the balance sheet date.

Increase in long term liabilities

The liability to pay employee pensions in the future is re-assessed by actuaries each year. When interest rates are low, as at present, this leads to an increased liability as the discount rate applied to the obligation is correspondingly low.

Increase in earmarked balances

The main element in the increase is a ± 14.7 million timing difference, arising because the Collection Fund deficit incurred in 2021/22 as a result of Covid-19 has to be accounted for in 2022/23.

Decrease in unusable reserves

This is the impact on reserves of the increased pension liability and the Collection Fund timing difference (as described above), ie an equal and opposite amount to these increases in liabilities / earmarked balances.

- 4.4 The maintenance of the unallocated general fund balance is an essential part of the Council's strategic financial planning, as this amount represents the funds available to address unforeseen financial pressures.
- 4.5 For local authorities there is no statutory minimum level of unallocated reserves. It is for each Council to take a view on the required level having regard to matters relevant to its local circumstances. CIPFA guidance issued in 2014 states that to assess the adequacy of unallocated general reserves the Chief Financial Officer should take account of the strategic, operational and financial risks facing their authority. The assessment of risks should include external risks, such as natural disasters, as well as internal risks such as the achievement of savings.
- 4.6 Maidstone Council historically set $\pounds 2$ million as a minimum level for unallocated reserves. In the light of the heightened risk environment facing the Council, it was agreed when setting the 2021/22 budget that this minimum should be increased to $\pounds 4$ million.

Current Position

4.7 Current indications are that the Council will deliver a balanced budget for 2021/22, allowing the level of reserves to be maintained.

Financial management

4.8 Financial management at Maidstone Borough Council contains a number of elements. Officers and members are fully engaged in the annual budget

setting process, which means that there is a clear understanding of financial plans and the resulting detailed budgets

- 4.9 Detailed financial reports are prepared and used on a monthly basis by managers, and on a quarterly basis by elected members, to monitor performance against the budget. Reports to members are clear, reliable and timely, enabling a clear focus on any areas of variance from the plan.
- 4.10 Financial reports are complemented by performance indicators, which are reported both at the service level to the wider leadership team, and at a corporate level to members. Member reports on performance indicators are aligned with the financial reports, so that members see a comprehensive picture of how services are performing.
- 4.11 Financial management and reporting is constantly reviewed to ensure that it is fit for purposes and meets the organisation's requirements. Quarterly financial reports to members have been redesigned over the last two years to make them more user-friendly.
- 4.12 Where variances arise, prompt action is taken to address them. Action plans are put in place at an early stage if at appears that there is likely to be a budget overspend.
- 4.13 The authority consistently receives clean external and internal audit opinions.

Capital investment

- 4.14 Capital expenditure proposals are developed in response to the Council's strategic priorities as part of the annual budget cycle. Capital investment must fall within one of the four following categories: required for statutory reasons, eg to ensure that Council property meets health and safety requirements; schemes that are self-funding and meet Strategic Plan priority outcomes; other schemes that are clearly focused on Strategic Plan priority outcomes; and other priority schemes which will attract significant external funding. All schemes within the capital programme are subject to appropriate option appraisal. Any appraisal must comply with the requirements of the Prudential Code.
- 4.15 Member oversight is ensured, first by inclusion of schemes in the capital programme that is approved as part of the annual budget setting process. Subsequently, prior to any capital commitment being entered into, a report setting out details of the capital scheme is considered by the relevant service committee.
- 4.16 The Council has a corporate project management framework that applies to most of the projects included within the capital programme. This provides for designation of a project manager and sponsor and includes a mechanism for progress on major projects to be reported to a Strategic Capital Investment Board.
- 4.17 Financial monitoring of capital projects is incorporated within the quarterly reports to Service Committees.

Ability to deliver budget savings

- 4.18 The Council has a good track record of delivering budget savings, whilst sustaining and investing in services. Savings initiatives are planned so far as possible across the five-year period of the MTFS, rather than the focus being simply on achieving whatever savings are necessary in order to balance the budget for the coming year.
- 4.19 A common criticism of local authority financial planning is that proposed savings are often over-optimistic and are not based on realistic evidence of what is achievable. The Council aims to mitigate this risk with a robust process for developing budget savings proposals:
 - New and updated savings proposals are sought on a regular annual cycle, with Service Managers typically briefed on the savings remit in August/September
 - Savings proposals are then developed over a period of around two months
 - Savings proposals have to be formally documented and signed off by the Service Head who will be responsible for delivering them.
- 4.20 Once savings have been built into the budget, their achievement is monitored as part of the regular financial management process described above.

Risk management

- 4.21 The Council's MTFS is subject to a high degree of risk and ?uncertainty. In order to address this in a structured way and to ensure that appropriate mitigations are developed, the Council has developed a budget risk register. This seeks to capture all known budget risks and to present them in a readily comprehensible way. The budget risk register is updated regularly and is reviewed by the Audit, Governance and Standards Committee at each meeting.
- 4.22 The major risk areas that have been identified as potentially threatening the Medium Term Financial Strategy are as follows.
 - Financial impact from resurgence of Covid-19 virus
 - Fees and Charges fail to deliver sufficient income
 - Adverse impact from changes in local government funding
 - Collection targets for Council Tax and Business Rates missed
 - Adverse financial consequences from a disorderly Brexit
 - Capital programme cannot be funded
 - Planned savings are not delivered
 - Failure to contain expenditure within agreed budgets
 - Inflation rate predictions in MTFS are inaccurate
 - Constraints on council tax increases
 - Litigation costs exceed budgeted provisions

- Commercialisation fails to deliver additional income
- Business Rates pool fails to generate sufficient growth
- Shared services fail to meet budget
- Council holds insufficient balances
- Increased complexity of government regulation.

It is recognised that this is not an exhaustive list. By reviewing risks on a regular basis, it is expected that any major new risks will be identified and appropriate mitigations developed.

Conclusion

4.23 When assessed against the CIPFA criteria for financial resilience, the Council can be seen to have adequate reserves in the short term and to be positioned well to manage the financial challenges it will face. The following section considers whether this position is sustainable.

5. AVAILABLE RESOURCES

5.1 The Council's main sources of income are Council Tax and self-generated income from a range of other sources, including parking, planning fees and property investments. It no longer receives direct government support in the form of Revenue Support Grant; although it collects around £60 million of business rates annually, it retains only a small proportion of this.

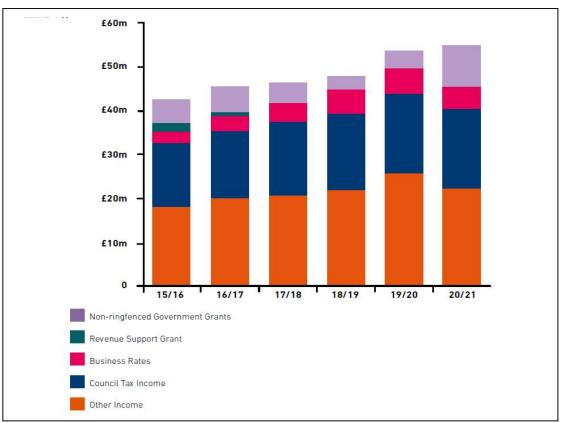


Figure 3: Sources of Income (£ million)

Council Tax

- 5.2 Council Tax is a product of the tax base and the level of tax set by Council. The tax base is a value derived from the number of chargeable residential properties within the borough and their band, which is based on valuation ranges, adjusted by all discounts and exemptions.
- 5.3 The tax base has increased steadily in recent years, reflecting the number of new housing developments in the borough. See table below.

	2017	2018	2019	2020	2021
Number of dwellings	69,633	70,843	71,917	73,125	75,034
% increase compared	1.63%	1.74%	1.52%	1.68%	2.61%
with previous year					

Note: Number of dwellings is reported each year based on the position shown on the valuation list in September.

- 5.4 Whilst the effect of the increased number of dwellings is to increase the Council Tax base, this is offset by the cost of reliefs for council tax payers, in particular Council Tax support, and any change in the percentage of Council Tax collected. Covid-19 has led to both an increase in the number of Council Tax support claimants and a fall in the collection rate, which is likely to offset to an extent the benefit of an increased number of dwellings. The increase in the number of households and people living in the borough also impacts on the cost of service delivery, for example refuse collection and street cleansing.
- 5.5 The level of council tax increase for 2022/23 is a decision that will be made by Council based on a recommendation made by the Policy and Resources Committee. The Council's ability to increase the level of council tax is limited by the requirement to hold a referendum for increases over a government set limit. The referendum limit for 2021/22 was the greater of 2% or £5.00 for Band D taxpayers. Council Tax was increased by the maximum possible, ie £5.31 (2%).

Other income

- 5.6 Other income is an increasingly important source of funding for the Council. It includes the following sources of income:
 - Parking
 - Shared services (as agreed in collaboration agreements and where MBC is the employer)
 - Commercial property
 - Planning fees
 - Cremations
 - Garden waste collection
 - Income generating activity in parks

Where fees and charges are not set by statute, we apply a policy that guides officers and councillors in setting the appropriate level based on demand, affordability and external factors. Charges should be maximised within the limits of the policy, but customer price sensitivity must be taken into account, given that in those areas where we have discretion to set fees and charges, customers are not necessarily obliged to use our services.

5.7 Other income, particularly parking, was seriously affected by Covid-19. Whilst the government has committed to compensating local authorities for 75% of lost income above a 5% threshold for the first quarter of 2021/22,

there has been no guarantee of ongoing support in the event that income fails to return to pre-Covid-19 levels. Commercial property income was adversely affected by the pandemic, and whilst it has now recovered, it remains potentially at risk from a resurgence.

Business Rates

- 5.8 Under current funding arrangements, local government retains 50% of the business rates it collects. The aggregate amount collected by local government is redistributed between individual authorities on the basis of perceived need, so that in practice Maidstone Borough Council receives only around 7% of the business rates that it collects.
- 5.9 Prior to the 2017 General Election, the Government was preparing to move to 100% business rates retention with effect from 2020. This was subsequently reduced to 75%, but the Secretary of State has now announced that this is no longer a government priority.
- 5.10 The amount of business rates retained by individual authorities is currently based on a needs assessment that dates back to 2013/14. A reset is expected at some point, based on a 'Fair Funding Review'. The overall amounts to be allocated as part of the Fair Funding Review are yet to be determined. It is therefore difficult to predict with any degree of accuracy whether the proportion of business rates retained by Maidstone will remain the same, increase or decrease.
- 5.11 The current local government funding regime gives authorities the opportunity to pool their business rates income and retain a higher share of growth as compared with a notional baseline set in 2013/14. Maidstone has been a member of the Kent Business Rates pool since 2014/15. Its 30% share of the growth arising from membership of the pool has hitherto been allocated to a reserve which is used for specific projects that form part of the Council's economic development strategy. A further 30% represents a Growth Fund, spent in consultation with Kent County Council. This has been used to support the Maidstone East development.
- 5.12 It should be noted that, when re-allocating business rates according to need, following a Fair Funding Review, the business rates baseline is likely to be reset, so all growth accumulated to that point will be reallocated between local authorities as described in paragraph 5.10 above.
- 5.13 Total projected business rates income for 2021/22, and the ways in which it is planned to deploy it, are summarised in the table below.

Table 4: Projected Business Rates Income 2021/22

	£000	
Business Rates baseline income	3,430	Included in base budget
Growth in excess of the baseline	620	Included in base budget
Pooling gain (MBC share)	349	Funds Economic
Pooling gain (MBC share)		Development projects
		Spent in consultation
Pooling gain (Growth Fund)	349	with KCC, eg on
		Maidstone East
Total	4,748	

5.14 These are budgeted amounts. The actual amounts received will be lower if Covid-19 continues to have an adverse impact on collection performance.

Revenue Support Grant

- 5.15 Maidstone no longer benefits directly from central government support in the form of Revenue Support Grant, as it is considered to have a high level of resources and low needs. In fact, Councils in this situation were due to be penalised by the government under the previous four-year funding settlement, through a mechanism to levy a 'tariff / top-up adjustment' – effectively negative Revenue Support Grant. Maidstone was due to pay negative RSG of £1.589 million in 2019/20. However, the government faced considerable pressure to waive negative RSG and removed it in the 2019/20 and subsequent Local Government Finance Settlements.
- 5.16 Any increase in overall funding for local authorities could simply be used to reverse negative RSG for those authorities where it was payable. More generally, a needs-based distribution of funding will continue to create anomalies like negative RSG, so it cannot be assumed that the threat of an adverse impact, such as Maidstone was due to experience in 2019/20, has gone away.

Conclusion

5.17 It can be seen that ongoing revenue resources are subject to uncertainty, owing to the economic environment and lack of clarity about the government's plans for funding local government. The previous section indicated that the Council's reserves, while adequate, do not leave it with a large amount of flexibility. This puts a premium on accurate forecasting and strong financial management.

6. SCENARIO PLANNING

6.1 Owing to uncertainty arising from the economic environment, and from the lack of clarity about what the government's plans for local government funding will mean for the Council, financial projections have been prepared for three different scenarios, as follows.

Favourable

There is strong economic growth, with inflation pressures contained within the government's long term target rate of 2%. This allows the Council's external income to recover to pre-Covid levels in 2022/23 and grow strongly thereafter. New house building continues at pre-Covid levels (ie around 2% growth per annum). Cost pressures are contained, allowing scope for budget growth.

Neutral

Growth is slower, with external income returning to pre-Covid levels over a period of 3-4 years. There continues to be growth in the Council Tax base, but constraints in the construction sector mean there is a slow-down for the first 2-3 years of the planning period. The Council maintains existing service levels and is able to fund inflationary increases in expenditure.

Adverse

Government measures to stimulate the economy are constrained by the economy's capacity to grow and the need to keep public expenditure under control. Capacity constraints and low economic growth compared with other national economies lead to prolonged inflation in excess of the government's 2% target. As a result, there is minimal growth in Council external income and increased cost pressures lead to spending cuts in order to ensure that statutory services are maintained.

Details of key assumptions underlying each of these scenarios are set out below.

Council Tax

- 6.2 It is assumed that the Council will take advantage of any flexibility offered by central government and will increase Council Tax up to the referendum limit, which is 2% in 2022/23. This is consistent with the Government's spending power assumptions.
- 6.3 The other key assumption regarding Council Tax is the change in the Council Tax base. The number of properties in Maidstone has grown by over 1.5% for the past four years. However, if there is a downturn in the economy, this rate of increase could fall. Moreover, Covid-19 is likely to reduce the amount of Council Tax collectible from each household. Assumptions are as follows:

	22/23	23/24
		onwards
Favourable	2.5%	2.0%
Neutral	2.0%	1.5%
Adverse	1.5%	1.0%

Business Rates

- 6.4 For 2022/23 the government is rolling forward the existing arrangements. Business rates are frozen for ratepayers but local authorities will be compensated with an increase in the business rates baseline to reflect inflation.
- 6.5 After 2023, the proportion of business rates retained by the authority is likely to be adjusted to reflect the findings of the Fair Funding Review. It is very difficult to predict what this will mean in practice. However, for the purposes of revenue projections, a number of assumptions have been made.
- 6.6 A further factor to be considered is the resetting of the government's business rates baseline. This represents the level above which the Council benefits from a share in business rates growth. It is likely that the government will reset the baseline in order to redistribute resources from those areas that have benefitted most from business rates growth in the years since the current system was introduced in 2013, to those areas that have had lower business rates growth. Accordingly, cumulative business rates growth has been removed from the projections for 2023/24, then is gradually reinstated from 2024/25.
- 6.7 Given these assumptions, the specific assumptions for business rates growth in each scenario are as follows:

	2022/	23	2023/24 onwards		
	Baseline	Local	Baseline	Local	
	growth	growth	growth	growth	
Favourable	5.0%	0.0%	3.0%	3.0%	
Neutral	2.0%	0.0%	2.0%	2.0%	
Adverse	-5.0%	-10.0%	0.0%	0.0%	

Inflation

6.8 CPI inflation is currently (December 2021) running at 4.8%. The Bank of England expects it to peak in Spring 2022 before falling back materially in the second half of the year. For the purpose of forecasting, it is assumed that the government's target rate of inflation is 2% is achieved over the medium term in the favourable and neutral scenarios. A higher rate of 3% is assumed in the adverse scenario.

Given the impact of higher rates in the short term, an additional provision of £500,000 has been built into the Strategic Revenue Projections for 2022/23 plus a further £800,000, representing approximately 2% of the Council's total annual expenditure. In this way the Council will have built in a substantial contingency without necessarily committing itself to paying higher prices at an individual service budget level.

Pay inflation

- 6.9 Pay is the Council's single biggest item of expenditure, accounting for around 50% of total costs. Although the Council sets pay rates independently of any national agreements, in practice it has to pay attention to overall public sector and local authority pay settlements, as these affect the labour market in which the Council operates. It is assumed for the first three years of the MTFS planning period that the annual increase will be 2%. An additional amount of 1% has been allowed for in pay inflation assumptions, arising from the annual cost of performance related incremental increases for staff, giving a total assumed increase of 3%.
- 6.10 Whilst the planning assumption remains a 2% pay increase, it is important that the Council continues to pay a competitive rate in order to retain and attract staff. This position is therefore under review. The Council maintains a corporate contingency budget which allows a measure of flexibility if a higher increase than 2%, or market factor supplements for in-demand roles, are required in order to keep pace with the job market.

Fees and charges

- 6.11 Fees and charges are affected by changes both in price levels and in volume. The projections imply that the level of fees and charges will increase in line with overall inflation assumptions, to the extent that the Council is able to increase them. In practice, it is not possible to increase all fees and charges by this amount as they are set by statute. Accordingly, the actual increase in income shown in the projections is 50% of the general inflation assumption in each scenario.
- 6.12 The sensitivity of fees and charges income to overall economic factors varies across different income streams. Parking income is highly sensitive, and has been very severely affected by the Covid-19 pandemic. Other sources of income, such as income from industrial property holdings, are more stable.

Contract costs

Costs are generally assumed to rise in line with inflation, but a composite rate is applied to take account of higher increases on contracts like waste collection where the growth in the number of households leads to a volume increase as well as an inflation increase. A relet of the waste contract in October 2023 is likely to lead to permanently higher contract costs.

6.13 Inflation assumptions in the base case projections, before allowing for additional contingencies, are summarised as follows.

Table 5: Inflation Assumptions

	Favourable	Neutral	Adverse	Comments
General	2.00%	2.00%	3.00%	2% is the government's target inflation rate but in reality it is likely to be higher in the short term.
Employee Costs	1.00%	2.00%	3.00%	Neutral assumption is in line with the most recent pay settlement and government inflation targets
	0.50%	1.00%	1.50%	The annual cost of performance related incremental increases for staff
Contract costs	2.00% - 5.00%	2.00% - 5.00%	2.00% - 8.00%	A composite rate is applied, reflecting different pressures on individual contracts
Fees and charges - price	2.00%	2.00%	3.00%	In line with general inflation assumptions
Fees and charges - volume	2.00%	0.00%	-2.00%	Reflects overall economic conditions

The government has said that it will compensate public sector employers for the increase in employer national insurance announced earlier in 2021. However, this does not address pressures faced by employees from increased national insurance and higher prices. Pay structures will be reviewed to consider how best to mitigate these pressures within the overall spending envelope.

Service Spend

6.14 Strategic Revenue Projections under all scenarios will take account of savings previously agreed by Council, assuming that they are still deliverable. In addition, the following potential budget pressures have been identified and will be addressed by incorporating budget growth, subject to member agreement, as part of the budget setting process.

Communities and Housing

This service area supports the corporate priority 'Housing and Communities' and specifically the objective of delivering 1,000 new affordable homes. This may require a level of revenue subsidy, which would represent budget growth.

Environment & Public Realm

A provision of $\pounds 1$ million has been built into the Strategic Revenue Projections to recognise the likely increase in waste collection costs arising from the forthcoming contract relet in October 2023.

Heritage, Culture & Leisure

The Serco leisure contract comes to an end in 2024. Depending on the scope of any new contract, budget growth may be required. The objective of making Maidstone Town Centre a thriving place may also require budget growth, eg to provide leisure and cultural activities in the town centre.

Planning Services

In addition to core development management and spatial planning services, there is a requirement for more extensive planning policies and a Town Centre Strategy.

Corporate & Shared Services

Additional expenditure is likely to be required to support the new governance structure and to meet the Council's aspirations for better quality data analysis.

6.15 The projections include provision for the revenue cost of the capital programme, comprising interest costs (2%) and provision for repayment of borrowing (2%).

Summary of Projections

6.16 A summary of the financial projections under the neutral scenario is set out in section 7.

7. **REVENUE PROJECTIONS**

- 7.1 Strategic revenue projections have been prepared based on the assumptions set out above and are summarised in table 6 below for the 'neutral' scenario. Additional growth to accommodate new pressures described in the previous section, together with any offsetting savings, are still to be included in the projections.
- 7.2 In light of the many uncertainties around future funding, it is important to note that projections like these can only represent a 'best estimate' of what will happen.

	22/23	23/24	24/25	25/26	26/27
	£m	£m	£m	£m	£m
Council Tax	18.2	18.8	19.5	20.2	20.9
Retained Business Rates	3.5	3.6	3.6	3.7	3.8
Business Rates Growth	1.2	-	0.2	0.4	0.5
Collection Fund adjustment	-0.2	-0.7	-	-	-
Budget requirement	22.7	21.7	23.3	24.3	25.2
Fees and Charges	21.9	23.3	24.5	24.9	25.4
Total Funding Available	44.6	45.0	47.8	49.2	50.6
Predicted Expenditure	43.8	47.0	48.6	49.7	50.7
Budget Surplus / (Gap)	0.8	-2.0	-0.8	-0.5	-0.1

Table 6: Strategic Revenue Projections 2022/23-2026/27

7.3 The above table shows a modest surplus in 2022/23. However, the likely impact of a business rates reset and the cost of accommodating the costs of a new waste collection contract means that a deficit is projected in 2023/24. On current projections, this deficit will reduce over the remaining term of the MTFS to achieve a broadly balanced position in 2026/27. It should be noted, however, that these figures do not incorporate growth to reflect the new pressures described in the previous section. Proposals for the relevant budget changes were considered by members at Service Committees in January 2022 and are summarised in the subsequent reports to Policy and Resources Committee and Council.

8. CAPITAL STRATEGY

- 8.1 The capital programme plays a vital part in delivering the Council's strategic plan, since long term investment plays an essential role in realising our ambitions for the borough. The cost of the capital programme is spread over the lifetime of investments, so does not have such an immediate impact on the revenue budget position. However, there are revenue consequences to the capital programme for the first time in 2019/20. The cost of borrowing is factored into the 2021/22 budget, along with a Minimum Revenue Provision which spreads the cost of loan repayments over the lifetime of an asset. The budgeted total revenue costs of the capital programme in 2020/21 amounted to £1.870 million.
- 8.2 Typically, local authorities fund capital expenditure by borrowing from the Public Works Loan Board, which offers rates that are usually more competitive than those available in the commercial sector. Prior to 2019/20, Maidstone Borough Council had not borrowed to fund its capital programme, instead relying primarily on New Homes Bonus to fund the capital programme. The cost of any borrowing is factored into the MTFS financial projections.
- 8.3 Public Works Loan Board funding has for several years offered local authorities a cheap source of finance, which has been used more and more extensively. The government has revised the terms of PWLB borrowing to ensure that local authorities use it only to invest in housing, infrastructure and public services. Given the Council's capital strategy, this should not prevent us accessing PWLB borrowing.
- 8.4 There has been a reduction of the period for which New Homes Bonus would be paid from six years to five in 2017/18 and then to four in 2019/20 and 2020/21. The government paid New Homes Bonus on a one-year only basis in 2021/22 and is likely to do so again in 2022/23. Under any new Local Government funding regime a new, unspecified mechanism for incentivising housebuilding is envisaged.
- 8.5 External funding is sought wherever possible and the Council has been successful in obtaining Government Land Release Funding for its housing developments and ERDF funding for the Kent Medical Campus Innovation Centre.
- 8.6 Funding is also available through developer contributions (S 106) and the Community Infrastructure Levy (CIL). The Community Infrastructure Levy was introduced in Maidstone in October 2018.
- 8.7 The current funding assumptions used in the programme are set out in the table below.

Table 7: Capital Programme Funding

TOTAL	49,011	27,870	17,681	19,608	14,553	128,723
External Borrowing	37,838	25,311	14,655	16,305	11,280	105,389
Internal Borrowing	3,114	336	803	1,080	1,050	6,383
Capital Grants	4,064	850	850	850	850	7,464
New Homes Bonus	3,995	1,373	1,373	1,373	1,373	9,487
	£000	£000	£000	£000	£000	£000
	21/22	22/23	23/24	24/25	25/26	Total

- 8.8 The use of New Homes Bonus to fund the capital programme arises from previous Council decisions. It could alternatively be used to fund revenue expenditure and therefore address relevant growth pressures, in particular the requirement for more extensive planning policies and a Town Centre Strategy (see paragraph 6.14 above). This would have the effect of increasing the revenue cost of funding the capital programme by £40,000 per annum for every £1 million of New Homes Bonus that was deployed in this way.
- 8.9 Under CIPFA's updated Prudential Code, the Council is now required to produce a Capital Strategy, which is intended to give an overview of how capital expenditure, capital financing and treasury management activity contribute to the provision of local public services, along with an overview of how associated risk is managed and the implications for future financial sustainability. The existing Capital Strategy was approved by Council at its meeting on 24th February 2020 and will be refreshed in February 2022.
- 8.10 The existing capital programme was approved by Council at its budget meeting on 24th February 2021. Major schemes include the following:
 - Completion of Brunswick Street and Union Street developments
 - Purchase of housing for temporary accommodation
 - Flood Action Plan
 - Mote Park Improvements
 - Further investment at the Lockmeadow Leisure Complex
 - Commercial Property Investments
 - Kent Medical Campus Innovation Centre
 - Mall Bus Station Improvements
 - Biodiversity and Climate Change.
- 8.11 A review of the schemes in the capital programme is currently under way. Proposals will be considered for new schemes to be added to the capital programme, whilst ensuring that the overall capital programme is sustainable and affordable in terms of its revenue costs.
- 8.12 In particular, the updated capital programme will reflect the Council's ambition to deliver 1,000 new affordable homes. As this implies a significant expansion of the existing capital programme, its overall affordability and the extent to which it exposes the Council to risk will be addressed in the Capital Strategy.

8.13 An updated capital programme was considered by Policy and Resources Committee in January 2022 and recommended to Council for approval.

9. CONSULTATION AND NEXT STEPS

- 9.1 Each year the Council carries out consultation as part of the development of the MTFS. A budget survey has been carried out and will be considered by Service Committees.
- 9.2 Consultation with members took place in January 2022 on the detailed budget proposals. Individual Service Committees considered the budget proposals relating to the services within their areas of responsibility.

Document History

Date	Description	Details of changes
11.11.21	Draft to Corporate	
	Leadership Team	
16.11.21	Draft to Policy &	Changes requested by CLT
	Resources Committee	
09.02.22	Final draft to Policy &	Updates to reflect Local Government Finance
	Resources Committee	Settlement and other developments.

Appendix A

Treasury Management Strategy Statement

Minimum Revenue Provision Policy Statement and Annual Investment Strategy

2022/23

INDEX

1.1	Background	4
1.2	Reporting requirements	5
1.3	Treasury Management Strategy for 2022/23	6
1.4	Training	7
1.5	Treasury management consultants	7
2	THE CAPITAL PRUDENTIAL INDICATORS 2022/23 - 2026/27	8
2.1	Capital expenditure and financing	8
2.2	The Council's borrowing need (the Capital Financing Requirement)	9
2.3	Minimum revenue provision (MRP) policy statement	9
3	BORROWING	11
3.1	Current portfolio position	11
3.2	Treasury Indicators: limits to borrowing activity	13
3.3	Prospects for interest rates	15
3.4	Borrowing strategy	19
3.5	Policy on borrowing in advance of need	20
3.6	Debt rescheduling	20
4	ANNUAL INVESTMENT STRATEGY	22
4.1	Investment policy – management of risk	22
4.2	Creditworthiness policy	24
4.3	Other limits	27
4.4	Investment strategy	28
4.5	Investment performance / risk benchmarking	29
4.6	End of year investment report	29
4.7	External fund managers	29
5	APPENDICES	30
5.1	THE CAPITAL PRUDENTIAL AND TREASURY INDICATORS 2022/23 - 2024/25	31
5.2	INTEREST RATE FORECASTS 2021-2025	32
5.3 I	ECONOMIC BACKGROUND	33
5.4	TREASURY MANAGEMENT PRACTICE (TMP1) – CREDIT AND COUNTERPARTY RISK MANAGEMENT	41
5.5	APPROVED COUNTRIES FOR INVESTMENTS	46
5.6	TREASURY MANAGEMENT SCHEME OF DELEGATION	47
5.7	THE TREASURY MANAGEMENT ROLE OF THE SECTION 151 OFFICER	48

1.INTRODUCTION

2021 revised CIPFA Treasury Management Code and Prudential Code – changes which will impact on future TMSS/AIS reports and the risk management framework

CIPFA published the revised codes on 20th December 2021 and has stated that formal adoption is not required until the 2023/24 financial year. This Council has to have regard to these codes of practice when it prepares the Treasury Management Strategy Statement and Annual Investment Strategy, and also related reports during the financial year, which are taken to Full Council for approval.

The revised codes will have the following implications:

- a requirement for the Council to adopt a new debt liability benchmark treasury indicator to support the financing risk management of the capital financing requirement;
- clarify what CIPFA expects a local authority to borrow for and what they do not view as appropriate. This will include the requirement to set a proportionate approach to commercial and service capital investment;
- address ESG issues within the Capital Strategy;
- require implementation of a policy to review commercial property, with a view to divest where appropriate;
- create new Investment Practices to manage risks associated with non-treasury investment (similar to the current Treasury Management Practices);
- ensure that any long term treasury investment is supported by a business model;
- a requirement to effectively manage liquidity and longer term cash flow requirements;
- amendment to TMP1 to address ESG policy within the treasury management risk framework;
- amendment to the knowledge and skills register for individuals involved in the treasury management function - to be proportionate to the size and complexity of the treasury management conducted by each council;
- a new requirement to clarify reporting requirements for service and commercial investment, (especially where supported by borrowing/leverage).

In addition, all investments and investment income must be attributed to one of the following three purposes: -

Treasury management

Arising from the organisation's cash flows or treasury risk management activity, this type of investment represents balances which are only held until the cash is required for use. Treasury investments may also arise from other treasury risk management activity which seeks to prudently manage the risks, costs or income relating to existing or forecast debt or treasury investments.

Service delivery

Investments held primarily and directly for the delivery of public services including housing, regeneration and local infrastructure. Returns on this category of investment which are funded by borrowing are permitted only in cases where the income is "either related to the financial viability of the project in question or otherwise incidental to the primary purpose".

Commercial return

Investments held primarily for financial return with no treasury management or direct service provision purpose. Risks on such investments should be proportionate to a council's financial capacity – i.e., that 'plausible losses' could be absorbed in budgets or reserves without unmanageable detriment to local services. An authority must not borrow to invest primarily for financial return.

As this Treasury Management Strategy Statement and Annual Investment Strategy deals solely with treasury management investments, the categories of service delivery and commercial investments will be dealt with as part of the Capital Strategy report. However, as investments in commercial property have implications for cash balances managed by the treasury team, it will be for each authority to determine whether they feel it is relevant to add a high level summary of the impact that commercial investments have, or may have, if it is planned to liquidate such investments within the three year time horizon of this report, (or a longer time horizon if that is felt appropriate).

Members will be updated on how all these changes will impact our current approach and any changes required will be formally adopted within the 2023/24 TMSS report.

1.1 Background

The Council is required to operate a balanced budget, which broadly means that cash raised during the year will meet cash expenditure. Part of the treasury management operation is to ensure that this cash flow is adequately planned, with cash being available when it is needed. Surplus monies are invested in low-risk counterparties or instruments commensurate with the Council's low risk appetite, providing adequate liquidity initially before considering investment return. The second main function of the treasury management service is the funding of the Council's capital plans. These capital plans provide a guide to the borrowing need of the Council, essentially the longer-term cash flow planning, to ensure that the Council can meet its capital spending obligations. This management of longer-term cash may involve arranging long or short-term loans or using longer-term cash flow surpluses. On occasion, when it is prudent and economic, any debt previously drawn may be restructured to meet Council risk or cost objectives.

The contribution the treasury management function makes to the authority is critical, as the balance of debt and investment operations ensure liquidity or the ability to meet spending commitments as they fall due, either on day-today revenue or for larger capital projects. The treasury operations will see a balance of the interest costs of debt and the investment income arising from cash deposits affecting the available budget. Since cash balances generally result from reserves and balances, it is paramount to ensure adequate security of the sums invested, as a loss of principal will in effect result in a loss to the General Fund Balance.

CIPFA defines treasury management as:

"The management of the local authority's borrowing, investments and cash flows, its banking, money market and capital market transactions; the effective control of the risks associated with those activities; and the pursuit of optimum performance consistent with those risks."

Whilst any commercial initiatives or loans to third parties will impact on the treasury function, these activities are generally classed as non-treasury activities, (arising usually from capital expenditure), and are separate from the day-to-day treasury management activities.

1.2 Reporting requirements

1.2.1 Capital Strategy

The CIPFA 2017 Prudential and Treasury Management Codes require all local authorities to prepare a capital strategy report which will provide the following:

- a high-level long-term overview of how capital expenditure, capital financing and treasury management activity contribute to the provision of services
- an overview of how the associated risk is managed
- the implications for future financial sustainability

The aim of this capital strategy is to ensure that all elected members on the full council fully understand the overall long-term policy objectives and resulting capital strategy requirements, governance procedures and risk appetite.

The Council is currently required to receive and approve, as a minimum, three main treasury reports each year, which incorporate a variety of policies, estimates and actuals.

- **a. Prudential and treasury indicators and treasury strategy** (this report) The first, and most important report is forward looking and covers:
 - the capital plans, (including prudential indicators);

1.2.2 Treasury Management reporting

- a minimum revenue provision (MRP) policy, (how residual capital expenditure is charged to revenue over time);
- the treasury management strategy, (how the investments and borrowings are to be organised), including treasury indicators; and
- an investment strategy, (the parameters on how investments are to be managed).
- **b.** A mid-year treasury management report This is primarily a progress report and will update members on the capital position, amending prudential indicators as necessary, and whether any policies require revision.
- **c. An annual treasury report** This is a backward-looking review document and provides details of a selection of actual prudential and treasury indicators and actual treasury operations compared to the estimates within the strategy.

A quarterly update on the Council's treasury management position is also provided as part of the budget monitoring reports presented to Policy & Resources Committee.

1.3 Treasury Management Strategy for 2022/23

The strategy for 2022/23 covers two main areas:

Capital issues

- the capital expenditure plans and the associated prudential indicators;
- the minimum revenue provision (MRP) policy.

Treasury management issues

- the current treasury position;
- treasury indicators which limit the treasury risk and activities of the Council;
- prospects for interest rates;
- the borrowing strategy;
- policy on borrowing in advance of need;
- debt rescheduling;
- the investment strategy;

- creditworthiness policy; and
- the policy on use of external service providers.

These elements cover the requirements of the Local Government Act 2003, DLUHC Investment Guidance, DLUHC MRP Guidance, the CIPFA Prudential Code and the CIPFA Treasury Management Code.

1.4 Training

The CIPFA Code requires the responsible officer to ensure that members with responsibility for treasury management receive adequate training in treasury management. This especially applies to members responsible for scrutiny. Training has been planned for Members prior to the Audit Governance and Standards Committee meeting on the 17th January 2022. The Council's Treasury Advisors, Link Asset Services, will be providing this training with reference to this Strategy.

Staff regularly attend training courses, seminars and conferences provided by the Council's Treasury Consultants and CIPFA. Relevant staff are also encouraged to study professional qualifications delivered by CIPFA, the Association of Corporate Treasurers and other appropriate organisations.

Staff training needs are assessed regularly both as part of the appraisal process and when the responsibilities of individual members of staff change.

1.5 Treasury management consultants

The Council uses Link Group, Treasury solutions as its external treasury management advisors.

The Council recognises that responsibility for treasury management decisions remains with the organisation at all times and will ensure that undue reliance is not placed upon the services of our external service providers. All decisions will be undertaken with regards to all available information, including, but not solely, our treasury advisers.

It also recognises that there is value in employing external providers of treasury management services in order to acquire access to specialist skills and resources. The Council will ensure that the terms of their appointment and the methods by which their value will be assessed are properly agreed and documented and subjected to regular review.

2 THE CAPITAL PRUDENTIAL INDICATORS 2022/23 – 2026/27

The Council's capital expenditure plans are the key driver of treasury management activity. The output of the capital expenditure plans is reflected in the prudential indicators, which are designed to assist members' overview and confirm capital expenditure plans.

2.1 Capital expenditure and financing

This prudential indicator is a summary of the Council's capital expenditure plans, both those agreed previously, and those forming part of this budget cycle. Members are asked to approve the capital expenditure forecasts:

2021/22	2022/23	2023/24	2024/25	2025/26	2026/27
£m	£m	£m	£m	£m	£m
33.179	27.530	31.099	51.404	53.572	69.738

The Council does not currently have any investments in property that are considered to be purely commercial in nature. Acquisitions are limited to properties situated within the borough, with the intention of supporting the local community, housing and regeneration objectives rather than for the exclusive purpose of generating profits. All property investments are therefore classified as general fund capital projects and are included within the above figures.

The Council may potentially lend money to its subsidiaries, its suppliers, local businesses, local charities, housing associations, local residents and its employees to support local public services and stimulate local economic growth. However, there are no future plans to do this.

Other long-term liabilities - The above financing need excludes other long-term liabilities, such as PFI and leasing arrangements that already include borrowing instruments. This include the financial obligation to Serco Pasia for the leisure Centre.

The table below summarises the above capital expenditure plans and how these plans are being financed by capital or revenue resources. Any shortfall of resources results in a funding borrowing need.

Financing of capital expenditure £m	2021/22	2022/23	2023/24	2024/25	2025/26	2026/27
Capital grants	3.364	1.500	0.800	0.800	0.800	0.800
Capital reserves	0.000	0.000	0.000	0.000	0.000	0.000
Revenue	3.884	3.216	0.373	0.373	0.373	0.373
Net financing need for the year	25.931	22.814	29.926	50.231	52.399	68.565

2.2 The Council's borrowing need (the Capital Financing Requirement)

The second prudential indicator is the Council's Capital Financing Requirement (CFR). The CFR is simply the total historic outstanding capital expenditure which has not yet been paid for from either revenue or capital resources. It is essentially a measure of the Council's indebtedness and so its underlying borrowing need. Any capital expenditure above, which has not immediately been paid for through a revenue or capital resource, will increase the CFR.

The CFR does not increase indefinitely, as the minimum revenue provision (MRP) is a statutory annual revenue charge which broadly reduces the indebtedness in line with each asset's life, and so charges the economic consumption of capital assets as they are used.

The CFR includes any other long-term liabilities (e.g., PFI schemes, finance leases). Whilst these increase the CFR, and therefore the Council's borrowing requirement, these types of schemes include a borrowing facility by the PFI, PPP lease provider and so the Council is not required to separately borrow for these schemes. The Council currently has £2.01m relating to Serco Pasia within the CFR.

£m	2021/22	2022/23	2023/24	2024/25	2025/26	2026/27				
۶.III	Estimate	Estimate	Estimate	Estimate	Estimate	Estimate				
Capital Financing Re										
Total CFR										
Movement in CFR	25.582	20.890	27.138	46.666	47.673	62.956				

The Council is asked to approve the CFR projections below:

Movement in CFR re	Movement in CFR represented by											
Net financing need for the year	25.931	22.814	29.926	50.231	52.399	68.565						
Less MRP/VRP and other financing movements	-0.349	-1.924	-2.788	-3.565	-4.726	-5.609						
Movement in CFR	25.582	20.890	27.138	46.666	47.673	62.956						

2.3 Minimum revenue provision (MRP) policy statement

The Council is required to pay off an element of the accumulated General Fund capital spend each year (the CFR) through a revenue charge (the minimum revenue provision - MRP), although it is also allowed to undertake additional voluntary payments if required (voluntary revenue provision - VRP).

DLUHC regulations have been issued which require the full Council to approve **an MRP Statement** in advance of each year. The Council is recommended to approve the following MRP Statement

For capital expenditure incurred before 1.4.08 or which in the future will be Supported Capital Expenditure, the MRP policy will be:

• **Existing practice** - MRP will follow the existing practice outlined in former DLUHC regulations.

These options provide for an approximate 4% reduction in the borrowing need (CFR) each year.

From 1 April 2008 for all unsupported borrowing (including PFI and finance leases) the MRP policy will be:

Asset life method – MRP will be based on the estimated life of the assets, in accordance with the regulations (this option must be applied for any expenditure capitalised under a Capitalisation Direction)

These options provide for a reduction in the borrowing need over approximately the asset's life. Building asset life is estimated to be 50 years, refurbishment works are over 10 years and the Mote Park Dam works over 25 years. Most other projects are over 5 years.

Repayments included in annual PFI, or finance leases are applied as MRP. MRP on the Serco Pasia Financial Commitment is based on the life of the contract.

3 BORROWING

The capital expenditure plans set out in Section 2 provide details of the service activity of the Council. The treasury management function ensures that the Council's cash is organised in accordance with the relevant professional codes, so that sufficient cash is available to meet this service activity and the Council's capital strategy. This will involve both the organisation of the cash flow and, where capital plans require, the organisation of appropriate borrowing facilities. The strategy covers the relevant treasury / prudential indicators, the current and projected debt positions and the annual investment strategy.

3.1 Current portfolio position

The overall borrowing portfolio as at 31st December 2021 is shown below.

Date	Ref	Lender	Amount £m	Rate %	Start	End
20/08/2021	078	Middlesbrough Teeside Pension Fund	4.000	0.08	20/08/2021	19/08/2022
11/11/2021	080	Public Works Loans Board	2.000	1.73	11/11/2021	11/11/2071
30/12/2021	081	Public Works Loans Board	3.000	1.56	30/12/2021	30/12/2071
		TOTAL	9.000			

The Council's forward projections for borrowing are summarised below. The table shows the actual external debt, against the underlying capital borrowing need, (the Capital Financing Requirement - CFR), highlighting any over or under borrowing.

Comp.	2021/22	2022/23	2023/24	2024/25	2025/26	2026/27	
£m	Forecast	Estimate	Estimate	Estimate	Estimate	Estimate	
External Debt							
Debt at 1 April	11.000	26.602	47.187	73.550	118.849	165.163	
Expected change in Debt	15.582	20.554	26.335	45.586	46.623	61.906	
Other long-term liabilities (OLTL)	2.010	1.473	0.905	0.309	0.000	0.000	
Expected change in OLTL	-0.517	-0.537	-0.568	-0.596	-0.309	0.000	
Actual gross debt at 31 March	28.075	48.092	73.859	118.849	165.163	227.069	
The Capital Financing Requirement	75.093	95.983	123.121	169.786	217.459	280.414	
Under / (over) borrowing	47.018	47.891	49.262	50.938	52.296	53.346	

Within the range of prudential indicators there are a number of key indicators to ensure that the Council operates its activities within welldefined limits. One of these is that the Council needs to ensure that its gross debt does not, except in the short term, exceed the total of the CFR in the preceding year plus the estimates of any additional CFR for 2022/23 and the following two financial years. This allows some flexibility for limited early borrowing for future years but ensures that borrowing is not undertaken for revenue or speculative purposes.

The Director of Finance and Business Improvement reports that the Council complied with this prudential indicator in the current year and does not envisage difficulties for the future. This view takes into account current commitments, existing plans, and the proposals in this budget report.

3.2 Treasury Indicators: limits to borrowing activity

The operational boundary. This is the limit beyond which external debt is not normally expected to exceed. In most cases, this would be a similar figure to the CFR, but may be lower or higher depending on the levels of actual debt and the ability to fund under-borrowing by other cash resources.

	2021/22 £m	2022/23 £m	2023/24 £m	2024/25 £m	2025/26 £m	2026/27 £m
Ext Borrowing	30.582	57.136	83.471	129.056	175.679	237.585
Other LT Liab	2.010	1.473	0.905	0.309	0.000	0.000
Total	32.592	58.609	84.376	129.365	175.679	237.585

Operational Boundary

The authorised limit for external debt. This is a key prudential indicator and represents a control on the maximum level of borrowing. This represents a legal limit beyond which external debt is prohibited, and this limit needs to be set or revised by the full Council. It reflects the level of external debt which, while not desired, could be afforded in the short term, but is not sustainable in the longer term.

- 1. This is the statutory limit determined under section 3 (1) of the Local Government Act 2003. The Government retains an option to control either the total of all councils' plans, or those of a specific council, although this power has not yet been exercised.
- 2. The Council is asked to approve the following authorised limit:

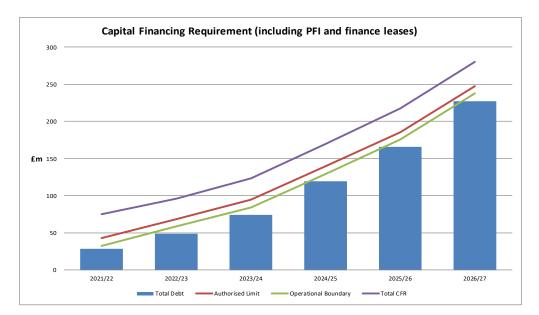
Authorised Limit for External Debt

	2021/22 £m	2022/23 £m	2023/24 £m	2024/25 £m	2025/26 £m	2026/27 £m
Ext Borrowing	40.582	67.136	93.471	139.056	185.679	247.585
Other LT Liab	2.010	1.473	0.905	0.309	0.000	0.000
Total	42.592	68.609	94.376	139.365	185.679	247.585

The graph below forecasts the Council's debt profile, Operational Boundary and Authorised Limit remains below its CFR.

PRUDENTIAL INDICATORS GRAPH

CAPITAL FINANC	ING REQ	UIREME	NT inclu	ding PFI	and fina	nce leas
	Est	Est	Est	Est	Est	Est
	2021/22	2022/23	2023/24	2024/25	2025/26	2026/27
	£m	£m	£m	£m	£m	£m
GF CFR	75.1	96.0	123.1	169.8	217.5	280.4
Total CFR	75.1	96.0	123.1	169.8	217.5	280.4
External Borrowing	26.6	47.1	73.5	119.1	165.7	227.6
Other long term liabilities	2.0	1.5	0.9	0.3	0.0	0.0
Total Debt	28.6	48.6	74.4	119.4	165.7	227.6
Authorised Limit	42.6	68.6	94.4	139.4	185.7	247.6
Operational Boundary	32.6	58.6	84.4	129.4	175.7	237.6



3.3 Prospects for interest rates

The Council has appointed Link Group as its treasury advisor and part of their service is to assist the Council to formulate a view on interest rates. Link provided the following forecasts on 20th December 2021. These are forecasts for certainty rates, gilt yields plus 80 bps.

Link Group Interest Ra	Dec-21	20.12.21 Mar-22	Jun-22	Sep-22	Dec-22	Mar-23	Jun-23	Sep-23	Dec-23	Mar-24	Jun-24	Sep-24	Dec-24	Mar-25
BANK RATE	0.25	0.25	0.50	0.50	0.50	0.75	0.75	0.75	0.75	1.00	1.00	1.00	1.00	1.25
3 month ave earnings	0.20	0.30	0.50	0.50	0.60	0.70	0.80	0.90	0.90	1.00	1.00	1.00	1.00	1.00
6 month ave earnings	0.40	0.50	0.60	0.60	0.70	0.80	0.90	1.00	1.00	1.10	1.10	1.10	1.10	1.10
12 month ave earnings	0.70	0.70	0.70	0.70	0.80	0.90	1.00	1.10	1.10	1.20	1.20	1.20	1.20	1.20
5 yr PWLB	1.40	1.50	1.50	1.60	1.60	1.70	1.80	1.80	1.80	1.90	1.90	1.90	2.00	2.00
10 yr PWLB	1.60	1.70	1.80	1.80	1.90	1.90	2.00	2.00	2.00	2.10	2.10	2.10	2.20	2.30
25 yr PWLB	1.80	1.90	2.00	2.10	2.10	2.20	2.20	2.20	2.30	2.30	2.40	2.40	2.50	2.50
50 yr PWLB	1.50	1.70	1.80	1.90	1.90	2.00	2.00	2.00	2.10	2.10	2.20	2.20	2.30	2.30

Additional notes by Link on this forecast table: -

- LIBOR and LIBID rates will cease from the end of 2021. Work is currently progressing to replace LIBOR with a rate based on SONIA (Sterling Overnight Index Average). In the meantime, our forecasts are based on expected average earnings by local authorities for 3 to 12 months.
- Our forecasts for average earnings are averages i.e., rates offered by individual banks may differ significantly from these averages, reflecting their different needs for borrowing short term cash at any one point in time.

The coronavirus outbreak has done huge economic damage to the UK and to economies around the world. After the Bank of England took emergency action in March 2020 to cut Bank Rate to 0.10%, it left Bank Rate unchanged until the recent meeting in December 2021.

Our forecast for Bank Rate includes four increases, one in quarter 2 of 2022 to 0.50%, then quarter 1 of 2023 to 0.75%, quarter 1 of 2024 to 1.00% and, finally, one in quarter 1 of 2025 to 1.25%.

Significant risks to the forecasts

- **Labour and supply shortages** prove more enduring and disruptive and depress economic activity.
- **Mutations** of the virus render current vaccines ineffective, and tweaked vaccines to combat these mutations are delayed, resulting in further national lockdowns or severe regional restrictions.
- **The Monetary Policy Committee** acts too quickly, or too far, over the next three years to raise Bank Rate and causes UK economic growth, and increases in inflation, to be weaker than we currently anticipate.
- **The Monetary Policy Committee** tightens monetary policy too late to ward off building inflationary pressures.

- The Government acts too quickly to cut expenditure to balance the national budget.
- **UK / EU trade arrangements** if there was a major impact on trade flows and financial services due to complications or lack of cooperation in sorting out significant remaining issues.
- **German general election** in September 2021. Germany faces months of uncertainty while a new coalition government is cobbled together after the indecisive result of the election. Once that coalition is formed, Angela Merkel's tenure as Chancellor will end and will leave a hole in overall EU leadership.
- Longer term US treasury yields rise strongly and pull gilt yields up higher than forecast.
- **Major stock markets** e.g., in the US, become increasingly judged as being over-valued and susceptible to major price corrections. Central banks become increasingly exposed to the "moral hazard" risks of having to buy shares and corporate bonds to reduce the impact of major financial market selloffs on the general economy.
- **Geopolitical risks,** for example in Iran, North Korea, but also in Europe and Middle Eastern countries; on-going global power influence struggles between Russia/China/US. These could lead to increasing safe-haven flows.

The balance of risks to the UK economy: -

• The overall balance of risks to economic growth in the UK is now to the downside, including residual risks from Covid and its variants - both domestically and their potential effects worldwide.

Forecasts for Bank Rate

We are not expecting Bank Rate to go up fast after the initial rate rise; our view is that the supply potential of the economy has not taken a major hit during the pandemic: it should, therefore, be able to cope well with meeting demand after supply shortages subside over the next year, without causing inflation to remain elevated in the medium-term, or to inhibit inflation from falling back towards the MPC's 2% target after the spike up to 5%. We are, therefore, forecasting four increases in Bank Rate over the forecast period to March 2025, ending at 1.25%. However, we are far from confident that these forecasts will not need changing within a relatively short timeframe for the following reasons: -

• We do not know how severe an impact Omicron could have on the economy and whether there will be another lockdown or similar and, if there is, whether there would be significant fiscal support from the Government for businesses and jobs.

- There were already increasing grounds for viewing the economic recovery as running out of steam during the autumn and now into the winter. And then along came Omicron to pose a significant downside threat to economic activity. This could lead into stagflation, or even into recession, which would then pose a dilemma for the MPC as to whether to focus on combating inflation or supporting economic growth through keeping interest rates low.
- Will some current key supply shortages spill over into causing economic activity in some sectors to take a significant hit?
- Rising gas and electricity prices in October and next April and increases in other prices caused by supply shortages and increases in taxation next April, are already going to deflate consumer spending power without the MPC having to take any action on Bank Rate to cool inflation.
- On the other hand, consumers are sitting on over £160bn of excess savings left over from the pandemic so when will they spend this sum, in part or in total?
- It looks as if the economy coped well with the end of furlough on 30th September. It is estimated that there were around 1 million people who came off furlough then and there was not a huge spike up in unemployment. The other side of the coin is that vacancies have been hitting record levels so there is a continuing acute shortage of workers. This is a potential danger area if this shortage drives up wages which then feed through into producer prices and the prices of services i.e., a second-round effect that the MPC would have to act against if it looked like gaining significant momentum.
- We also recognise there could be further nasty surprises on the Covid front beyond the Omicron mutation.
- If the UK invokes article 16 of the Brexit deal over the dislocation in trading arrangements with Northern Ireland, this has the potential to end up in a no-deal Brexit. Link Group Interest Rate Forecast
- In summary, with the high level of uncertainty prevailing on several different fronts, we expect to have to revise our forecasts again in line with whatever the new news is. It should also be borne in mind that Bank Rate being cut to 0.25% and then to 0.10%, were emergency measures to deal with the Covid crisis hitting the UK in March 2020. At any time, the MPC could decide to simply take away such emergency cuts on no other grounds than they are no longer warranted, and as a step forward in the return to normalisation. In addition, any Bank Rate under 1% is both highly unusual and highly supportive of economic growth.

Forecasts for PWLB rates and gilt and treasury yields

Gilt yields. Since the start of 2021, we have seen a lot of volatility in gilt yields, and hence PWLB rates. Our forecasts show a steady, but slow, rise in both Bank Rate and gilt yields during the forecast period to March 2025 but there will doubtless be a lot of unpredictable volatility during this forecast period. While monetary policy in the UK will have a major impact on gilt yields, there is also a need to consider the potential impact that rising treasury yields in America could have on our gilt yields. As an average since 2011, there has been a 75% correlation between movements in US 10-year treasury yields and UK 10- year gilt yields. This is a significant UPWARD RISK exposure to our forecasts for longer term PWLB rates. However, gilt yields and treasury yields do not always move in unison. US treasury yields. During the first part of the year, US President Biden's, and the Democratic party's, determination to push through a \$1.9trn (equivalent to 8.8% of GDP) fiscal boost for the US economy as a recovery package from the Covid pandemic was what unsettled financial markets. However, this was in addition to the \$900bn support package already passed in December 2020. This was then followed by additional Democratic ambition to spend \$1trn on infrastructure, which has just been passed by both houses, and an even larger sum on an American families plan over the next decade; this is still caught up in Democrat / Republican haggling. Financial markets were alarmed that all this stimulus was happening at a time when: -

1. A fast vaccination programme had enabled a rapid opening up of the economy during 2021.

2. The economy was growing strongly during the first half of 2021 although it has weakened overall during the second half.

3. It started from a position of little spare capacity due to less severe lockdown measures than in many other countries.

4. And the Fed was still providing substantial stimulus through monthly QE purchases during 2021. It was not much of a surprise that a combination of these factors would eventually cause an excess of demand in the economy which generated strong inflationary pressures. This has eventually been recognised by the Fed at its recent December meeting with an aggressive response to damp inflation down during 2022 and 2023. At its 3rd November Fed meeting, the Fed decided to make a start on tapering its \$120bn per month of QE purchases so that they ended next June. However, at its 15th December meeting it doubled the pace of tapering so that they will end all purchases in February. These purchases are currently acting as downward pressure on treasury yields and so it would be expected that Treasury yields will rise over the taper period, all other things being equal. It also forecast that it expected there would be three rate rises in 2022 of 0.25% from near zero currently, followed by three in 2023 and two in 2024, taking rates back above 2% to a neutral level for monetary policy. There are also possible **DOWNSIDE RISKS** from the huge sums of cash that the UK populace have saved during the pandemic; when savings accounts earn little interest, it is likely that some of this cash mountain could end up being invested in bonds and so push up demand for bonds and support their prices i.e., this would help to keep their yields down. How this will interplay with the Bank of England eventually getting

round to not reinvesting maturing gilts and then later selling gilts, will be interesting to monitor.

Gilt yields and PWLB rates

The general situation is for volatility in bond yields to endure as investor fears and confidence ebb and flow between favouring relatively more "risky" assets i.e., equities, or the safe haven of government bonds. The overall longer-run trend is for gilt yields and PWLB rates to rise.

There is likely to be exceptional volatility and unpredictability in respect of gilt yields and PWLB rates due to the following factors: -

- How strongly will changes in gilt yields be correlated to changes in US treasury yields?
- Will the Fed take action to counter increasing treasury yields if they rise beyond a yet unspecified level?
- Would the MPC act to counter increasing gilt yields if they rise beyond a yet unspecified level?
- How strong will inflationary pressures turn out to be in both the US and the UK and so impact treasury and gilt yields?
- How will central banks implement their new average or sustainable level inflation monetary policies?
- How well will central banks manage the withdrawal of QE purchases of their national bonds i.e., without causing a panic reaction in financial markets as happened in the "taper tantrums" in the US in 2013?
- Will exceptional volatility be focused on the short or long-end of the yield curve, or both?

Our forecasts are also predicated on an assumption that there is no breakup of the Eurozone or EU within our forecasting period, despite the major challenges that are looming up, and that there are no major ructions in international relations, especially between the US and Russia / China / North Korea and Iran, which have a major impact on international trade and world GDP growth.

3.4 Borrowing strategy

The Council is currently maintaining an under-borrowed position. This means that the capital borrowing need, (the Capital Financing Requirement), has not been fully funded with loan debt as cash supporting the Council's reserves, balances and cash flow has been used as a temporary measure. This strategy is prudent as investment returns are low and counterparty risk is still an issue that needs to be considered.

Against this background and the risks within the economic forecast, caution will be adopted with the 2022/23 treasury operations. The Director of Finance will monitor interest rates in financial markets and adopt a pragmatic approach to changing circumstances:

• if it was felt that there was a significant risk of a sharp FALL in borrowing rates, then borrowing will be postponed.

 if it was felt that there was a significant risk of a much sharper RISE in borrowing rates than that currently forecast, perhaps arising from an acceleration in the rate of increase in central rates in the USA and UK, an increase in world economic activity, or a sudden increase in inflation risks, then the portfolio position will be re-appraised. Most likely, fixed rate funding will be drawn whilst interest rates are lower than they are projected to be in the next few years.

The Director of Finance & Business Improvement may look to procure forward borrowing terms ahead of requiring funding for the capital programme. This is to lock into preferential rates in case of future rate rises.

Any decisions will be reported to the Audit, Governance and Standards Committee at the next available opportunity.

3.5 Policy on borrowing in advance of need

The Council will not borrow more than or in advance of its needs purely in order to profit from the investment of the extra sums borrowed. Any decision to borrow in advance will be within forward approved Capital Financing Requirement estimates and will be considered carefully to ensure that value for money can be demonstrated and that the Council can ensure the security of such funds.

Risks associated with any borrowing in advance activity will be subject to prior appraisal and subsequent reporting through the mid-year or annual reporting mechanism.

3.6 Debt rescheduling

Due to the recent reduction in longer term borrowing rates, the Council has been looking to transfer its short term borrowing into longer term through the PWLB. These rates will be monitored throughout the year in case of changes to interest rates and/or the Council's financial situation.

3.7 New financial institutions as a source of borrowing and / or types of borrowing

Currently the PWLB Certainty Rate is set at gilts + 80 basis points for both HRA and non-HRA borrowing. However, consideration may still need to be given to sourcing funding from the following sources for the following reasons:

- Local authorities (primarily shorter dated maturities out to 3 years or so still cheaper than the Certainty Rate).
- Financial institutions (primarily insurance companies and pension funds but also some banks, out of forward dates where the

objective is to avoid a "cost of carry" or to achieve refinancing certainty over the next few years).

Our advisors will keep us informed as to the relative merits of each of these alternative funding sources.

3.8 Approved sources of long- and short-term borrowing

On Balance Sheet	Fixed	Variable
PWLB Municipal bond agency Local authorities Banks Pension funds Insurance companies UK Infrastructure Bank	• • • •	• • • •
Market (long-term) Market (temporary) Market (LOBOs) Stock issues	• • •	• • •
Local temporary Local Bonds Local authority bills Negotiable Bonds	• • •	•
Internal (capital receipts & revenue balances) Commercial Paper Medium Term Notes Finance leases	• • •	•

4 ANNUAL INVESTMENT STRATEGY

4.1 Current Investment Portfolio

The overall investment portfolio as at 31st December 2021 is shown below.

Counterparty	Type of Investment	Principal	Start	Maturity	Rate of
		£	Date	Date	Return
Handelsbanken	Call account	5,000,000			0.20%
Goldman Sachs International Bank	Call account	2,000,000			0.23%
Lloyds Bank Plc	Call account	1,000,000			0.05%
Lloyds Bank Plc	Call account	2,300,000			0.01%
Santander Bank Plc	Call account	5,000,000			0.55%
HSBC Bank Plc	Call account	5,000,000			0.05%
Aberdeen Standard Liquidity Fund Sterling Fund CCLA Public Sector Depost	Money Market Fund	10,000,000			0.05%
Fund Federated Hermes Short-	Money Market Fund	10,000,000			0.08%
Term Sterling Prime Fund	Money Market Fund	7,290,000			0.03%
Landesbank Hessen Thuringen Girozentrale	Fixed Term Deposit	2,000,000	#######	######	0.43%
Landesbank Hessen Thuringen Girozentrale	Fixed Term Deposit	3,000,000	#######	######	0.18%
Goldman Sachs International Bank	Fixed Term Deposit	3,000,000	#######	######	0.37%

Iotal Investments 55,590,000

4.2 Investment policy – management of risk

The Department of Levelling Up, Housing and Communities (DLUHC - this was formerly the Ministry of Housing, Communities and Local Government (MHCLG)) and CIPFA have extended the meaning of 'investments' to include both financial and non-financial investments. This report deals solely with treasury (financial) investments, (as managed by the treasury management team). Non-financial investments, essentially the purchase of income yielding assets, are covered in the Capital Strategy, (a separate report).

The Council's investment policy has regard to the following: -

DLUHC's Guidance on Local Government Investments ("the Guidance")

- CIPFA Treasury Management in Public Services Code of Practice and Cross Sectoral Guidance Notes 2017 ("the Code")
- CIPFA Treasury Management Guidance Notes 2018

The Council's investment priorities will be security first, portfolio liquidity second and then yield, (return). The Council will aim to achieve the optimum return (yield) on its investments commensurate with proper levels of security and liquidity and with the Council's risk appetite. In the current economic climate, it is considered appropriate to keep investments short term to cover cash flow needs. However, where appropriate (from an internal as well as external perspective), the Council will also consider the value available in periods up to 12 months with high credit rated financial institutions, as well as wider range fund options.

The above guidance from the DLUHC and CIPFA places a high priority on the management of risk. This authority has adopted a prudent approach to managing risk and defines its risk appetite by the following means: -

- 1. Minimum acceptable **credit criteria** are applied in order to generate a list of highly creditworthy counterparties. This also enables diversification and thus avoidance of concentration risk. The key ratings used to monitor counterparties are the short term and longterm ratings.
- 2. Other information: ratings will not be the sole determinant of the quality of an institution; it is important to continually assess and monitor the financial sector on both a micro and macro basis and in relation to the economic and political environments in which institutions operate. The assessment will also take account of information that reflects the opinion of the markets. To achieve this consideration the Council will engage with its advisors to maintain a monitor on market pricing such as "credit default swaps" and overlay that information on top of the credit ratings.
- 3. **Other information sources** used will include the financial press, share price and other such information pertaining to the financial sector in order to establish the most robust scrutiny process on the suitability of potential investment counterparties.
- 4. This authority has defined the list of **types of investment instruments** that the treasury management team are authorised to use. There are two lists in appendix 5.4 under the categories of 'specified' and 'non-specified' investments.
 - **Specified investments** are those with a high level of credit quality and subject to a maturity limit of one year or have less than a year left to run to maturity if originally, they were classified as being non-specified investments solely due to the maturity period exceeding one year.
 - **Non-specified investments** are those with less high credit quality, may be for periods in excess of one year, and/or are more

24

complex instruments which require greater consideration by members and officers before being authorised for use.

- 5. **Lending limits**, (amounts and maturity), for each counterparty will be set through applying the matrix table in paragraph 4.3.
- 6. **Transaction limits** are set for each type of investment in 4.3.
- 7. This authority will set a limit for its investments which are invested for **longer than 365 days**, (see paragraph 4.4).
- 8. Investments will only be placed with counterparties from countries with a specified minimum **sovereign rating**, (see paragraph 4.4).
- 9. This authority has engaged **external consultants**, (see paragraph 1.5), to provide expert advice on how to optimise an appropriate balance of security, liquidity and yield, given the risk appetite of this authority in the context of the expected level of cash balances and need for liquidity throughout the year.
- 10.All investments will be denominated in **sterling**.
- 11.As a result of the change in accounting standards for 2022/23 under IFRS 9, this authority will consider the implications of investment instruments which could result in an adverse movement in the value of the amount invested and resultant charges at the end of the year to the General Fund. (In November 2018, the MHCLG, concluded a consultation for a temporary override to allow English local authorities time to adjust their portfolio of all pooled investments by announcing a statutory override to delay implementation of IFRS 9 for five years ending 31.3.23.

However, this authority will also pursue **value for money** in treasury management and will monitor the yield from investment income against appropriate benchmarks for investment performance, (see paragraph 4.5). Regular monitoring of investment performance will be carried out during the year.

Changes in risk management policy from last year.

The above criteria are unchanged from last year.

4.3 Creditworthiness policy

This Council applies the creditworthiness service provided by the Link Group. This service employs a sophisticated modelling approach utilising credit ratings from the three main credit rating agencies - Fitch, Moody's and Standard & Poor's. The credit ratings of counterparties are supplemented with the following overlays:

- "watches" and "outlooks" from credit rating agencies;
- CDS spreads that may give early warning of changes in credit ratings;

• sovereign ratings to select counterparties from only the most creditworthy countries.

This modelling approach combines credit ratings, and any assigned Watches and Outlooks in a weighted scoring system which is then combined with an overlay of CDS spreads. The end product of this is a series of colour coded bands which indicate the relative creditworthiness of counterparties. These colour codes are used by the Council to determine the suggested duration for investments. The Council will, therefore, use counterparties within the following durational bands:

- Yellow 5 years *
- Dark pink 5 years for Ultra-Short Dated Bond Funds with a credit score of 1.25
- Light pink 5 years for Ultra-Short Dated Bond Funds with a credit score of 1.5
- Purple 2 years
- Blue 1 year (only applies to nationalised or semi nationalised UK Banks)
- Orange 1 year
- Red 6 months
- Green 100 days
- No colour not to be used

The Link creditworthiness service uses a wider array of information other than just primary ratings. Furthermore, by using a risk weighted scoring system, it does not give undue preponderance to just one agency's ratings.

Typically, the minimum credit ratings criteria the Council use will be a shortterm rating (Fitch or equivalents) of F1 and a long-term rating of A-. There may be occasions when the counterparty ratings from one rating agency are marginally lower than these ratings but may still be used. In these instances, consideration will be given to the whole range of ratings available, or other topical market information, to support their use.

All credit ratings will be monitored daily. The Council is alerted to changes to ratings of all three agencies through its use of the Link creditworthiness service.

- if a downgrade results in the counterparty / investment scheme no longer meeting the Council's minimum criteria, its further use as a new investment will be withdrawn immediately.
- in addition to the use of credit ratings the Council will be advised of information in movements in Credit Default Swap spreads against the iTraxx European Financials benchmark and other market data on a daily basis via its Passport website, provided exclusively to it by Link. Extreme market movements may result in downgrade of an institution or removal from the Council's lending list.

Sole reliance will not be placed on the use of this external service. In addition, this Council will also use market data and market information, as well as information on any external support for banks to help support its decision-making process.

Y		Pi1	Pi2	Р	В	0	R	G	N/C
1		1.25	1.5	2	3	4	5	6	7
Up to 5	ōyrs	Up to 5yrs	Up to 5yrs	Up to 2yrs	Up to 1yr	Up to 1yr	Up to 6mths	Up to 100days	No Colour

	Colour (and long term rating where applicable)	Money Limit	Transaction limit	Time Limit
Banks *	yellow	£8m	£8m	5yrs
Banks	purple	£7m	£7m	2 yrs
Banks	orange	£5m	£5m	1 yr
Banks – part nationalised	blue	£5m	£5m	1 yr
Banks	red	£5m	£5m	6 mths
Banks	green	£3m	£3m	100 days
Banks	No colour	Not to be used	£0m	
Other institutions limit	-	£m	£3m	5yrs
DMADF	UK sovereign rating	unlimited	£5m	6 months
Local authorities	n/a	£8m	£8m	5yrs
Housing associations	Colour bands	£8m	£8m	As per colour band

	Fund rating**	Money Limit	Transaction limit	Time Limit
Money Market Funds CNAV	ΑΑΑ	£10m	£10m	liquid
Money Market Funds LVNAV	AAA	£10m	£10m	liquid
Money Market Funds VNAV	AAA	£10m	£10m	liquid
Ultra-Short Dated Bond Funds with a credit score of 1.25	Dark pink / AAA	£8m	£8m	liquid

Short Dated Bond Light pink with a credit score AAA	/ £8m	£8m	liquid
--	-------	-----	--------

* Please note: the yellow colour category is for UK Government debt, or its equivalent, money market funds and collateralised deposits where the collateral is UK Government debt –see appendix 5.4.

** Please note: "fund" ratings are different to individual counterparty ratings, coming under either specific "MMF" or "Bond Fund" rating criteria.

Creditworthiness.

Significant levels of downgrades to Short- and Long-Term credit ratings have not materialised since the crisis in March 2020. In the main, where they did change, any alterations were limited to Outlooks. However, as economies are beginning to reopen, there have been some instances of previous lowering of Outlooks being reversed.

CDS prices

Although bank CDS prices, (these are market indicators of credit risk), spiked upwards at the end of March / early April 2020 due to the heightened market uncertainty and ensuing liquidity crisis that affected financial markets, they have returned to more average levels since then. However, sentiment can easily shift, so it will remain important to undertake continual monitoring of all aspects of risk and return in the current circumstances. Link monitor CDS prices as part of their creditworthiness service to local authorities and the Council has access to this information via its Link-provided Passport portal.

4.4 Other limits

Due care will be taken to consider the exposure of the Council's total investment portfolio to non-specified investments, countries, groups and sectors.

- a) **Non-specified treasury management investment limit.** The Council has determined that it will limit the maximum total exposure of treasury management investments to non-specified treasury management investments as being 10% of the total treasury management investment portfolio.
- b) Country limit. The Council has determined that it will only use approved counterparties from the UK and from countries with a minimum sovereign credit rating of AA- from Fitch (or equivalent). The list of countries that qualify using this credit criteria as at the date of this report are shown in Appendix 5.6. This list will be added to, or deducted from, by officers should ratings change in accordance with this policy.
- c) **Other limits.** In addition:

- no more than 25% will be placed with any non-UK country at any time;
- limits in place above will apply to a group of companies;
- sector limits will be monitored regularly for appropriateness.

The Council's current account with Lloyds Bank is not included within the limits above. The reason for this is that the Council cannot control the income levels that are deposited through its operational bank account, which are likely to be less than investment balances. The Council does ensure that the current account balance is brought to a minimum at the start of each morning.

4.4 Investment strategy

In-house funds. Investments will be made with reference to the core balance and cash flow requirements and the outlook for short-term interest rates (i.e., rates for investments up to 12 months). Greater returns are usually obtainable by investing for longer periods. While most cash balances are required in order to manage the ups and downs of cash flow, where cash sums can be identified that could be invested for longer periods, the value to be obtained from longer term investments will be carefully assessed.

- If it is thought that Bank Rate is likely to rise significantly within the time horizon being considered, then consideration will be given to keeping most investments as being short term or variable.
- Conversely, if it is thought that Bank Rate is likely to fall within that time period, consideration will be given to locking in higher rates currently obtainable, for longer periods.

Investment returns expectations.

The current forecast shown in paragraph 3.3, includes a forecast for a first increase in Bank Rate in December 2021 though there is a high risk that it could be delayed until quarter 1 or 2 of 2022.

The suggested budgeted investment earnings rates for returns on investments placed for periods up to about three months during each financial year, (based on a first increase in Bank Rate in quarter 2 of 2022), are as follows.:

Average earnings in each year	Now	Previously
2022/23	0.50%	0.25%
2023/24	0.75%	0.50%
2024/25	1.00%	0.50%
2025/26	1.25%	1.00%
Long term later years	2.00%	2.00%

For its cash flow generated balances, the Council will seek to utilise its business reserve instant access and notice accounts, money market funds and short-dated deposits, (overnight to 100 days), in order to benefit from the compounding of interest.

Investment treasury indicator and limit - total principal funds invested for greater than 365 days. These limits are set with regard to the Council's liquidity requirements and to reduce the need for early sale of an investment and are based on the availability of funds after each year-end.

The Council is asked to approve the following treasury indicator and limit:

Principal Invested for more than 364 Days

2022/23	2023/24	2024/25	2025/26	2026/27
£m	£m	£m	£m	£m
2.000	2.000	2.000	2.000	2.000

4.5 Investment performance / risk benchmarking

This Council uses an investment benchmark to assess the security of institutions it deposits funds with against an average score which is based on the creditworthiness of the institution. This is reported as part of the Council's Performance Indicators to Policy & Resources Committee each quarter.

4.6 End of year investment report

At the end of the financial year, the Council will report on its investment activity as part of its Annual Treasury Report.

4.7 External fund managers

£13.3m of the Council's funds is externally managed within Money Market Funds with following institutions:

- Goldman Sachs Asset Management International
- Aberdeen Standard Investments
- Federated Investors (UK) LLP
- CCLA The Public Sector Deposit Fund

The Council's external fund managers will comply with the Annual Investment Strategy. The agreements between the Council and the fund managers additionally stipulate guidelines on duration and other limits in order to contain and control risk.

The Council fully appreciates the importance of monitoring the activity and resultant performance of its appointed external fund manager. In order to aid this assessment, the Council is provided with a suite of regular reporting from its manager.

29

5 TM STRATEGY APPENDICES

- 1. Prudential and treasury indicators
- 2. Interest rate forecasts
- 3. Economic background
- 4. Treasury management practice 1 credit and counterparty risk management
- 5. Approved countries for investments
- 6. Treasury management scheme of delegation
- 7. The treasury management role of the section 151 officer

5.1 THE CAPITAL PRUDENTIAL AND TREASURY INDICATORS 2022/23 - 2024/25

The Council's capital expenditure plans are the key driver of treasury management activity. The output of the capital expenditure plans is reflected in the prudential indicators, which are designed to assist members' overview and confirm capital expenditure plans.

5.1.1 Capital expenditure

2021/22	2022/23	2023/24	2024/25	2025/26	2026/27
£m	£m	£m	£m	£m	£m
33.179	27.530	31.099	51.404	53.572	69.738

5.1.2 Affordability prudential indicators

The previous sections cover the overall capital and control of borrowing prudential indicators, but within this framework prudential indicators are required to assess the affordability of the capital investment plans. These provide an indication of the impact of the capital investment plans on the Council's overall finances. The Council is asked to approve the following indicators:

Ratio of financing costs to net revenue stream

This indicator identifies the trend in the cost of capital, (borrowing and other long-term obligation costs net of investment income), against the net revenue stream.

	2021/22	2022/23	2023/24	2024/25	2025/26	2026/27
Interest Paid £000	118	508	1,009	2,057	3,223	4,770
Interest Received £000	-46	-60	-80	-100	-100	-100
Net Revenue Exp £000	19,695	22,625	21,664	23,328	24,270	25,238
%	0.37	1.98	4.29	8.39	12.87	18.51

	2021/22	2022/23	2023/24	2024/25	2025/26	2026/27
	£m	£m	£m	£m	£m	£m
Cost of Borrowing	0.072	0.448	0.929	1.957	3.123	4.670

The estimates of financing costs include current commitments and the proposals in this budget report.

5.1.3 Maturity structure of borrowing

Maturity structure of borrowing. These gross limits are set to reduce the Council's exposure to large, fixed rate sums falling due for refinancing, and are required for upper and lower limits.

The Council is asked to approve the following treasury indicators and limits:

	Upper Limit %	Lower Limit %
Under 12 months	44	0
12 months to under 24 months	100	0
24 months to under 5 years	100	0
5 years to under 10 years	100	0
10 years and within 20 years	100	0
20 years and within 30 years	100	0
30 years and within 40 years	100	0
40 years and within 50 years	56	0

5.1.4. Control of interest rate exposure

Please see paragraphs 3.3, 3.4 and 4.4.

5.2 INTEREST RATE FORECASTS 2021-2025

Please see 3.3 of this report.

5.3 ECONOMIC BACKGROUND

COVID-19 vaccines.

These were the game changer during 2021 which raised high hopes that life in the UK would be able to largely return to normal in the second half of the year. However, the bursting onto the scene of the Omicron mutation at the end of November, rendered the initial two doses of all vaccines largely ineffective in preventing infection. This has dashed such hopes and raises the spectre again that a fourth wave of the virus could overwhelm hospitals in early 2022. What we now know is that this mutation is very fast spreading with the potential for total case numbers to double every two to three days, although it possibly may not cause so much severe illness as previous mutations. Rather than go for full lockdowns which heavily damage the economy, the government strategy this time is focusing on getting as many people as possible to have a third (booster) vaccination after three months from the previous last injection, as a booster has been shown to restore a high percentage of immunity to Omicron to those who have had two vaccinations. There is now a race on between how quickly boosters can be given to limit the spread of Omicron, and how quickly will hospitals fill up and potentially be unable to cope. In the meantime, workers have been requested to work from home and restrictions have been placed on large indoor gatherings and hospitality venues. With the household saving rate having been exceptionally high since the first lockdown in March 2020, there is plenty of pent-up demand and purchasing power stored up for services in sectors like restaurants, travel, tourism and hotels which had been hit hard during 2021, but could now be hit hard again by either, or both, of government restrictions and/or consumer reluctance to leave home. Growth will also be lower due to people being ill and not working, similar to the pingdemic in July. The economy, therefore, faces significant headwinds although some sectors have learned how to cope well with Covid. However, the biggest impact on growth would come from another lockdown if that happened. The big question still remains as to whether any further mutations of this virus could develop which render all current vaccines ineffective, as opposed to how guickly vaccines can be modified to deal with them and enhanced testing programmes be implemented to contain their spread until tweaked vaccines become widely available.

A SUMMARY OVERVIEW OF THE FUTURE PATH OF BANK RATE

- In December, the Bank of England became the first major western central bank to put interest rates up in this upswing in the current business cycle in western economies as recovery progresses from the Covid recession of 2020.
- The next increase in Bank Rate could be in February or May, dependent on how severe an impact there is from Omicron.
- If there are lockdowns in January, this could pose a barrier for the MPC to putting Bank Rate up again as early as 3rd February.
- With inflation expected to peak at around 6% in April, the MPC may want to be seen to be active in taking action to counter inflation on 5th May, the release date for its Quarterly Monetary Policy Report.

- The December 2021 MPC meeting was more concerned with combating inflation over the medium term than supporting economic growth in the short term.
- Bank Rate increases beyond May are difficult to forecast as inflation is likely to drop sharply in the second half of 2022.
- However, the MPC will want to normalise Bank Rate over the next three years so that it has its main monetary policy tool ready to use in time for the next down-turn; all rates under 2% are providing stimulus to economic growth.
- We have put year end 0.25% increases into Q1 of each financial year from 2023 to recognise this upward bias in Bank Rate but the actual timing in each year is difficult to predict.
- Covid remains a major potential downside threat in all three years as we ARE likely to get further mutations.
- How quickly can science come up with a mutation proof vaccine, or other treatment, – and for them to be widely administered around the world?
- Purchases of gilts under QE ended in December. Note that when Bank Rate reaches 0.50%, the MPC has said it will start running down its stock of QE.

MPC MEETING 16^H DECEMBER 2021

- The Monetary Policy Committee (MPC) voted 8-1 to raise Bank Rate by 0.15% from 0.10% to 0.25% and unanimously decided to make no changes to its programme of quantitative easing purchases due to finish in December 2021 at a total of £895bn.
- The MPC disappointed financial markets by not raising Bank Rate at its November meeting. Until Omicron burst on the scene, most forecasters, therefore, viewed a Bank Rate increase as being near certain at this December meeting due to the way that inflationary pressures have been comprehensively building in both producer and consumer prices, and in wage rates. However, at the November meeting, the MPC decided it wanted to have assurance that the labour market would get over the end of the furlough scheme on 30th September without unemployment increasing sharply; their decision was, therefore, to wait until statistics were available to show how the economy had fared at this time.
- On 10th December we learnt of the disappointing 0.1% m/m rise in GDP in October which suggested that economic growth had already slowed to a crawl even before the Omicron variant was discovered in late November. Early evidence suggests growth in November might have been marginally better. Nonetheless, at such low rates of growth, the government's "Plan B" COVID-19 restrictions could cause the economy to contract in December.
- **On 14th December, the labour market statistics** for the three months to October and the single month of October were released. The fallout after the furlough scheme was smaller and shorter than the Bank of England had feared. The single-month data were more informative and showed that LFS employment fell by 240,000,

unemployment increased by 75,000 and the unemployment rate rose from 3.9% in September to 4.2%. However, the weekly data suggested this didn't last long as unemployment was falling again by the end of October. What's more, the 49,700 fall in the claimant count and the 257,000 rise in the PAYE measure of company payrolls suggests that the labour market strengthened again in November. The other side of the coin was a further rise in the number of vacancies from 1.182m to a record 1.219m in the three months to November which suggests that the supply of labour is struggling to keep up with demand, although the single-month figure for November fell for the first time since February, from 1.307m to 1.227m.

- These figures by themselves, would probably have been enough to give the MPC the assurance that it could press ahead to raise Bank Rate at this December meeting. However, the advent of Omicron potentially threw a spanner into the works as it poses a major headwind to the economy which, of itself, will help to cool the economy. The financial markets, therefore, swung round to expecting no change in Bank Rate.
- **On 15th December we had the CPI inflation** figure for November which spiked up further from 4.2% to 5.1%, confirming again how inflationary pressures have been building sharply. However, Omicron also caused a sharp fall in world oil and other commodity prices; (gas and electricity inflation has generally accounted on average for about 60% of the increase in inflation in advanced western economies).
- Other elements of inflation are also transitory e.g., prices of goods being forced up by supply shortages, and shortages of shipping containers due to ports being clogged have caused huge increases in shipping costs. But these issues are likely to clear during 2022, and then prices will subside back to more normal levels. Gas prices and electricity prices will also fall back once winter is passed and demand for these falls away.
- Although it is possible that the Government could step in with some fiscal support for the economy, the huge cost of such support to date is likely to pose a barrier to incurring further major economy wide expenditure unless it is very limited and targeted on narrow sectors like hospitality, (as announced just before Christmas). The Government may well, therefore, effectively leave it to the MPC, and to monetary policy, to support economic growth – but at a time when the threat posed by rising inflation is near to peaking!
- This is the adverse set of factors against which the MPC had to decide on Bank Rate. For the second month in a row, the MPC blind-sided financial markets, this time with a **surprise increase in Bank Rate from 0.10% to 0.25%.** What's more, the hawkish tone of comments indicated that the MPC is now concerned that inflationary pressures are indeed building and need concerted action by the MPC to counter. This indicates that there will be more increases to come

with financial markets predicting 1% by the end of 2022. The 8-1 vote to raise the rate shows that there is firm agreement that inflation now poses a threat, especially after the CPI figure hit a 10-year high this week. The MPC commented that "there has been significant upside news" and that "there were some signs of greater persistence in domestic costs and price pressures".

- On the other hand, it did also comment that "the Omicron variant is likely to weigh on near-term activity". But it stressed that at the November meeting it had said it would raise rates if the economy evolved as it expected and that now "these conditions had been met". It also appeared more worried about the possible boost to inflation form Omicron itself. It said that "the current position of the global and UK economies was materially different compared with prior to the onset of the pandemic, including elevated levels of consumer price inflation". It also noted the possibility that renewed social distancing would boost demand for goods again, (as demand for services would fall), meaning "global price pressures might persist for longer". (Recent news is that the largest port in the world in China has come down with an Omicron outbreak which is not only affecting the port but also factories in the region.)
- On top of that, there were no references this month to inflation being expected to be below the 2% target in two years' time, which at November's meeting the MPC referenced to suggest the markets had gone too far in expecting interest rates to rise to over 1.00% by the end of the year.
- These comments indicate that there has been a material reappraisal by the MPC of the inflationary pressures since their last meeting and the Bank also increased its forecast for inflation to peak at 6% next April, rather than at 5% as of a month ago. However, as the Bank retained its guidance that only **a "modest tightening"** in policy will be required, it cannot be thinking that it will need to increase interest rates that much more. A typical policy tightening cycle has usually involved rates rising by 0.25% four times in a year. "Modest" seems slower than that. As such, the Bank could be thinking about raising interest rates two or three times next year to 0.75% or 1.00%.
- In as much as a considerable part of the inflationary pressures at the current time are indeed **transitory**, and will naturally subside, and since economic growth is likely to be weak over the next few months, this would appear to indicate that this tightening cycle is likely to be comparatively short.
- As for the timing of the next increase in Bank Rate, the MPC dropped the comment from November's statement that Bank Rate would be raised "in the coming months". That may imply another rise is unlikely at the next meeting in February and that May is more likely. However, much could depend on how adversely, or not, the economy is affected by Omicron in the run up to the next meeting on 3rd February. Once 0.50% is reached, the Bank would act to start

shrinking its stock of QE, (gilts purchased by the Bank would not be replaced when they mature).

- The MPC's forward guidance on its intended monetary policy on raising Bank Rate versus selling (quantitative easing) holdings of bonds is as follows: -
 - Raising Bank Rate as "the active instrument in most circumstances".
 - $_{\odot}$ Raising Bank Rate to 0.50% before starting on reducing its holdings.
 - Once Bank Rate is at 0.50% it would stop reinvesting maturing gilts.
 - $_{\odot}$ Once Bank Rate had risen to at least 1%, it would start selling its holdings.
- **US.** Shortages of goods and intermediate goods like semi-conductors, have been fuelling increases in prices and reducing economic growth potential. In November, **CPI inflation hit a near 40-year record level of 6.8%** but with energy prices then falling sharply, this is probably the peak. The biggest problem for the Fed is the mounting evidence of a strong pick-up in cyclical price pressures e.g., in rent which has hit a decades high.
- Shortages of labour have also been driving up wage rates sharply; this also poses a considerable threat to feeding back into producer prices and then into consumer prices inflation. It now also appears that there has been a sustained drop in the labour force which suggests the pandemic has had a longer-term scarring effect in reducing potential GDP. Economic growth may therefore be reduced to between 2 and 3% in 2022 and 2023 while core inflation is likely to remain elevated at around 3% in both years instead of declining back to the Fed's 2% central target.
- Inflation hitting 6.8% and the feed through into second round effects, meant that it was near certain that the Fed's meeting of 15th **December** would take aggressive action against inflation. Accordingly, the rate of tapering of monthly \$120bn QE purchases announced at its November 3rd meeting, was doubled so that all purchases would now finish in February 2022. In addition, Fed officials had started discussions on running down the stock of QE held by the Fed. Fed officials also expected three rate rises in 2022 of 0.25% from near zero currently, followed by three in 2023 and two in 2024, taking rates back above 2% to a neutral level for monetary policy. The first increase could come as soon as March 2022 as the chairman of the Fed stated his view that the economy had made rapid progress to achieving the other goal of the Fed - "maximum employment". The Fed forecast that inflation would fall from an average of 5.3% in 2021 to 2.6% in 2023, still above its target of 2% and both figures significantly up from previous forecasts. What was also significant was that this month the Fed dropped its description of the current level of inflation as being "transitory" and instead referred to "elevated levels" of inflation: the statement also dropped most of the language around the flexible average inflation target, with inflation now described as having exceeded 2 percent "for some time". It did not see

Omicron as being a major impediment to the need to take action now to curtail the level of inflationary pressures that have built up, although Fed officials did note that it has the potential to exacerbate supply chain problems and add to price pressures.

See also comments in paragraph 3.3 under PWLB rates and gilt yields.

- **EU.** The slow role out of vaccines initially delayed **economic recovery** in early 2021 but the vaccination rate then picked up sharply. After a contraction of -0.3% in Q1, Q2 came in with strong growth of 2%. With Q3 at 2.2%, the EU recovery was then within 0.5% of its pre Covid size. However, the arrival of Omicron is now a major headwind to growth in quarter 4 and the expected downturn into weak growth could well turn negative, with the outlook for the first two months of 2022 expected to continue to be very weak.
- **November's inflation figures** breakdown shows that the increase in price pressures is not just due to high energy costs and global demandsupply imbalances for durable goods as services inflation also rose. Headline inflation reached 4.9% in November, with over half of that due to energy. However, oil and gas prices are expected to fall after the winter and so energy inflation is expected to plummet in 2022. Core goods inflation rose to 2.4% in November, its second highest ever level, and is likely to remain high for some time as it will take a long time for the inflationary impact of global imbalances in the demand and supply of durable goods to disappear. Price pressures also increased in the services sector, but wage growth remains subdued and there are no signs of a trend of faster wage growth which might lead to persistently higher services inflation - which would get the ECB concerned. The upshot is that the euro-zone is set for a prolonged period of inflation being above the ECB's target of 2% and it is likely to average 3% in 2022, in line with the ECB's latest projection.
- **ECB tapering.** The ECB has joined with the Fed by also announcing at its meeting on 16th December that it will be reducing its QE purchases by half from October 2022, i.e., it will still be providing significant stimulus via QE purchases for over half of next year. However, as inflation will fall back sharply during 2022, it is likely that it will leave its central rate below zero, (currently -0.50%), over the next two years. The main struggle that the ECB has had in recent years is that inflation has been doggedly anaemic in sticking below the ECB's target rate despite all its major programmes of monetary easing by cutting rates into negative territory and providing QE support.
- The ECB will now also need to consider the impact of **Omicron** on the economy, and it stated at its December meeting that it is prepared to provide further QE support if the pandemic causes bond yield spreads of peripheral countries, (compared to the yields of northern EU countries), to rise. However, that is the only reason it will support peripheral yields, so this support is limited in its scope.
- The EU has entered into a **period of political uncertainty** where a new German government formed of a coalition of three parties with Olaf Scholz replacing Angela Merkel as Chancellor in December 2021, will need to find its feet both within the EU and in the three parties successfully working together. In France there is a presidential election coming up in April 2022 followed by the legislative election in June. In

addition, Italy needs to elect a new president in January with Prime Minister Draghi being a favourite due to having suitable gravitas for this post. However, if he switched office, there is a significant risk that the current government coalition could collapse. That could then cause differentials between Italian and German bonds to widen when 2022 will also see a gradual running down of ECB support for the bonds of weaker countries within the EU. These political uncertainties could have repercussions on economies and on Brexit issues.

- **CHINA.** After a concerted effort to get on top of the virus outbreak in Q1 2020, economic recovery was strong in the rest of **2020**; this enabled China to recover all the initial contraction. During 2020, policy makers both quashed the virus and implemented a programme of monetary and fiscal support that was particularly effective at stimulating short-term growth. At the same time, China's economy benefited from the shift towards online spending by consumers in developed markets. These factors helped to explain its comparative outperformance compared to western economies during 2020 and earlier in 2021.
- However, the pace of economic growth has now fallen back in 2021 after this initial surge of recovery from the pandemic and looks likely to be particularly weak in 2022. China has been struggling to contain the spread of the Delta variant through using sharp local lockdowns - which depress economic growth. Chinese consumers are also being very wary about leaving home and so spending money on services. However, with Omicron having now spread to China, and being much more easily transmissible, this strategy of sharp local lockdowns to stop the virus may not prove so successful in future. In addition, the current pace of providing boosters at 100 billion per month will leave much of the 1.4 billion population exposed to Omicron, and any further mutations, for a considerable time. The People's Bank of China made a start in December 2021 on cutting its key interest rate marginally so as to stimulate economic growth. However, after credit has already expanded by around 25% in just the last two years, it will probably leave the heavy lifting in supporting growth to fiscal stimulus by central and local aovernment.
- Supply shortages, especially of coal for power generation, were causing widespread power cuts to industry during the second half of 2021 and so a sharp disruptive impact on some sectors of the economy. In addition, recent regulatory actions motivated by a political agenda to channel activities into officially approved directions, are also likely to reduce the dynamism and long-term growth of the Chinese economy.
- **JAPAN.** 2021 has been a patchy year in combating Covid. However, recent business surveys indicate that the economy has been rebounding rapidly in 2021 once the bulk of the population had been double vaccinated and new virus cases had plunged. However, Omicron could reverse this initial success in combating Covid.
- The Bank of Japan is continuing its **very loose monetary policy** but with little prospect of getting inflation back above 1% towards its target of 2%, any time soon: indeed, inflation was actually negative in July. New Prime Minister Kishida, having won the November general election,

brought in a supplementary budget to boost growth, but it is unlikely to have a major effect.

- WORLD GROWTH. World growth was in recession in 2020 but recovered during 2021 until starting to lose momentum in the second half of the year, though overall growth for the year is expected to be about 6% and to be around 4-5% in 2022. Inflation has been rising due to increases in gas and electricity prices, shipping costs and supply shortages, although these should subside during 2022. While headline inflation will fall sharply, core inflation will probably not fall as quickly as central bankers would hope. It is likely that we are heading into a period where there will be a **reversal of world globalisation** and a decoupling of western countries from dependence on China to supply products, and vice versa. This is likely to reduce world growth rates from those in prior decades.
- **SUPPLY SHORTAGES.** The pandemic and extreme weather events, followed by a major surge in demand after lockdowns ended, have been highly disruptive of extended worldwide supply chains. Major queues of ships unable to unload their goods at ports in New York, California and China built up rapidly during guarters 2 and 3 of 2021 but then halved during quarter 4. Such issues have led to a misdistribution of shipping containers around the world and have contributed to a huge increase in the cost of shipping. Combined with a shortage of semi-conductors, these issues have had a disruptive impact on production in many countries. The latest additional disruption has been a shortage of coal in China leading to power cuts focused primarily on producers (rather than consumers), i.e., this will further aggravate shortages in meeting demand for goods. Many western countries are also hitting up against a difficulty in filling job vacancies. It is expected that these issues will be gradually sorted out, but they are currently contributing to a spike upwards in inflation and shortages of materials and goods available to purchase.

5.4 TREASURY MANAGEMENT PRACTICE (TMP1) - CREDIT AND COUNTERPARTY RISK MANAGEMENT

SPECIFIED INVESTMENTS: All such investments will be sterling denominated, with **maturities up to a maximum of 1 year**, meeting the minimum 'high' quality criteria where applicable. (Non-specified investments which would be specified investments apart from originally being for a period longer than 12 months, will be classified as being specified once the remaining period to maturity falls to under twelve months.)

NON-SPECIFIED INVESTMENTS: These are any investments which do not meet the specified investment criteria. A maximum of 25% will be held in aggregate in non-specified investment.

A variety of investment instruments will be used, subject to the credit quality of the institution, and depending on the type of investment made, it will fall into one of the above categories.

	Minimum credit criteria / colour band	£ limit per institution	Max. maturity period
DMADF – UK Government	yellow	£8m	6 months (max. is set by the DMO*)
UK Government gilts	yellow	£8m	5 years
UK Government Treasury bills	yellow	£8m	364 days (max. is set by the DMO*)
Bonds issued by multilateral development banks	yellow	£8m	5 years
Money Market Funds CNAV	AAA	£10m	Liquid
Money Market Funds LNVAV	AAA	£10m	Liquid
Money Market Funds VNAV	AAA	£10m	Liquid
Ultra-Short Dated Bond Funds with a credit score of 1.25	AAA	£8m	Liquid
Ultra-Short Dated Bond Funds with a credit score of 1.5	AAA	£8m	Liquid

The criteria, time limits and monetary limits applying to institutions or investment vehicles are:

Local authorities	yellow	£5m	5 years
Term deposits with housing associations	Blue Orange Red Green No Colour	£5m	12 months 12 months 6 months 100 days Not for use
Term deposits with banks and building societies	Blue Orange Red Green No Colour	£5m	12 months 12 months 6 months 100 days Not for use
CDs or corporate bonds with banks and building societies	Blue Orange Red Green No Colour	£5m	12 months 12 months 6 months 100 days Not for use
Gilt funds	UK sovereign rating	£8m	

* DMO – is the Debt Management Office of HM Treasury

SPECIFIED INVESTMENTS:

(All such investments will be sterling denominated, with **maturities up to a maximum of 1 year**, meeting the minimum 'high' rating criteria where applicable)

	Minimum 'High' Credit Criteria	Use
Debt Management Agency Deposit Facility		In-house
Term deposits – local authorities		In-house
Term deposits – housing associations		In-house
Term deposits – banks and building societies **	Green	In-house
Term deposits – banks and building societies **	Green	Fund Managers

Term deposits with nationalised banks, banks and building societies

	Minimum Credit Criteria	Use	*** Max % of total investment s	Max. maturity period
UK part nationalised banks	Red	In-house		6 months
UK part nationalised banks	UK sovereign rating or * Short-term, Long-term, Sovereign rating	Fund Managers		
Banks part nationalised by high credit rated (sovereign rating) countries – non-UK	Sovereign rating or * Short-term, Long-term, Sovereign rating	In-house and Fund Managers		

Collateralised deposit (see note 2)	UK sovereign rating	In-house and Fund Managers
UK Government Gilts	UK sovereign rating	In-house buy and hold and Fund Managers
Bonds issued by multilateral development banks	A-	In-house buy and hold and Fund Managers
Bonds issued by a financial institution which is explicitly guaranteed by the UK Government e.g., National Rail	UK sovereign rating	In-house buy and hold and Fund Managers
Sovereign bond issues (other than the UK govt)	A-	In-house buy and hold and Fund Managers
Treasury Bills	UK sovereign rating	In house and Fund Managers

Collective Investment Schemes structured as Open-Ended Investment Companies (OEICs): -

1a. Money Market Funds (CNAV)	ААА	In-house and Fund Managers
1b. Money Market Funds (LVNAV)	ΑΑΑ	In-house and Fund Managers
1c. Money Market Funds (VNAV)	ААА	In-house and Fund Managers
2a. Ultra-Short Dated Bond Funds with a credit score of 1.25	ААА	In-house and Fund Managers

2b. Ultra-Short Dated Bond Funds with a credit score of 1.5	ААА	In-house and Fund Managers
3. Bond Funds	AAA	In-house and Fund Managers
4. Gilt Funds	UK sovereign rating	In-house and Fund Managers

Accounting treatment of investments. The accounting treatment may differ from the underlying cash transactions arising from investment decisions made by this Council. To ensure that the Council is protected from any adverse revenue impact, which may arise from these differences, we will review the accounting implications of new transactions before they are undertaken.

NON-SPECIFIED INVESTMENTS: A maximum of 20% will be held in aggregate in non-specified investment

1. Maturities of ANY period

	Minimum Credit Criteria	Use
Fixed term deposits with variable rate and variable maturities: -Structured deposits	Purple	In-house
Certificates of deposit issued by banks and building societies	Purple	In-house
Commercial paper other	Purple	In-house and Fund Managers
Corporate bonds	Purple	In-house and Fund Managers
Floating rate notes	Purple	In house and Fund Managers
Collective Investment Sche Ended Investment Compar		as Open-
Corporate bond fund	Purple	In house and Fund Managers
Multi Asset Income Fund, property	Purple	In house and Fund Managers

Use of external fund managers – It is the Council's policy to use external fund managers for part of its investment portfolio. The fund managers will use both specified and non-specified investment categories and are contractually committed to keep to the Council's investment strategy. The fund managers the Council currently engages with are for Money Market Funds and Enhanced Cash Funds.

The Council fully appreciates the importance of monitoring the activity and resultant performance of its appointed external fund manager. In order to aid this assessment, the Council is provided with a suite of regular reporting from its manager. This includes Daily Fund Reports and access to the Money Market Portal.

5.5 APPROVED COUNTRIES FOR INVESTMENTS

This list is based on those countries which have sovereign ratings of AA- or higher, (we show the lowest rating from Fitch, Moody's and S&P) and also, (except - at the time of writing - for Hong Kong, Norway and Luxembourg), have banks operating in sterling markets which have credit ratings of green or above in the Link credit worthiness service.

Based on lowest available rating

AAA

- Australia
- Denmark
- Germany
- Luxembourg
- Netherlands
- Norway
- Singapore
- Sweden
- Switzerland

AA+

- Canada
- Finland
- U.S.A.

AA

- Abu Dhabi (UAE)
- France

AA-

- Belgium
- Hong Kong
- Qatar
- U.K.

5.6 TREASURY MANAGEMENT SCHEME OF DELEGATION

(i) Full board/council

- receiving and reviewing reports on treasury management policies, practices and activities;
- approval of annual strategy.

(ii) Audit Governance & Standards Committee/ Policy & Resources Committee / Full Council

- approval of/amendments to the organisation's adopted clauses, treasury management policy statement and treasury management practices;
- budget consideration and approval;
- approval of the division of responsibilities;
- receiving and reviewing regular monitoring reports and acting on recommendations;
- approving the selection of external service providers and agreeing terms of appointment.

(iii) Audit Governance & Standards Committee

• reviewing the treasury management policy and procedures and making recommendations to the responsible body.

5.7 THE TREASURY MANAGEMENT ROLE OF THE SECTION 151 OFFICER

The S151 (responsible) officer

- recommending clauses, treasury management policy/practices for approval, reviewing the same regularly, and monitoring compliance;
- submitting regular treasury management policy reports;
- submitting budgets and budget variations;
- receiving and reviewing management information reports;
- reviewing the performance of the treasury management function;
- ensuring the adequacy of treasury management resources and skills, and the effective division of responsibilities within the treasury management function;
- ensuring the adequacy of internal audit, and liaising with external audit;
- recommending the appointment of external service providers.
- preparation of a capital strategy to include capital expenditure, capital financing, non-financial investments and treasury management, with a long-term timeframe.
- ensuring that the capital strategy is prudent, sustainable, affordable and prudent in the long term and provides value for money
- ensuring that due diligence has been carried out on all treasury and nonfinancial investments and is in accordance with the risk appetite of the authority
- ensure that the authority has appropriate legal powers to undertake expenditure on non-financial assets and their financing
- ensuring the proportionality of all investments so that the authority does not undertake a level of investing which exposes the authority to an excessive level of risk compared to its financial resources
- ensuring that an adequate governance process is in place for the approval, monitoring and ongoing risk management of all non-financial investments and long term liabilities
- provision to members of a schedule of all non-treasury investments including material investments in subsidiaries, joint ventures, loans and financial guarantees
- ensuring that members are adequately informed and understand the risk exposures taken on by an authority
- ensuring that the authority has adequate expertise, either in house or externally provided, to carry out the above
- creation of Treasury Management Practices which specifically deal with how non treasury investments will be carried out and managed, to include the following: -
 - Risk management (TMP1 and schedules), including investment and risk management criteria for any material non-treasury investment portfolios;

- Performance measurement and management (TMP2 and schedules), including methodology and criteria for assessing the performance and success of non-treasury investments;
- Decision making, governance and organisation (TMP5 and schedules), including a statement of the governance requirements for decision making in relation to non-treasury investments; and arrangements to ensure that appropriate professional due diligence is carried out to support decision making;
- Reporting and management information (TMP6 and schedules), including where and how often monitoring reports are taken;
- Training and qualifications (TMP10 and schedules), including how the relevant knowledge and skills in relation to nontreasury investments will be arranged.

Appendix A

Investment Strategy

Maidstone Borough Council 2022/23

Introduction

The Authority invests its money for three broad purposes:

- because it has surplus cash as a result of its day-to-day activities, for example when income is received in advance of expenditure (known as treasury management investments),
- to support local public services by lending to or buying shares in other organisations (service investments), and
- to earn investment income (known as **commercial investments** where this is the main purpose).

This investment strategy meets the requirements of statutory guidance issued by the government and focuses on the second and third of these categories.

Treasury Management Investments

The Authority typically receives its income in cash (e.g. from taxes and grants) before it pays for its expenditure in cash (e.g. through payroll and invoices). It also holds reserves for future expenditure and collects local taxes on behalf of other local authorities and central government. These activities, plus the timing of borrowing decisions, lead to a cash surplus which is invested in accordance with guidance from the Chartered Institute of Public Finance and Accountancy. The balance of treasury management investments is expected to fluctuate between £10m and £55m during the 2022/23 financial year.

Contribution: The contribution that these investments make to the objectives of the Authority is to support effective treasury management activities.

Further details: Full details of the Authority's policies and its plan for 2022/23 for treasury management investments and borrowing are covered in a separate document, the Treasury Management Strategy Statement 2022/23.

Service Investments: Loans

Contribution: The Council lends money to its subsidiaries, its suppliers, local businesses, local charities, housing associations, local residents and its employees to support local public services and stimulate local economic growth. The Council has made loans to Kent Savers for £25k in 2017/18 which is repayable in 2027/28 at an interest rate of 1% and an interest free loan of £60,000 to One Maidstone CIC Limited which is to be repaid in 2022/23. A loan to Cobtree Manor Estates Trust towards the construction of the new car park which had been agreed in 2019/20 for an amount of £323,000 repayment over 5 years at an annual interest rate of 3%. Balance outstanding as at 31^{st} December 2021 is £151,350. A further loan was given to Capital & Regional for the refurbishment works to the bus station in 2021/22. This was for the amount of £178,000 which will be fully repaid in 2022/23.

Security: The main risk when making service loans is that the borrower will be unable to repay the principal lent and/or the interest due. In order to limit this risk, and ensure that total exposure to service loans remains proportionate to the size of the Authority, upper limits on the outstanding loans to each category of borrower have been set as follows:

Catagory of	3	2022/23		
Category of borrower	Balance owing	Loss allowance	Net figure in accounts	Approved Limit
Subsidiaries	0.000	0.000	0.000	1.000
Local businesses	0.202	0.000	0.202	0.062
Local charities	0.205	0.000	0.205	0.140
TOTAL	0.407	0.000	0.407	1.202

Table 1: Loans for service purposes in £ millions

Accounting standards require the Authority to set aside loss allowance for loans, reflecting the likelihood of non-payment. The figures for loans in the Authority's statement of accounts from 2020/21 onwards will be shown net of this loss allowance. However, the Authority makes every reasonable effort to collect the full sum lent and has appropriate credit control arrangements in place to recover overdue repayments.

Risk assessment: The Authority assesses the risk of loss before entering into and whilst holding service loans by assessing the borrower's ability to repay the loan, based on past financial performance. This is monitored over the period of the loan in line with the agreed repayment terms.

Commercial Investments: Property

Contribution: The Council does not currently have any investments in property that are considered to be purely commercial in nature. Acquisitions are limited to properties situated within the borough, with the intention of supporting the local community, housing and regeneration objectives rather than for the exclusive purpose of generating profits. All property investments are therefore classified as general fund capital projects.

Third Party Loan Commitments and Financial Guarantees

The Authority has contractually committed to repay the loan on behalf of Serco Paisa for works to the leisure Centre which has a balance as at 31^{st} March 2022 of £1.473m. The loan will be repaid in 2024/25.

Capacity, Skills and Culture

Elected members and statutory officers: The Section 151 Officer has ultimate decision making powers on investment decisions and has a number of key officers with the necessary skills to assess such projects, including the

Corporate Property Manager, Head of Finance, as well as the use of external consultants.

Each project is evaluated on its affordability and prudence to bear additional future revenue cost associated with each investment. It is established if the use of new or existing revenue resources to finance capital investment over competing needs for revenue expenditure and the scope for capital investment to generate future revenue savings or income, taking into account the risks associated with each proposal.

Commercial deals: The Section 151 Officer is involved with all decision making for capital projects and is aware of the core principles of the prudential framework in regard to the following:

- service objectives, eg strategic planning for the authority
- stewardship of assets, eg asset management planning
- value for money, eg option appraisal
- prudence and sustainability, eg implications for external debt and whole life costing
- affordability, eg implications for council tax
- practicality, eg achievability of the forward plan.

Corporate governance: The investment strategy is reviewed by Audit, Governance and Standards Committee prior to approval by full Council. Investment opportunities will be considered on a case by case basis with reference to the strategy, and a mid-year report will be provided during the year to ensure that the strategy remains fit for purpose.

Investment Indicators

The Authority has set the following quantitative indicators to allow elected members and the public to assess the Authority's total risk exposure as a result of its investment decisions.

Total risk exposure: The first indicator shows the Authority's total exposure to potential investment losses. This includes amounts the Authority is contractually committed to lend but have yet to be drawn down and guarantees the Authority has issued over third party loans.

Total investment exposure	31.03.2021 Actual (£m)	31.03.2022 Forecast (£m)	31.03.2023 Forecast (£m)
Treasury management investments	16.160	14.230	10.000
Service investments: Loans	0.407	0.395	1.062
TOTAL INVESTMENTS	16.567	14.625	11.062
Commitments to lend (Serco Loan – Leisure Centre)	2.010	1.473	0.905
TOTAL EXPOSURE	18.577	16.098	11.967

Table 2: Total investment exposure in £millions

How investments are funded: Government guidance is that these indicators should include how investments are funded. All Service Investment have to date been funded through useable reserves and income received in advance of expenditure.

Investments funded by borrowing which form part of the Council's capital programme are not included within this and details of these are included within the Capital Strategy.

APPENDIX A

MAIDSTONE BOROUGH COUNCIL CAPITAL STRATEGY 2022/23

CONTENTS

1. Introduction	3
2. Capital Expenditure and links to other Corporate Strategies	4
3. Governance Framework	8
4. Financing the Capital Programme	11
5. Other Long-Term Liabilities	17
6. Knowledge and Skills	18
7. Risk Management	18

1. INTRODUCTION

- 1.1. CIPFA's Prudential Code, which governs the Council's capital investment and borrowing, requires councils to have a Capital Strategy. This document should provide a high-level overview of how capital expenditure, capital financing and treasury management activity contribute to the provision of local public services, along with a description of how associated risk is managed and the implications for future financial sustainability.
- 1.2. Accordingly, the Capital Strategy articulates in a single place a number of strategies and policies that the Council already addresses elsewhere: it is an overarching document linking the Strategic Plan, the Medium-Term Financial Strategy, the Treasury Management Strategy and the Asset Management Plan.
- 1.3. The strategy focuses upon the long-term ambition of the Council for its local area, residents and business, and is aligned with the Strategic Plan in this regard. It is not purely a financial document but a whole organisation approach setting out how investment will support the delivery of the Council's strategic goals.

2. CAPITAL EXPENDITURE AND LINKS TO OTHER CORPORATE STRATEGIES

Strategic Plan

- 2.1. Capital expenditure at Maidstone Borough Council plays a vital part in the Council's Strategic Plan, since long term investment is required to deliver many of the objectives of the plan.
- 2.2. The current Strategic Plan went through a thorough process of discussion and refinement over the period June – October 2018 and was approved by Council on 12 December 2018. It sets out four objectives, as follows:
 - Embracing Growth and Enabling Infrastructure.
 - Homes and Communities.
 - A Thriving Place.
 - Safe, Clean and Green.

The ways in which capital expenditure can support these priorities are described below.

Embracing Growth and Enabling Infrastructure

The Council has a vital role in leading and shaping our borough as it grows. This means being proactive in policy and master planning for key sites in the borough, and where appropriate, investing directly ourselves.

Separate objectives, set out below, address specifically the development of new housing, and other investments intended to make Maidstone a thriving place. In order to enable these developments to take place, investment in infrastructure will be needed. In general, infrastructure schemes are funded from the benefits gained from the development. To address any potential funding gap, the Council will enable infrastructure spending, to the extent that it meets our strategic priorities.

Accordingly, £5 million has been set aside within the current capital programme to contribute towards provision of local infrastructure, and to indicate our intention to invest to unlock development and attract matching funding.

A further £10m has been earmarked for the acquisition of property, allowing for the Council to invest in business premises within the borough where appropriate, enabling the speculative acquisition of employment property in support of the Economic Development Strategy.

Homes and Communities

The Strategic Plan seeks to make Maidstone a place where people love to live and can afford to live. This means a range of different types of homes, including affordable housing.

We aim, and are required by law, to address homelessness and rough sleeping. The Council has invested in temporary accommodation for

homeless families, thereby ensuring a good standard of accommodation and providing a more cost effective solution than is offered by the private sector. The Council plans to deliver 1,000 affordable new homes over the next 5 years at an estimated cost of £110m.

The Council also works with Kent County Council Social Services to deliver adaptations and facilities to enable disabled people to remain at home. This work forms part of the capital programme, although it is funded directly by central government grant. £4 million has been provided in the capital programme for Disabled Facilities Grants.

A Thriving Place

The Strategic Plan seeks to make Maidstone a borough that is open for business, attractive for visitors and is an enjoyable and prosperous place to live for our residents. This can be achieved through investment in the County town and rural service centres.

There are a number of ways in which the Council will take the lead, including working with partners and through direct investment ourselves. The Council has a successful track record of acquiring property within the borough to support wider regeneration objectives. These acquisitions both generate a return that supports the viability of the investment and contribute to making Maidstone a thriving place. We will continue to seek good quality investment opportunities which deliver value and support our strategic goals.

Where appropriate, we will seek to achieve the necessary scale of investment by identifying joint venture partners. The amount available for direct investment by Maidstone Council is governed by the overall size of the capital programme, but we will adopt a flexible approach within this constraint in order to take advantage of investment opportunities that meet our criteria.

Specific projects that will contribute to a Thriving Place include Maidstone East, where the Council is working to redevelop a key site next to the railway station, ongoing investment in leisure and entertainment at Lockmeadow, (± 1.8 m), and delivery of the museum development plan at a cost of ± 0.4 m.

In 2021, the Council delivered the Innovation Centre at Kent Medical Campus, after securing grant funding of £10.5 to match the Council's own investment. This facility will support growing businesses in the life science, healthcare and med tech sectors and ongoing investment in car parking facilities is planned for completion in 2022.

Longer term, provision has been made for a £30m investment in leisure in preparation for the expiry of the current contract with Serco for Maidstone Leisure Centre.

The Council has already made a significant investment in improving the public realm in the Town Centre, including working with partners to deliver improvements to the bus station in 2021.

Safe, Clean and Green

The Council seeks to protect and where possible enhance our environment and to make sure our parks, green spaces, streets and public areas are of a high quality.

Recent investment has included a further development of our flagship local park, Mote Park. Construction is under way for a new Visitor Centre which is hoped to be completed within spring 2022 at a cost of £2.8m. Mote Park Lake is effectively a reservoir and works were undertaken in the summer of 2020 due to the risk of the lake overtopping the dam at its western end this was at a cost of £1.7m.

The floods of winter 2013/14 highlighted the risks faced by the borough generally. Maidstone Borough Council is part of the Medway Flood Partnership, which includes the Environment Agency and Kent County Council. The Partnership plans to spend at least £19 million over the next five years in the Medway catchment area, of which Maidstone is contributing £750,000.

Medium-Term Financial Strategy

- 2.3. The Medium Term Financial Strategy (MTFS) sets out in financial terms how the Council will deliver its Strategic Plan over the next five years. The Council adopted a Strategic Plan for the period 2021 - 2045 in December 2018; this has been refreshed annually since. In in February 2021 the specific areas of focus for the five year period from 2021/22 to 2025/26 were updated to reflect the significant change in context arising from the Covid19 public health emergency. The Strategic Plan now operates alongside the Council's Recovery and Renewal strategy, which will focus on addressing the impacts of Covid-19 within the borough, and investing in opportunities which have emerged from the pandemic, such as technology to support new ways of working.
- 2.4. The overall context for the MTFS is one where the Council is increasingly dependent on locally generated resources, whether from Council Tax or a range of other income streams, including parking income, planning fees and the Council's property portfolio. COVID-19 has led to a massive increase in public expenditure and has had an impact on income streams. Even though there has been some recovery, with some areas recovering more quickly than others. The MTFS supports the Council's need to become financially self-sufficient.
- 2.5. In drawing up the capital programme, there is therefore a focus on schemes that both meet strategic priorities and are self-funding. Specifically:

Property investment will build on the Council's existing property portfolio and assumes that we will continue to expand the portfolio, where appropriate, subject to identifying viable opportunities which support regeneration and economic development, as outlined within the Economic Development Strategy and the Local Plan.

- the Housing Development and Regeneration Investment Plan provides for the Council to develop housing ourselves, thereby addressing the need for new affordable homes in the borough as well as generating long term revenue returns through developing homes for market rent.
- 2.6. Below is a table of the latest draft capital programme which is due to be discussed at Policy and Resources Committee on 22nd January 2022.

A copy of the Council's medium Term Financial Strategy can be found in the link below:

Medium Term Financial Strategy 22-23 to 25-26

Treasury Management Strategy

- 2.7. The Treasury Management Strategy sets out how the Council manages its investments and cash flows, including banking, money market and capital market transactions, and how optimum performance is assured whilst managing the risks associated with these activities.
- 2.8. The specific aspects of the Treasury Management Strategy that are relevant here are how it addresses the Council's capital expenditure plans and how borrowing needs are met. Capital expenditure is funded from the internal resources, borrowing and third party contributions such as Section 106 and Community Infrastructure Levy (CIL) payments on new developments. The Council allocates some internal resources to fund capital expenditure, including revenue funding and internal borrowing, but following the purchase of the Lockmeadow Leisure Complex, it has been necessary to borrow externally. Long term borrowing costs have been budgeted for within the MTFS, although borrowing was initially short term in nature, for liquidity purposes. The Council has recently taken out long-term loans with the PWLB, and whilst rates are currently at historically lows, the Council are looking to offset short-term borrowing with secure long term funding. This strategy provides greater certainty over longer term capital financing costs.
- 2.9. The current local authority funding regime does not set cash limits for borrowing. However, borrowing must be sustainable in terms of the Council's ability to fund interest payments and ultimately repayment of capital.
- 2.10. Further details are set out in Section 4.

Asset Management Plan

2.11. The longer term maintenance of the Council's capital assets is addressed by the Council's Asset Management Plan. The Asset Management Plan ensures that the Council's assets, as a resource, support the delivery of the Council's objectives by:-

- Providing a suitable standard of accommodation for services including those shared with other authorities
- Maintaining property assets and ensuring that they continue to represent an appropriate investment for the Council
- Providing an asset management service to the property holding company
- Meeting the needs of the local community by maintaining assets in parks and open spaces and other community assets
- Safeguarding local heritage through ownership and preservation of historic

and scheduled ancient monuments.

The current capital programme includes a provision of £4.3 million for Corporate Property Improvements and improvements to the offices of Maidstone House, based on the requirements of the Asset Management Plan.

The Asset Management Strategy is currently under review.

3. GOVERNANCE FRAMEWORK

Background

- 3.1. Capital expenditure proposals are developed in response to the Council's strategic priorities, as described in the previous section. Individual schemes are incorporated in the capital programme, which is included within the Council's Medium Term Financial Strategy.
- 3.2. The MTFS states that capital schemes will be reviewed and developed so that investment is focused on strategic priorities. The MTFS is updated on an annual basis, as part of the annual budget cycle.
- 3.3. Subsequent to preparation of the MTFS and its approval by Council each year, capital estimates form part of the annual budget that is submitted to Council for approval.

Developing capital expenditure proposals

- 3.4. The development of capital expenditure proposals follows certain core principles for the inclusion of schemes within the capital programme. Schemes may be included in the capital programme if they fall within one of the four following categories:
 - (i) Required for statutory reasons, eg to ensure that Council property meets health and safety requirements;
 - (ii) Self-funding schemes focused on Strategic Plan priority outcomes;
 - (iii) Other schemes focused on Strategic Plan priority outcomes; and
 - (iv) Other priority schemes which will attract significant external funding.

- 3.5. All schemes within the capital programme are subject to appropriate option appraisal. Any appraisal must comply with the requirements of the Prudential Code and the following locally set principles:
 - (a) Where schemes fit within a specific strategy and resources are available within the capital programme for that strategy, such as the Asset Management Plan, the schemes would also be subject to appraisal and prioritisation against the objectives of that strategy. These schemes must be individually considered and approved by the relevant service committee.
 - (b) Where schemes require the use of prudential borrowing, a business case must first be prepared setting out the viability and justification in terms of necessity or contribution to the delivery of strategic goals
- 3.6. Where schemes do not fit within the criteria above but an appropriate option appraisal has been completed, they may still be included within the programme if they fall within one of the four categories set out above.
- 3.7. If, following all considerations, there are a number of approved schemes that cannot be accommodated within the current programme, a prioritised list of schemes that can be added to the programme as future resources permit will be created and approved by Policy and Resources Committee, thus allowing officers to focus funding efforts on delivering schemes that are next in priority order.
- 3.8. The MTFS requires the Council to identify actual funding before commencement of schemes. Accordingly, while schemes may be prioritised for the programme, ultimately commencement of any individual scheme can only occur once all the necessary resources have been identified and secured.
- 3.9. The MTFS principles require that the Council will maximise the resources available to finance capital expenditure, in line with the requirements of the Prudential Code, through:
 - (a) The use of external grants and contributions, subject to maintaining a focus on the priority outcomes of its own strategies;
 - (b) Opportunities to obtain receipts from asset sales as identified in the Asset Management Plan and approved for sale by Policy and Resources Committee;
 - (c) The approval of prudential borrowing when the following criteria also apply to the schemes funded by this method:
 - i. financial viability of the schemes can be clearly evidenced;
 - ii. the outcome returns economic value commensurate to the cost incurred by borrowing to fund the schemes;
 - iii. after covering the cost of funding, a further benefit accrues to the Council that directly or indirectly supports the objectives of the strategic plan or the medium term financial strategy.

- (d) The use of residual New Homes Bonus for capital purposes (after a £1m topslice to support the revenue budget), in line with the Council's strategic plan priorities;
- (e) The implementation of a community infrastructure levy (CIL) and the management of its use, along with other developer contributions (S106), to deliver the objectives of the infrastructure delivery plan.
- 3.10. Service managers submit proposals to include projects in the Council's capital programme. Bids are collated by Corporate Finance who calculate the financing cost (which can be nil if the project is fully externally financed). Each Committee appraises the proposals with reference to corporate priorities set out in the strategic plan. Policy & Resources Committee recommends the capital programme which is then presented to Council in March each year.
- 3.11. Prior to any capital commitment being entered into, a detailed report setting out a full project appraisal and detailed financial projections is considered by the relevant service committee.
- 3.12. All capital expenditure must be financed, either from external sources (government grants and other contributions), the Council's own resources (revenue, reserves and capital receipts) or debt (borrowing, leasing and Private Finance Initiative). Further details are set out in section 4 of the Capital Strategy.

Performance Monitoring

- 3.13. The Council has a corporate project management framework that applies to most of the projects included within the capital programme. This provides for designation of a project manager and sponsor, and includes a mechanism for progress on corporate projects to be reported quarterly to a Corporate Projects Board.
- 3.14. The delivery of the capital programme and emerging schemes are also subject to oversight by the Strategic Capital Investment Board, which meets regularly throughout the year. Membership of the board includes the Chief Executive (Chair), Director of Finance and Business Improvement, Director of Regeneration and Place, Monitoring Officer, Head of Finance, Head of Regeneration and Economic Development and Head of Commissioning and Business Improvement.
- 3.15. Financial monitoring of capital projects is addressed by the Council's Financial Procedure Rules. Individual Member Service Committees receive quarterly reports on capital expenditure for the services for which they are responsible.

Capitalisation

3.16. Accounting principles govern what counts as capital expenditure. Broadly, it must yield benefits to the Council and the services it provides, for a

period of more than one year. This excludes expenditure on routine repairs and maintenance of non-current assets which are charged directly to service revenue accounts.

3.17. The Council has adopted a minimum threshold of \pounds 10,000 for capitalisation.

Asset Disposals

- 3.18. The Council's policy for asset disposals is set out in a policy adopted by Policy and Resources Committee at its meeting on 25th July 2017.
- 3.19. The policy distinguishes between the following categories.
 - Operational Property held and used by the Council for the direct delivery of services for which it has either a statutory or discretionary responsibility. Assets may be disposed of if they have reached the end of their economic or useful life.
 - Investment Property held by the Council for revenue generation purposes, which should be assessed by its potential for improved rates of return by either better asset management, or disposal and re-investment of the receipt.
 - Community assets such as open space. The Council will not usually dispose of areas of parks or other areas which are classed as public open space.
- 3.20. Certain schemes within the capital programme are partially funded through sale of some of the completed asset(s) to partner organisations. In this case, the capital scheme value is shown net of these receipts in the capital programme, as the receipt is ringfenced for this purpose.

4. FINANCING THE CAPITAL PROGRAMME

4.1. Typically, local authorities fund capital expenditure by borrowing from the Public Works Loan Board, which offers rates that are usually more competitive than those available in the commercial sector. Maidstone Borough Council has so far not borrowed to fund its capital programme, instead relying primarily on New Homes Bonus to fund the capital programme. Borrowing is however likely to be required in future.

Financing Requirement

All capital expenditure must be financed, either from external sources (government grants, including New Homes Bonus, and other contributions), the Council's own resources (revenue, reserves and capital receipts) or debt (borrowing, leasing and other long-term liabilities). The planned financing of the expenditure set out in Table 1 is as follows:

Table 1: Capital Programme 2022/23 to 2026/27

			Fiv	e Year Pla	n		Tatal 22/22
FIVE YEAR CAPITAL PROGRAMME 2022/23 - 2026/27	2021/22	2022/23	2023/24	2024/25	2025/26	2026/27	Total 22/23 to 26/27
	£000	£000	£000	£000	£000	£000	£000
Housing - Disabled Facilities Grants Funding	1,017	1,500	800	800	800	800	4,700
Temporary Accommodation	3,008	1,560					1,560
Brunswick Street	233						
Union Street	217						
Springfield Mill - Phase 1 & 2	2,045	200					200
Private Rented Sector Housing Programme	1,125	2,316	4,632	11,579	11,579	16,211	46,317
Affordable Housing Programme	750	6,694	17,040	32,225	21,163	32,521	109,642
Acquisitions Officer - Social Housing Delivery P/ship	160	160	160	160	160	160	800
Granada House Refurbishment Works	20	980	1,000				1,980
Street Scene Investment	50	50	50	50	50	50	250
Flood Action Plan	244	200	200	200	150		750
Electric Operational Vehicles	84						
Vehicle Telematics & Camera Systems	35						
Rent & Housing Management IT System	19						
Installation of Public Water Fountains	15						
Crematorium & Cemetery Development Plan	378						
Continued Improvements to Play Areas	200						
Parks Improvements	149	50	50	50	50	50	250
Gypsy & Traveller Sites Refurbishment	50	1,900					1,900
Waste Crime Team - Additional Resources		25					25
Sub-total Communities, Housing & Environment	9,798	15,635	23,932	45,064	33,952	49,792	168,374
Mote Park Visitor Centre	1,233	1,543	20,002	10,001	00,002	.5,752	1,543
Mote Park Lake - Dam Works	672	1,010					270 10
Mall Bus Station Redevelopment	1,006						
Museum Development Plan	,	389					389
Leisure Provision		100	100	500	14,300	15,000	30,000
Cobtree Golf Course New Clubhouse		4	111	333	,	,	449
Tennis Courts Upgrade		20					20
Riverside Walk Works		250	250				500
Section 106 funded works - Open Spaces		400	400	400	400	400	2,000
Sub-total Economic Regeneration & Leisure	2,910	2,706	861	1,233	14,700	15,400	34,901

			Fiv	e Year Pla	n		T , 100/00
FIVE YEAR CAPITAL PROGRAMME 2022/23 - 2026/27	2021/22	2022/23	2023/24	2024/25	2025/26	2026/27	Total 22/23 to 26/27
	£000	£000	£000	£000	£000	£000	£000
Corporate Property Acquisitions	11,809	2,500	2,500	2,500	2,500	2,500	12,500
Kent Medical Campus - Innovation Centre	3,000	250					250
Lockmeadow Ongoing Investment	932	500	1,300				1,800
Garden Community	1,613	200	200	200	200	200	1,000
Infrastructure Delivery		1,000	1,000	1,000	1,000	1,000	5,000
Asset Management / Corporate Property	1,653	175	175	175	175	175	875
Other Property Works		980					980
Biodiversity & Climate Change	100	1,400		500	500	500	2,900
Feasibility Studies	162	50	50	50	50	50	250
Digital Projects	25	25	25	25	25	25	125
Software / PC Replacement	342	200	200	200	200		800
Maidstone House Works		1,000					1,000
Automation Projects		200					200
New Ways of Working - Make the Office Fit for Purpose		40					40
Archbishop's Palace		400	400				800
Fleet Vehicle Replacement Programme	748	149	456	457	270	96	1,428
Sub-total Policy & Resources	20,384	9,069	6,306	5,107	4,920	4,546	29,948
Bridges Gyratory Scheme	86	120					120
Sub-total Strategic Planning & Infrastructure	86	120					120
TOTAL	33,179	27,530	31,099	51,404	53,572	69,738	233,343

Table 2: Capital Financing

	21/22	22/23	23/24	24/25	25/26	26/27	Total
	£000	£000	£000	£000	£000	£000	£000
External sources	3,713	1,950	1,250	1,250	1,250	1,250	10,663
Own resources - incl Internal borrowing	13,884	5,026	3,514	4,568	5,699	6,582	39,275
External Borrowing	15,582	20,554	26,335	45,586	46,623	61,906	216,585
TOTAL	33,179	27,530	31,099	51,404	53,572	69,738	266,522

4.2. Debt is only a temporary source of finance, since loans and leases must be repaid, and this is therefore replaced over time by other financing, usually from revenue, which is known as minimum revenue provision (MRP). Alternatively, proceeds from selling capital assets (known as capital receipts) may be used to replace debt finance. Planned MRP is set out below; no assumptions have been made here about capital receipts.

TOTAL	889	1,474	2,338	3,115	4,276	5,159	17,253
Capital receipts	0	0	0	0	0	0	0
MRP	889	1,474	2,338	3,115	4,276	5,159	17,253
	£000	£000	£000	£000	£000	£000	£000
	21/22	22/23	23/24	24/25	25/26	26/27	Total

- 4.3. The Council's full minimum revenue provision statement is included within the Treasury Management Strategy.
- 4.4. The Council's cumulative outstanding amount of debt finance is measured by the capital financing requirement (CFR). This increases with new debtfinanced capital expenditure and reduces with MRP and capital receipts used to replace debt. The CFR is expected to increase by £190.6m over the next 5 years. Based on the above figures for expenditure and financing, the Council's estimated CFR is as follows:

Table 4: Prudential Indicator: Estimates of Capital Financing

TOTAL CFR	75,093		123,121			
MRP	-889	-1,474	-2,338	-3,115	-4,276	-5,159
Own resources	-2,995	-3,216	-373	-373	-373	-373
External funding	-3,713	-1,950	-1,250	-1,250	-1,250	-1,250
Capital Expenditure	33,179	27,530	31,099	51,404	53,572	69,738
Brought forward	49,511	75,093	95,983	123,121	169,786	217,459
	£000	£000	£000	£000	£000	£000
	21/22	22/23	23/24	24/25	25/26	26/27

Borrowing Strategy

- 4.5. The Council's main objectives when borrowing are to achieve a low but certain cost of finance while retaining flexibility should plans change in future. These objectives are often conflicting, so the Council will seek to strike a balance between cheap short-term loans (currently available at around 0.5%) and long-term fixed rate loans where the future cost is known but higher (currently 1.4 to 1.75%).
- 4.6. Projected levels of the Council's total outstanding debt (which comprises borrowing and other long-term liabilities) are shown below, compared with the capital financing requirement.

Table 5: Prudential Indicator: Gross Debt and the Capital FinancingRequirement

	31.03.22	31.03.23	31.03.24	31.03.25	31.03.26	31.03.27
	forecast	budget	budget	budget	budget	budget
	£000	£000	£000	£000	£000	£000
Debt (excl.PFI & leases)	26,582	47,136	73,471	119,056	165,679	227,585
Capital Financing Requirement	75,093	95,983	123,121	169,786	217,459	280,414

- 4.7. Statutory guidance is that debt should remain below the capital financing requirement, except in the short-term. As can be seen from table 5, the Council expects to comply with this in the medium term.
- 4.8. Liability benchmark: To compare the Council's actual borrowing against an alternative strategy, a liability benchmark has been calculated showing the lowest risk level of borrowing. This assumes that cash and investment balances will be fully utilised to fund the capital programme. Actual debt in reality is likely to be lower due to slippage within the capital programme.

Table 6: Borrowing and the Liability Benchmark

	31.03.22	31.03.23	31.03.24	31.03.25	31.03.26	31.03.27
	forecast	budget	budget	budget	budget	budget
	£000	£000	£000	£000	£000	£000
Outstanding borrowing	26,582	47,136	73,471	119,056	165,679	227,585
Liability benchmark	12,345	37,136	67,471	113,056	159,679	221,585

4.9. The Council is legally obliged to set an affordable borrowing limit (also termed the authorised limit for external debt) each year. In line with statutory guidance, a lower "operational boundary" is also set as a warning level should debt approach the limit.

Table 7: Prudential Indicators: Authorised limit and operationalboundary

Authorised Limit

	31.03.22	31.03.23	31.03.24	31.03.25	31.03.26	31.03.27
	forecast	budget	budget	budget	budget	budget
	£m	£m	£m	£m	£m	£m
Borrowing	40.582	67.136	93.471	139.056	185.679	247.585
Other Long Term Liabilities	2.010	1.473	0.905	0.309	0.000	0.000
Total	42.592	68.609	94.376	139.37	185.68	247.58

Operational Boundary

	31.03.22	31.03.23	31.03.24	31.03.25	31.03.26	31.03.27
	forecast	budget	budget	budget	budget	budget
	£m	£m	£m	£m	£m	£m
Borrowing	30.582	57.136	83.471	129.056	175.679	237.585
Other Long Term Liabilities	2.010	1.473	0.905	0.309	0.000	0.000
Total	32.592	58.609	84.376	129.37	175.68	237.58

- 4.10. Treasury investments arise from receiving cash before it is paid out again. Investments made for service reasons or for pure financial gain are not generally considered to be part of treasury management.
- 4.11. The Council's policy on treasury investments is to prioritise security and liquidity over yield, that is to focus on minimising risk rather than maximising returns. Cash that is likely to be spent in the short term is invested securely, for example with the government, other local authorities or selected high-quality banks, to minimise the risk of loss. Money that will be held for longer terms is invested more widely, including in bonds, shares and property, to balance the risk of loss against the risk of receiving returns below inflation. Both short-term and longer term investments may be held in pooled funds, where an external fund manager makes decisions on which particular investments to buy and the Council may request its money back at short notice.

Total	14,237	10,000	6,000	6,000	6,000	6,000
Longer-term investments	0	2,000	2,000	2,000	2,000	2,000
Short-term investments	14,237	8,000	4,000	4,000	4,000	4,000
	forecast £000	budget £000	budget £000	budget £000	budget £000	budget £000
	31.03.22	31 03 23	31 03 24	31 03 25	31 03 26	31 03 27

Table 8: Treasury Management Investments

4.12. Decisions on treasury management investment and borrowing are made daily and are therefore delegated to the Director of Finance and Business Improvement and staff, who must act in line with the treasury management strategy approved by council. Quarterly reports on treasury management activity are included within the budget monitoring reports which are presented to the council Policy & Resources Committee with the half yearly and annual reviews which are scrutinised by Audit, Governance and Standards Committee then recommending to Full council. The Audit, Governance and Standards Committee is responsible for scrutinising treasury management decisions.

Revenue Budget Implications

4.13. Although capital expenditure is not charged directly to the revenue budget, interest payable on loans and MRP are charged to revenue, offset by any investment income receivable. The net annual charge is known as financing costs; this is compared to the net revenue stream i.e. the amount funded from Council Tax, business rates and general government grants. Full budget provision is made for capital financing costs within the Council's revenue budgets. This is based on estimates derived from the capital programme, and projected 50 year borrowing costs.

Table 9: Prudential Indicator: Proportion of financing costs to netrevenue stream

	2021/22	2022/23	2023/24	2024/25	2025/26	2026/27
	forecast	budget	budget	budget	budget	budget
Financing costs (£m)	0.072	0.448	0.929	1.957	3.123	4.670
Proportion of net revenue stream (%)	0.365	1.982	4.287	8.390	12.867	18.506

4.14. Due to the very long-term nature of capital expenditure and financing, the revenue budget implications of expenditure incurred in the next few years will extend beyond 5 years into the future. The Director of Finance and Business Improvement is satisfied that the proposed capital programme is prudent, affordable and sustainable.

5. OTHER LONG TERM LIABILITIES

- 5.1. This section deals with other long term liabilities to which the Council has committed itself in order to secure capital investment. The Council has no Private Finance Initiative Schemes, but the following scheme is a similar contract as it is defined as a service concession arrangement.
- 5.2. The Council entered into an agreement during 2009/10 with Serco, the managing contractor of Maidstone Leisure Centre, to undertake a major refurbishment of the centre. Under the terms of the agreement Serco have initially funded the cost of the works through a loan, and the Council are then repaying this loan over a 15 year term, by equal monthly instalments. The principal element of this loan is reflected on the Council's Balance Sheet, and will be written down annually by the amount of principal repaid. Interest paid on the loan is charged to revenue.

Investments for Service Purposes

5.3. The Council can make investments to assist local public services, including making loans to local service providers, local small businesses to promote economic growth, Charities and the Council's subsidiaries that

provide services. In light of the public service objective, the Council is willing to take more risk than with treasury investments, however it still plans for such investments to provide value for money to the tax payer.

5.4. Decisions on service investments are made by the relevant service manager in consultation with the Director of Finance and Business Improvement and relevant committee (where appropriate) and must meet the criteria and limits laid down in the investment strategy. Most loans are capital expenditure and purchases will therefore also be approved as part of the capital programme.

6. KNOWLEDGE AND SKILLS

- 6.1. The Council employs professionally qualified and experienced staff in senior positions with responsibility for making capital expenditure, borrowing and investment decisions. The Director of Finance and Business improvement is a qualified accountant with over 15 years' experience in local government, the Corporate Property Manager and the team are experienced in Property Management and the Council pays for junior staff to study towards relevant professional qualifications including CIPFA, ACT (treasury), and ACCA.
- 6.2. The Council also employs Link Asset Services for Treasury Management advice, who support with the provision of training to members.
- 6.3. Decisions on service investments are made by the relevant service manager in consultation with the Director of Finance and Business Improvement and relevant committee (where appropriate) and must meet the criteria and limits laid down in the investment strategy. Most loans are capital expenditure and purchases will therefore also be approved as part of the capital programme.

7. RISK MANAGEMENT

7.1. The capital programme forms an increasingly important part of the Council's strategy for delivering its overall priorities. Accordingly, it is of fundamental importance that the associated risks are managed actively. The Council has a comprehensive risk management framework, through which risk in relation to capital investment is managed at all levels.

Corporate

7.2. Corporate risks are identified and reported on a quarterly basis to the Corporate Leadership Team and Policy and Resources Committee. Risks are owned by named Directors and controls developed to mitigate risk. Risks at this level may be generic, relating to a number of capital projects, although it is possible that a single capital project could pose a corporate risk.

Financial

7.3. A Budget risk register seeks to capture all known budget risks and to present them in a readily comprehensible way. The budget risk register is

updated regularly and is reviewed by the Audit, Governance and Standards Committee at each meeting.

- 7.4. Typically, risks in this area would relate to funding of the capital programme and over/underspending on individual capital projects.
- 7.5. For all risks shown on the Budget Risk Register, appropriate controls have been identified and their effectiveness is monitored on a regular basis.

Service

7.6. Individual service areas maintain risk registers, with identified risk owners and details of controls to mitigate risk.

Project

7.7. The Council's project management framework requires managers to maintain risk registers at a project level.

MAIDSTONE BOROUGH COUNCIL

COUNCIL TAX 2022/2023

Schedule of Council Tax Base and Additional Basic Amounts of

Council Tax in parts of the area with Parish Precepts

	TAX	PRECEPT	BAND 'D'
PARISH	BASE		TAX
		£	£
Barming	794.9	32,157	40.45
Bearsted	3,637.5	132,259	36.36
Boughton Malherbe	251.6	7,005	27.84
Boughton Monchelsea	1,926.7	109,822	57.00
Boxley	3,984.3	194,553	48.83
Bredhurst	201.3	22,658	112.56
Broomfield & Kingswood	715.9	55,452	77.46
Chart Sutton	416.4	22,500	54.04
Collier Street	404.4	19,808	48.99
Coxheath	1,944.1	100,175	51.53
Detling	404.8	38,358	94.76
Downswood	842.6	35,020	41.56
East Sutton	137.1	6,434	46.93
Farleigh East	667.8	75,000	112.31
Farleigh West	247.0	26,232	106.21
Harrietsham	1,384.7	132,197	95.47
Headcorn	1,917.9	264,432	137.88
Hollingbourne	493.9	29,201	59.12
Hunton	319.3	26,338	82.48
Langley	568.7	22,451	39.48
Leeds	354.9	36,448	102.71
Lenham	1,533.9	178,827	116.58
Linton	271.3	15,971	58.87
Loose	1,138.4	106,866	93.87
Marden	2,166.3	168,004	77.55
Nettlestead	316.5	20,741	65.54
Otham	557.5	21,810	39.12
Staplehurst	2,859.3	214,500	75.02
Stockbury	327.0	16,015	48.98
Sutton Valence	750.9	70,759	94.23
Teston	314.1	27,825	88.58
Thurnham	634.2	22,284	35.14
Tovil	1,434.9	88,360	61.58
Ulcombe	407.4	24,913	61.16
Yalding	1,091.3	76,000	69.64
		2,441,373	

APPENDIX C

MAIDSTONE BOROUGH COUNCIL

COUNCIL TAX 2022/2023

Schedule of Council Tax Levels for all Bands

and all Parts of the Area including District Spending and all Precepts.

PARISH	Band A	Band B	Band C	Band D	Band E	Band F	Band G	Band H
	£	£	£	£	£	£	£	£
Barming	1,392.33	1,624.38	1,856.44	2,088.49	2,552.60	3,016.71	3,480.82	4,176.98
Bearsted	1,389.60	1,621.20	1,852.80	2,084.40	2,547.60	3,010.80	3,474.00	4,168.80
Boughton Malherbe	1,383.92	1,614.57	1,845.23	2,075.88	2,537.19	2,998.49	3,459.80	4,151.76
Boughton Monchelsea	1,403.36	1,637.25	1,871.15	2,105.04	2,572.83	3,040.61	3,508.40	4,210.08
Boxley	1,397.91	1,630.90	1,863.88	2,096.87	2,562.84	3,028.81	3,494.78	4,193.74
Bredhurst	1,440.40	1,680.47	1,920.53	2,160.60	2,640.73	3,120.87	3,601.00	4,321.20
Broomfield & Kingswood	1,417.00	1,653.17	1,889.33	2,125.50	2,597.83	3,070.17	3,542.50	4,251.00
Chart Sutton	1,401.39	1,634.95	1,868.52	2,102.08	2,569.21	3,036.34	3,503.47	4,204.16
Collier Street	1,398.02	1,631.02	1,864.03	2,097.03	2,563.04	3,029.04	3,495.05	4,194.06
Coxheath	1,399.71	1,633.00	1,866.28	2,099.57	2,566.14	3,032.71	3,499.28	4,199.14
Detling	1,428.53	1,666.62	1,904.71	2,142.80	2,618.98	3,095.16	3,571.33	4,285.60
Downswood	1,393.07	1,625.24	1,857.42	2,089.60	2,553.96	3,018.31	3,482.67	4,179.20
East Sutton	1,396.65	1,629.42	1,862.20	2,094.97	2,560.52	3,026.07	3,491.62	4,189.94
Farleigh East	1,440.23	1,680.27	1,920.31	2,160.35	2,640.43	3,120.51	3,600.58	4,320.70
Farleigh West	1,436.17	1,675.53	1,914.89	2,154.25	2,632.97	3,111.69	3,590.42	4,308.50
Harrietsham	1,429.01	1,667.17	1,905.34	2,143.51	2,619.85	3,096.18	3,572.52	4,287.02
Headcorn	1,457.28	1,700.16	1,943.04	2,185.92	2,671.68	3,157.44	3,643.20	4,371.84
Hollingbourne	1,404.77	1,638.90	1,873.03	2,107.16	2,575.42	3,043.68	3,511.93	4,214.32
Hunton	1,420.35	1,657.07	1,893.80	2,130.52	2,603.97	3,077.42	3,550.87	4,261.04
Langley	1,391.68	1,623.63	1,855.57	2,087.52	2,551.41	3,015.31	3,479.20	4,175.04
Leeds	1,433.83	1,672.81	1,911.78	2,150.75	2,628.69	3,106.64	3,584.58	4,301.50
Lenham	1,443.08	1,683.59	1,924.11	2,164.62	2,645.65	3,126.67	3,607.70	4,329.24
Linton	1,404.61	1,638.71	1,872.81	2,106.91	2,575.11	3,043.31	3,511.52	4,213.82
Loose	1,427.94	1,665.93	1,903.92	2,141.91	2,617.89	3,093.87	3,569.85	4,283.82
Marden	1,417.06	1,653.24	1,889.41	2,125.59	2,597.94	3,070.30	3,542.65	4,251.18
Nettlestead	1,409.05	1,643.90	1,878.74	2,113.58	2,583.26	3,052.95	3,522.63	4,227.16
Otham	1,391.44	1,623.35	1,855.25	2,087.16	2,550.97	3,014.79	3,478.60	4,174.32
Staplehurst	1,415.37	1,651.27	1,887.16	2,123.06	2,594.85	3,066.64	3,538.43	4,246.12
Stockbury	1,398.01	1,631.02	1,864.02	2,097.02	2,563.02	3,029.03	3,495.03	4,194.04
Sutton Valence	1,428.18	1,666.21	1,904.24	2,142.27	2,618.33	3,094.39	3,570.45	4,284.54
Teston	1,424.41	1,661.82	1,899.22	2,136.62	2,611.42	3,086.23	3,561.03	4,273.24
Thurnham	1,388.79	1,620.25	1,851.72	2,083.18	2,546.11	3,009.04	3,471.97	4,166.36
Tovil	1,406.41	1,640.82	1,875.22	2,109.62	2,578.42	3,047.23	3,516.03	4,219.24
Ulcombe	1,406.13	1,640.49	1,874.84	2,109.20	2,577.91	3,046.62	3,515.33	4,218.40
Yalding	1,411.79	1,647.08	1,882.38	2,117.68	2,588.28	3,058.87	3,529.47	4,235.36
Basic Level of Tax	1,365.36	1,592.92	1,820.48	2,048.04	2,503.16	2,958.28	3,413.40	4,096.08